

Foundation \rightarrow Intermediate \rightarrow Final CA 7

CA INTER Costing

Head Office

Shraddha, 4th Floor, Old Nagardas Road, Near Chinai College, Andheri (E), Mumbai - 400 069.





jkshahclasses.com

PREFACE

Dear Students,

Welcome to the world of knowledge -- J.K. Shah Classes !

I have the pleasure of presenting this study material to you. It contains good number of good problems, selected so carefully from wide-ranging sources. It covers the problems which will bring in to focus all important concepts that you need to study in order to fortify yourself for your examination. The subject will be taught by eminent professors who are highly experienced and well-versed with the job.

The coaching is very exhaustive and wholly concept based. The conceptual explanations are entirely supported by good problems that cover the past and the problems which peep into the future. Also, the coaching is very systematic, well - planned and absolutely time bound. For a change, say good - bye to mechanical learning. I am sure you will feel that the study is a pleasurable job and not a painful exercise.

Each topic of this study material is divided into four parts :

- (A) Theory Section : This section covers theory related to the topic.
- (B) Classwork Section : This section covers good number of quality problems which will be solved in the classroom.
- (C) Theory for Exam : This section covers important theory questions relevant for your IPCC exam.
- (D) Homework Section : This section covers good number of problems. Students are strongly advised to solve these problems.

I wish you a very happy study time. BEST OF LUCK !

Prof. J.K. Shah. Chartered Accountant

INDEX

1	COST SHEET	1-33 Q
2	ABSORPTION COSTING & OVERHEADS	34-55 Q
3	ACTIVITY BASED COSTING	56-61 Q
4	JOB COSTING	62-66 Q
5	PROCESS & OPERATION COSTING	67-101 Q
6	JOINT PRODUCTS & BY PRODUCTS	102-117 Q
7	COST ACCOUNTING SYSTEM	118- 154 Q
8	BUDGETARY CONTROL	155 - 168 Q
9	UNIT AND BATCH COSTING	169 - 172 Q
10	STANDARD COSTING	173 - 199 Q
11	MARGINAL COSTING	200 - 216 Q
12	APPLICATIONS	217 - 229 Q
13	ADDITIONAL QUESTIONS FOR PRACTICE / PAST EXAMINATION QUESTIONS	230 - 257 Q

14	MULTIPLE CHOICE QUESTIONS	Q
	01 COST SHEET	258 - 262
	02 ABSORPTION COSTING & OVERHEADS	263 - 269
	03 ACTIVITY BASED COSTING	270 - 274
	04 COST ACCOUNTING SYSTEMS (INTEGRATED	275-282
	& NON – INTEGRATED ACCOUNTS)	
	05 PROCESS & OPERATION COSTING	283 - 289
	06 JOINT PRODUCTS & BY PRODUCTS	290 - 297
	07 SERVICE OR OPERATING COSTING	298 - 303
	08 MATERIAL COST CONTROL, STOCK	304 - 310
	VALUATION AND STOCK CONTROL	
	09 EMPLOYEE COST AND DIRECT EXPENSES	311 - 316
	10 UNIT & BATCH COSTING	317 - 319
	11 JOB COSTING	320 - 323
	12 BUDGET	324 - 330
	13 STANDARD COSTING	331 - 336
	14 MARGINAL COSTING	337 - 344
15	ANSWER KEY	345 - 358 Q



	_		
COST SHEET	+	-	
		R	
O			
THEORY SECTION			
(New & Applicable Format) Cost Sheet of			
for the year ending			
Particulars	Total Co	ost (₹)	
Raw Materials Consumed			
Opening Stock of Raw Materials	XX		
+ Purchase of Raw Materials	XX		
- Scrap of Raw Materials	(xx)		
+ Carriage Inwards (Any expenses on purchase)	XX		
Less : Closing Stock of Raw Materials	(xx)		
Less : Purchase Return	(xx)	xx	
Direct employee (labour) cost		xx	
Direct expenses		xx	
Prime Cost		xx	
Works/ Factory Overheads		xx	
Gross Works Cost		×	
Add: Opening Work in Process		xx	
Less: Closing Work in Process		(xx)	
Works/ Factory Cost		xx	
Quality Control Cost		xx	
Research and Development Cost		xx	
Administrative Overheads (relating to production activity)		xx	
Less: Credit for Recoveries / Scrap / By- Products / miscellaneous		(xx)	
income			
Add: Packing cost (primary)		xx	
Cost of Production		xx	
Add: Opening stock of finished goods		xx	
Less: Closing stock of finished goods		(xx)	



Cost of Goods Sold	xx	
Add: Administrative Overheads (General)	xx	
Add: Marketing Overheads		
-Selling Overheads	xx	
-Distribution Overheads	xx	
Cost of Sales	xx	
Profit	xx	
Sales	xx	

(Old Format) Cost Sheet of for the year ending	••••		
Particulars	Total Cos	t (₹)	
Raw Materials Consumed			
Opening Stock of Raw Materials	Xx		
+ Purchase of Raw Materials	Xx		
- Scrap of Raw Materials	(xx)		
+ Carriage Inwards (Any expenses on purchase)	xx		
Less : Closing Stock of Raw Materials	(xx)		
Less : Purchase Return	(xx)	××	
Add : Direct Labour / Direct Wages / Manufacturing Wages /		××	
Productive Wages / Factory Wages			
Add : Direct Expenses		××	
Prime Cost		sx	
Add : Factory / Manufacturing / Works / Production Overheads	xx		
	xx		
	xx		
	xx		
Less : Sale of Scrap	xx	××	
		××	
Add : Opening Stock of WIP		Xx	
Less : Closing Stock of WIP		××	
Factory / Works / Production / Manufacturing Cost		××	
Add : Office & Administrative Overheads (related to production)			
	xx		
	xx		
	xx	xx	

J.K. SHAH CLASSES a Veranda Enterprise

INTER CA. – COSTING

Cost of Production		xx	
+ Opening Stock of Finished Goods		xx	
- Closing Stock of Finished Goods		(xx)	
Cost of Goods sold		xx	
Add : Office & Administrative Overheads (General)	xx		
Add : Selling & Distribution Overheads	xx		
	xx		
	xx		
	xx	xx	
Cost of Sales / Total Cost		xx	
Add : Profit		xx	
Sales		xx	

Notes:

- Variable Cost: It is directly related to production. It is also known as product cost. For e.g. Direct Material, Direct Labour, Direct Expenses.
 Variable cost per unit normally remains same. Total variable cost keeps on changing.
 - If production is increased then total variable cost will increase & if production is decreased then total variable cost will decreased.
- Fixed Cost: It is related to period & not related to product. It is also known as period cost. For e.g. Salary, Rent etc.
 - Total amount of Fixed Cost remains same. Fixed cost per unit keeps on changing.If production is increased then Fixed cost per unit will decrease & if production is
 - decreased then Fixed cost per unit will increased.
- Semi Variable Cost: It is also known as Semi Fixed Cost. It is neither variable nor Fixed.
 It remains same upto certain level of Activity and then it will change.
 Sometimes semi variable can be divided into two parts i.e. Variable & Fixed.
 - For e.g. Telephone Expenses.
- 4. Stock Valuation: In Cost Accounting stock is to be valued at Cost Price.
 - Cost Price means what?
 - (A) Closing stock of Raw Material → It is to be valued at purchase price of Raw Material, purchase price of Raw Material also includes expenses related to purchase.
 - (B) WIP → Valuation of WIP includes Direct Material + Direct Labour + Direct
 Expenses + Factory Overheads.



	(C) Finished Goods \rightarrow It is to be valued at cost of production. (Direct Material + Direct
	Labour + Direct Expenses + Factory Overheads + Administrative Overheads.
5.	Financial expenses & Financial incomes are to be ignored in cost accounting.
	E.g. of Financial Expenses: Bad debts, Cash discount allowed, Loss on sale of Assets,
	Interest, Provision for Income - tax etc.
	E.g. of Financial incomes: Bad debts recovered, Interest received, Dividend received,
	Rent received, Profit on Sale of Assets etc.
6.	Disputed Expenses: E.g. Bad debts, Cash discount allowed, Interest, etc. {These
	Expenses can be considered as Financial expenses or It can be recorded in Cost
	Accounting}.
7.	Notional Expenses are to be recorded in Cost Accounting only.
	For e.g. Rent of Premises owned by the company i.e. notional rent.
	8
	ise
	Enterior Enterior
	da
	310
	(4)



CLASSWORK SECTION

Question 1

The following extracts of costing information relate to commodity A for the year ended

31.3.2019.		
Purchase of Raw Material	₹ 48,000	
Direct Wages	₹ 40,000	
Stock on 1-4-2018		
of Raw Material	₹ 8,000	
of Finished Goods 1,600 quintals	₹ 6,400	
Stock on 31-3-2019		
of Raw Material	₹ 6,800	
of Finished Goods 3,200 quintals		
Work on cost (factory overhead)	₹ 16,800	
Work-in-Progress:		
1st April 2018	₹ 1,920	
31st March 2019	₹ 6,400	
Office and Administrative Overheads (Related to Production)	₹ 3,200	
Sales (Finished Product)	₹ 1,20,000	
Ente		

Advertising, discount allowed and selling cost is Re. 0.40 per quintal. During the year 25,600 quintals of commodity were produced. Prepare Cost sheet.

Question 2

XYZ a manufacturing firm, has revealed following information for 10 September, 2019:

_	x12 d manalactaring min, has revealed following mormation for 10 September, 2013.				
		1 st September	30 th September		
		(₹)	(₹)		
	Raw Materials	2,42,000	2,92,000		
	Works-in-progress	2,00,000	5,00,000		
	The firm incurred following expenses	s for a targeted pr	oduction of 1,00,000 units during		
	the month :				
			₹		
	Consumable Stores and spares of fac	ctory	3,50,000		
	Research and development cost for p	process improveme	ents 2,50,000		
	Quality control cost		2,00,000		
	Packing cost (secondary) per unit of a	goods sold	2		
		J • • • • • • • • •			
	Lease rent of production asset		2,00,000		



Administrative Expenses (General)	2,24,000
Selling and distribution Expenses	4,13,000
Finished goods (opening)	NiL
Finished goods (closing)	5000 units
Defective output which is 4% of targeted production,	realizes 61per unit.
Closing stock is valued at cost of production (excludin	g administrative expenses)
Cost of goods sold, excluding administrative expenses	amounts to ₹78,26,000.
Direct employees cost is ½ of the cost of material con	sumed.
Selling price of the output is 110 per unit.	
You are required to :	
(i) Calculate the Value of material purchased	
(ii) Prepare cost sheet showing the profit earned by	the firm.

Question 3

Following is the Cost Sheet of Electronics Ltd. for the year 2019.

Cost Sheet for the year 2019						
	Particulars	Produced	<u>10,000</u> CTV Tubes	Total	Cost	
		Sold	<u>10,000</u> CTV Tubes	Amount	Amount	
	Direct Material	s	da		90,000	
	Direct Wages	6	1 d (a.		60,000	
	Prime Cost		a v		1,50,000	
	Add: Factory Ov	verheads				
	Power and Con	sumable Stores		12,000		
	Factory Indirect	t Wages		15,000		
	Lighting of Fact	tory		5,500		
	Sundry Factory	Overheads		3,000		
	Plant Repairs o	and Maintenance	e and Depreciation	11,500	47,000	
	Factory/Works	Cost/			1,97,000	
	Add: Administra	tion Overheads [Related to Production]			
	[-] Sale of Scra	ıp			[2,000]	
	Cost of Product	tion/Cost of Goo	ds Sold		1,95,000	
	Add Administrat	ion Overheads (G	ieneral]			
	Clerical Salarie	es and Managem	ient Expenses		33,500	
	Add: Marketing	<u>Overheads</u>				
	Selling and Dis	tribution Overhe	eads		5,500	



Cost of Sales	2,34,000	
Profit	82,000	
Sales	3,16,000	

As from 1st January, 2020 the selling price is reduced to ₹ 31 per unit. It is estimated that production could be increased in 2020 by 50% due to spare capacity. Rates for materials and direct wages will increase by 10%.

You are required to prepare Estimated Cost Sheet for 2020 assuming that 15,000 units will be produced & sold during the year and factory overheads will be recovered at 75% of direct wages and administrative overheads (General) and selling expenses will be recovered at 20% of works cost.

Question 4

X and Y shoes Polish Company Ltd. manufactures black and brown polish in one standard size of tin retailing at ₹ 1.08 & ₹ 1.20 respectively.

Following data are supplied to you.

	え	
Direct Materials : Polish	7,38,000	
Tins	2,88,000	
Direct wages	2,44,800	
Production overheads	3,67,200	
Administrative and Selling Overheads	1,22,400	

Sales for the year were black 14,40,000 tins and brown 6,00,000 tins. The opening and closing stock were:

L		Black	Brown	
	Opening Stock	48,000	1,60,000	
	Closing Stock	1,08,000	60,000	

The opening stock of black and brown polish was valued at its production cost of paise 80.4 per tin and paise 86.4 per tin respectively. The cost of raw materials for Brown Polish is 10% higher than that for black but there is no difference in the cost of tins. Direct wages for brown are 8% higher than those for black polish and production overheads are considered to vary with direct wages. Administrative and Selling overheads is absorbed at a uniform rate per tin of polish sold.

Prepare a statement to show the cost and profit per tin of each polish.



Question 5

X	K Ltd. has the following expenditures for the year ended 31st	t March, 20X	(8:	
		Amount	Amount	
-		(₹)	(₹)	
1	Raw materials purchased		10,00,00,000	
1	Freight inward		11,20,600	
١	Wages paid to factory workers		29,20,000	
(Contribution made towards employees' PF & ESIS		3,60,000	
1	Production bonus paid to factory workers		2,90,000	
I	Royalty paid for production		1,72,600	
,	Amount paid for power & fuel		4,62,000	
1	Amount paid for purchase of moulds and patterns (life is		8,96,000	
(equivalent to two years production)	B		
	Job charges paid to job workers		8,12,000	
!	Stores and spares consumed		1,12,000	
1	Depreciation on:	9		
	- Factory building	SC 84,000		
	- Office building	56,000		
	- Plant & Machinery	1,26,000		
	- Delivery vehicles	86,000	3,52,000	
:	Salary paid to supervisors		1,26,000	
1	Repairs & Maintenance paid for:			
	- Plant & Machinery	48,000		
	- Sales office building	18,000		
	- Vehicles used by directors	19,600	85,600	
1	Insurance premium paid for:			
	- Plant & Machinery	31,200		
	- Factory building	18,100		
	- Stock of raw materials & WIP	36,000	85,300	
1	Expenses paid for quality control check activities		19,600	
!	Salary paid to quality control staffs		96,200	
1	Research & development cost paid improvement in		18,200	
1	production process			
1	Expenses paid for pollution control and engineering &		26,600	
1	maintenance			

J.K. SHAH CLASSES a Veranda Enterprise

INTER CA. – COSTING

Expenses paid for administration of factory work		1,18,600	
Salary paid to functional mangers:			
- Production control	9,60,000		
- Finance & Accounts	9,18,000		
- Sales & Marketing	10,12,000	28,90,000	
Salary paid to General Manager		12,56,000	
Packing cost paid for:			
- Primary packing necessary to maintain quality	96,000		
- For re-distribution of finished goods	1,12,000	2,08,000	
Interest and finance charges paid		7,20,000	
Fee paid to auditors		1,80,000	
Fee paid to legal advisors		1,20,000	
Fee paid to independent directors	B	2,20,000	
Performance bonus paid to sales staffs		1,80,000	
Value of stock as on 1st April, 20X7	6		
- Raw materials	18,00,000		
- Work-in-process	9, 20,000		
- Finished goods	11,00,000	38,20,000	
Value of stock as on 31st March, 20X8			
- Raw materials	9,60,000		
- Work-in-process	8,70,000		
- Finished goods	18,20,000	36,50,000	
Sale of scrap and waste generated		86,000	
From the above data you are requested to PREPARE State	ment of cost	t for X Ltd. for	

the year ended 31st March, 20X8, showing (i) Prime cost, (ii) Factory cost, (iii) Cost of Production, (iv) Cost of goods sold and (v) Cost of sales.

Question 6

Maximum production capacity of JK Ltd. is 5,20,000 units per annum. Details of estimated cost of production are as follows:

- Direct material ₹ 15 per unit.
- Direct wages ₹ 9 per unit (subject to a minimum of ₹ 2,50,000 per month).
- Fixed overheads ₹ 9,60,000 per annum.
- Variable overheads ₹ 8 per unit.
- Semi-variable overheads are ₹ 5,60,000 per annum up to 50 per cent capacity and additional ₹ 1,50,000 per annum for every 25 per cent increase in capacity or a part of it.



JK Ltd. worked at 60 per cent capacity for the first three months during the year
2018-19, but it is expected to work at 90 per cent capacity for the remaining nine months.
The selling price per unit was ₹ 44 during the first three months.
You are required to find out, what selling price per unit should be fixed for the remaining
nine months to yield a total profit of ₹ 15,62,500 for the whole year.
 8
 2/9
 92:
 Sorpris
 S Enteri
 da
, Jd(Q)
 ave
(10)



HOMEWORK SECTION

Question 1

A re-roller produced 400 metric tons of M.S. bars spending ₹ 36,00,000 towards materials and ₹ 6,20,000 towards rolling charges. Ten percent of the output was found to be defective, which had to be sold at 10% less than the price for good production. If the sales realization should give the firm an Overall profit of 12.5% on cost, find the selling price per metric ton of both the categories of bars. The scrap arising during the rolling process fetched a realization of ₹ 60,000.

Question 2

A Ltd. Co. has capacity to produce 1,00,000 units of a product every month. Its works cost at varying levels of production is as under:

tes works cost at varym	g cerees of produceion is as a	iliaci.
Level	Works cost per unit (₹)	(R)
10%	400	
20%	390	
30%	380	5/, 9
40%	370	ise
50%	360	Larphi
60%	350	110
70%	340	
80%	330	
90%	3 320	
100%	310	

Its fixed administration expenses amount to ₹1,50,000 and fixed marketing expenses amount to ₹2,50,000 per month respectively. The variable distribution cost amounts to ₹ 30 per unit.

It can sell 100% of its output at ₹500 per unit provided it incurs the following further expenditure:

(a) it gives gift items costing ₹ 30 per unit of sale;

(b) it has lucky draws every month giving the first prize of ₹ 50,000;

2nd prize of ₹ 25,000, 3rd prize of ₹ 10,000 and three consolation prizes of ₹ 5,000 each to customers buying the product.

(c) it spends ₹1,00,000 on refreshments served every month to its customers;

(d) it sponsors a television programme every week at a cost of ₹ 20,00,000 per month.

It can market 30% of its output at ₹550 per unit without incurring any of the expenses

J.K. SHAH CLASSES a Veranda Enterprise

referred to in (a) to (d) above.

PREPARE a cost sheet for the month showing total cost and profit at

30% and 100% capacity level.

Question 3

From the following particulars, you are required to PREPARE monthly cost sheet of Aditya Industries:

	Amount (₹)	
Opening Inventories:		
- Raw materials	12,00,000	
- Work-in-process	18,00,000	
- Finished goods (10,000 units)	9,60,000	
Closing Inventories:		
- Raw materials	14,00,000	
- Work-in-process	16,04,000	
- Finished goods	?	
Raw materials purchased	1,44,00,000	
Wages paid to production workers	36,64,000	
Expenses paid for utilities	1,45,600	
Office and administration expenses paid	26,52,000	
Travelling allowance paid to office staffs	1,21,000	
Selling expenses	6,46,000	
Factory overheads - ₹ 1,72,800		

Units sold- 1,60,000

Units produced - 1,94,000

Desired profit- 15% on sales

Question 4

The books of Adarsh Manufacturing Company present the following data for the month of April, 2020:

Direct labour cost ₹ 17,500 being 175% of works overheads. Cost of goods sold excluding

administrative expenses ₹ 56,000.

Inventory accounts showed the following opening and closing balances:



	April 1 (₹)	April 30 (₹)	
Raw materials	8,000	10,600	
Work-in-progress	10,500	14,500	
Finished goods	17,600	19,000	
	0		

Other data are:

	(₹)	
Selling expenses	3,500	
General and administration expenses	2,500	
Sales for the month	75,000	
	7	

You are required to:

(i) FIND out the value of materials purchased.

(ii) PREPARE a cost statement showing the various elements of cost and also the profit earned.

Question 5

X Ltd. Furnishes you the following details to enable you to prepare cost sheet.				
Production Overheads ₹ 80,000				
Material Purchased ₹ 5,00,000				
Administrative Overheads (Related to Production)		₹1,00,000		
Inventory Details	Opening	Closing		
	(₹)	(₹)		
Materials	1,50,000	1,20,000		
Work-in-Progress	80,000	95,000		
Finished Goods	2,04,000	?		

A firm had the stock of 12,000 units in opening inventory. It sold 64,000 units at ₹ 28.5

per unit. It has 8,000 units in its closing inventory. Labour cost incurred amounted to

₹ 3,85,000. The cost of sales amounted to ₹ 14,01,000.



IMPORTANT THEORY QUESTIONS FOR EXAMINATION

Question 1

Define the terms 'cost centre' and 'cost unit'.

Answer

Cost Centre: The term cost centre is defined as a location, person or an item of equipment or a group of these for which costs may be ascertained and used for the purposes of cost control. Cost centres can be personal cost centres, impersonal cost centres, operation cost centres and process cost centres.

Cost Unit: The term cost unit is defined as a unit of quantity of product, service or time (or a combination of these) in relation to which costs may be ascertained or expressed. It can be for a job, batch, or product group.

Question 2

Given below is a list of ten industries. Give the method of costing and the unit of cost against each industry.

(i)	Nursing Home	(vi)	Bridge Construction
(ii)	Road Transport	(vii)	Interior Decoration
(iii)	Steel	(viii)	Advertising O
(iv)	Coal	(ix)	Furniture
(v)	Bicycles	(x)	Sugar company having its own sugarcane fields.

Answer

71151101						
	Industry	Method of costing	Unit of cost			
(i)	Nursing Home	Operating	Per Bed per week or per day			
(ii)	Road transport	Operating	Per Tonne Kilometer or per mile			
(iii)	Steel	Process	Per Tonne			
(iv)	Coal	Single	Per unit			
(v)	Bicycles	Multiple	Each unit			
(vi)	Bridge construction	Contract	Each contract			
(vii)	Interior Decoration	Job	Each Job			
(viii)	Advertising	Job	Each Job			
(ix)	Furniture	Multiple	Each unit			





Question 3

Distinguish between:

- (i) Cost Unit and Cost Centre
- (ii) Cost Centre and Profit Centre

Answer

(i) Distinction between Cost Unit and Cost Centre

The term Cost Unit is defined as a unit of quantity of product, service or time (or a combination of these) in relation to which costs may be ascertained or expressed. It can be for a job, batch, or product group.

The term Cost Centre is defined as a location, person or an item of equipment or a group of these for which costs may be ascertained and used for the purposes of Cost Control. Cost Centres can be personal Cost Centres, impersonal Cost Centres, operation cost and process Cost Centres.

Thus each sub-unit of an organisation is known as a Cost Centre, if cost can be ascertained for it. In order to recover the cost incurred by a Cost Centre, it is necessary to express it as the cost of output. The unit of output in relation to which cost incurred by a Cost Centre is expressed is called a Cost Unit.

(ii) Cost Centre and Profit Centre

A Cost Centre is the smallest segment of activity or the area of responsibility for which costs are accumulated. A Profit Centre is that segment of activity of a business which is responsible for both revenue and expenses and discloses the profit of a particular segment of activity.

Important points of distinction between Cost Centre and Profit Centre are as below:

- (a) Cost Centres are created for accounting convenience of costs and their control.Whereas a profit centre is created because of decentralisation of operations.
- (b) A Cost Centre does not have target costs but efforts are made to minimise costs, but each profit centre has a profit target and enjoys authority to adopt such policies as are necessary to achieve its targets.

Question 4

List down any eight factors that you will consider before installing a costing system

Answer

The eight factors which must be considered before installing a Costing System are listed below:

(i) Nature of business: The system of costing to be introduced should suit the general nature of business.

a Vorondo Enterprise

J.K. S

a verdinud Enterprise			
(ii) Layout aspects: The size and layout of the organisation should be studied by the			
system designers.			
(iii) Methods and procedures in vogue: The system designers should also study various			
methods and procedures for the purchase, receipts, storage and issue of material.			
They should also study the methods of wage payment.			
(iv) Management's expectations and policies: The system of costing should be designed			
after a careful analysis of the organisational operations, management's expectation			
and the policies of the concern.			
(v) Technical aspects: The technical aspects of the business should be studied thoroughly			
by the designers. They should also make an attempt to seek the assistance and			
support of the supervisory staff and workers of the concern for the system.			
(vi) Simplicity of the system: The system of costing to be installed should be easy to			
understand and simple to operate. The procedures laid down for operating the			
system should be easily understood by operating system.			
(vii) Forms standardisation: Various forms to be used by the costing system for various			
data / information collection and dissemination should be standardised as far as			
possible.			
(viii) Accuracy of data: The degree of accuracy of data to be supplied by the system should			
be determined.			
do i			
Question 5			
Outling the stops involved in installing a costing system in a manufacturing unit. What			

Outline the steps involved in installing a costing system in a manufacturing unit. What are the essentials of an effective costing system?

Answer

The main steps involved in installing a costing system in a manufacturing unit may be outlined as below:

- (i) The objectives of installing a costing system in a manufacturing concern and the expectations of the management from such a system should be identified first. The system will be a simple one in the case of a single objective but will be an elaborate one in the case of multiple objectives.
- (ii) It is important to ascertain the significant variables of the manufacturing unit which are amenable to control and affect the concern. For example, quite often the production costs control may be more important than control of its marketing cost. Under such a situation, the costing system should devote greater attention to control production costs.

- **J.K. SHAH** C L A S S E S a Veranda Enterprise
- (iii) A thorough study to know about the nature of business, its technical aspects ; products, methods and stages of production should also be made. Such a study will facilitate in selecting a proper method of costing for manufacturing unit.
- (iv) A study of the organisation structure, its size and layout etc., is also necessary. This is useful to management to determine the scope of responsibilities of various managers.
- (v) The costing system should be evolved in consultation with the staff and should be introduced only after meeting their objections and doubts, if any. The co-operation of staff is essential for the successful operation of the system.
- (vi) Details of records to be maintained by the costing system should be carefully worked out.The degree of accuracy of the data to be supplied by the system should be determined.
- (vii) The forms to be used by foreman, workers, etc., should be standardised. These formsbe suitably designed and must ensure minimum clerical work at all stages.
- (viii) Necessary arrangements should be made for the flow of information/data to all concerned managers, at different levels, regularly and promptly.
- (ix) Reconciliation of costs and financial accounts be carried out regularly, if they are maintained separately.
- (x) The costing system to be installed should be easy to understand and simple to operate.

Essential of an effective costing system: The essential features that an effective costing system should possess are as follows :

- (a) Costing system should be tailor made, practical, simple and capable of meeting the requirements of a business concern.
- (b) The method of costing should be suitable to the industry.
- (c) Necessary co-operation and participation of executives from various departmentsof the concern is essential for developing good cost accounting system.
- (d) The cost of installing and operating the system should justify the results.
- (e) The system of costing should not sacrifice the utility by introducing meticulous and unnecessary details.

Question 6

Distinguish between the following?

Controllable costs and uncontrollable costs.

Answer

Controllable costs and uncontrollable costs:

Costs which can be influenced by the action of a specified person in an organisation are known as controllable costs. Costs which remains unaffected by the action of such person



are termed as uncontrollable. In a business organisation heads of each responsibility centre are responsible to control costs. Costs which they are able to control are known as controllable and includes material, labour and direct expenses. Costs which they fail to control includes fixed costs and all allocated costs.

It may be noted that controllable and uncontrollable cost concepts are related to the authority of a person in the organisation. An expenditure which may be uncontrollable by one person may be controllable by another. Moreover, in the long run all costs might be controllable.

Question 7

- (a) Describe briefly the role of the cost accountant in a manufacturing organisation.
- (b) Distinguish between:
 - (i) Variable cost and direct cost
 - (ii) Estimated cost and standard cost.

Answer

Cost accountant in a manufacturing organisation plays several important roles. (a) He establishes a Cost Accounting department in his concern. He ascertains the equirement of cost information which may be useful to organisational mangers at different levels of the hierarchy. He develops a manual, which specifies the functions to be performed by the Cost Accounting department. The manual also contains the format of various forms which would be utilised by the concern for procuring and providing information to the concerned officers. It also specifies the frequency at which the cost information would be supplied to a concerned executive. Usually, the functions performed by a Cost Accounting department includes cost ascertainment, cost comparison, cost reduction, cost control and cost reporting. Cost ascertainment, requires the classification of costs into direct and indirect. Further it requires classification of indirect costs (known as overheads) into three classes viz, factory overheads; administration overheads and selling and distribution overhead. Cost accountant suggests the basis which may be used by his subordinates for carrying out the necessary classifications as suggested above. Cost comparison is the task carried out by Cost Accountant for controlling the cost of the products manufactured by the concern. Cost Accountant of the concern establishes standards for all the elements of cost and thus a standard cost of the finished product. The standard cost so determined may be compared with the actual

cost to determine the variances. Cost Accountant ascertains the reasons for the



occurrence of these variances for taking suitable action.

Cost analysis may also be made by Cost Accountant for taking decisions like make or by and for reviewing the current performance.

Cost Accountant also suggests suitable techniques for the purpose of cost reduction / cost control, after carrying out a cost benefit analysis.

Cost Accountant also plays a key role in the preparation of Cost reports. These reports help the executives of a business concern in reviewing their own performance and in identifying the weak areas, where enough control measure may be taken in future.

In brief, one may say that there is hardly any activity in a manufacturing organisation with which a Cost Accountant is not directly associated in some form or the other.

(b) (i) Variable and direct cost: A variable cost is a cost that changes in total in direct proportion to changes in the related total activity or volume. Cost of material is an example of variable cost.

Direct cost is a cost which can be identified either with a cost centre or with a cost unit. An example of direct cost is the allocation of direct materials to a department and then to the various jobs. All variable costs are direct-but each direct cost may not be variable.

(ii) Estimated cost and standard cost: Kohler defines estimated costs as 'the expected cost of manufacture or acquisition, often in terms of a unit of product computed on the basis of information available in advance of actual production or purchase' Estimated cost are prospective costs since they refer to prediction of costs.

Standard Cost means a pre-determined cost. It attempts to show what the cost should be for clearly defined conditions and circumstances. Standard costs represent' planned cost of a product. They are expected to be achieved under a particular production process under normal conditions.

Although pre-determination is the essence of both standard costs and estimated costs, but they differ from each other in the following respects:

- costs, but they affel from each other in the following respects.
- (i) Difference in computation (iv) Difference in records
- (ii) Difference in emphasis (v) Applicability
 - (iii) Difference in use



Question 8

Enumerate the main objectives of introduction of a Cost Accounting System in a manufacturing organisation. (Nov., 2002, 3 Marks)

Answer

The main objectives of introduction of a Cost Accounting System in a manufacturing

organization are as follows:

- (i) Ascertainment of cost
- (ii) Determination of selling price
- (iii) Cost control and cost reduction
- (iv) Ascertainment of profit of each activity
- (v) Assisting in managerial decision making

Question 9

Write short notes on the following?

- (i) Conversion cost
- (ii) Sunk cost
- (iii) Opportunity cost

Answer

(i) **Conversion cost:** It is the cost incurred to convert raw materials into finished goods. It is the sum of direct wages, direct expenses and manufacturing overheads.

30 Enterprise

- (ii) Sunk cost: Historical costs or the costs incurred in the past are known as sunk cost.
 They play no role in the current decision making process and are termed as irrelevant costs. For example, in the case of a decision relating to the replacement of a machine, the written down value of the existing machine is a sunk cost, and therefore, not considered.
- (iii) Opportunity cost: It refers to the value of sacrifice made or benefit of opportunity
 foregone in accepting an alternative course of action. For example, a firm financing
 its expansion plan by withdrawing money from its bank deposits. In such a case
 the loss of interest on the bank deposit is the opportunity cost for carrying out the
 expansion plan.



Ouestion 10

How does a production account differ from a cost sheet?

(May, 2000, 3 Marks)

Answer

The following are the points of difference between a production account and a cost sheet.

- Production Account is based on double entry system whereas cost sheet is not based (i) on double entry system.
- (ii) Production Account consists of two parts. The first part shows cost of the component and total production cost. The second part shows the cost of sales and profit for the period. Cost Sheet presents the elements of costs in a classified manner and the cost ascertained at different states such as prime cost; works cost; cost of production; cost of goods sold; cost of sales and total cost.
- (iii) Production Account shows the cost in aggregate and thus facilitates comparison with other financial accounts. Cost sheet shows the cost in a detailed and analytical manner which facilitates comparison of cost for the purpose of cost control.
- (iv) Production Account is not useful for preparing tenders or quotations. Estimated cost sheets can be prepared on the basis of actual cost sheets and these are useful for do Enterp preparing tenders or quotations.

Question 11

Discuss cost classification based on variability and controllability.

(Nov. 2004, 4 Marks)

Answer

Cost classification based on variability

Fixed cost – These are costs, which do not change in total despite changes of a cost driver. A fixed cost is fixed only in relation to a given relevant range of the cost driver and a given time span. Rent, insurance, depreciation of factory building and equipment are examples of fixed costs where the final product produced is the cost object.

Variable costs – These are costs which change in total in proportion to changes of cost driver. Direct material, direct labour are examples of variable costs, in cases where the final product produced is the cost object.

Semi-variable costs - These are partly fixed and partly variable in relation to output e.g. telephone and electricity bill.

Cost classification based on controllability

Controllable costs - Are incurred in a particular responsibility center and relate to a defined time span. They can be influenced by the action of the executive heading the



responsibility center e.g. direct costs.

Uncontrollable costs - Are costs are influenced by the action of the responsibility center manager e.g. expenditure incurred by the tool room are controllable by the foreman in charge of that section, but the share of tool room expenditure which are apportioned to the machine shop are not controllable by machine shop foreman.

Question 12

Discuss the essential of a good cost accounting system?

(May 2004, 2 Marks)

Answer

Essentials of a good cost accounting system:

- It should be tailor made, practical, simple and capable of meeting the • requirements of a business concern.
- The data used by the system should be accurate, otherwise it may distort the output of system.
- Cost of installing & operating the system should justify the results. •
- Cost accounting system should have the support of top management of the concern. •
- The system should have the necessary support from all the user's departments. • Veranda Er

Question 13

Explain:

- Sunk Costs (i)
- (ii) **Pre-production Costs**
- **Research and Development Costs** (iii)
- **Training Costs** (iv)

 $(Nov., 2000, 2 \times 4 = 8 Marks)$

Answer

- Sunk Costs: These are historical costs which are incurred in the past. These costs were (i) incurred for a decision made in the past and cannot be changed by any decision that will be made in future. In other words, these costs plays no role in decision making, in the current period. While considering the replacement of a plant, the depreciated book value of the old plant is irrelevant, as the amount is a sunk cost which is to be written off at the time of replacement.
- Pre-production Costs: These costs forms the part of development cost, incurred in (ii) making a trial production run, preliminary to formal production. These costs are incurred when a new factory is in the process of establishment or a new project is



undertaken or a new product line or product is taken up, but there is no established or formal production to which such costs may be charged. These costs are normally treated as deferred revenue expenditure (except the portion which has been capitalised) and charged to the costs of future production.

(iii) Research and Development Costs: Research costs are the costs incurred for the discovery of new ideas or processes by experiment or otherwise and for using the results of such experimentation on a commercial basis. Research costs are defined as the costs of searching for new or improved products, new applications of materials, or improved methods, processes, systems or services.

Development costs, are the costs of the process which begins with the implementation of the decision to produce a new or improved product or to employ a new or improved method and ends with the commencement of formal production of that product by that method.

(iv) Training Costs: These costs comprises of – wages and salaries of the trainees or learners, pay and allowances of the training and teaching staff, payment of fees etc., for training or for attending courses of studies sponsored by outside agencies and cost of materials, tools and equipments used for training. Costs incurred for running the training department, the losses arising due to the initial lower production, extra spoilage etc. occurring while providing training facilities to the new recruits.
All these costs are booked under separate standing order numbers for the various functions. Usually there is a service cost centre, known as the Training Section, to which all the training costs are allocated. The total cost of training section is thereafter apportioned to production centers.

Question 14

Enumerate the factors which are to be considered before installing a system of cost accounting in a manufacturing organization.

Answer

Factors which are to be considered before installing a system of cost accounting in a manufacturing organization are:

- (i) The objectives of installing a system of cost accounting should be defined, that is whether the system is meant for control of cost or for price fixation.
- (ii) The organization of the company should be studied to understand the authority and responsibilities of the managers.
- (iii) The technical aspects and flow process should be taken into consideration.

J.K. SHA

a Veranda Enterprise

INTER CA. – COSTING

- The products to be manufactured should be studied. (iv)
- (v) The marketing set up to be looked into for devising suitable control reports.
- (vi) The possibility of integrating cost accounting system with financial accounting system should be examined.
- (vii) The procedure for collection and verification of reliability of the information should be studied.
- (viii) The degree of details of information required at each level of management should be examined.
- The maximum amount of information that would be sufficient and how the same (ix) should be secured without too much clerical labour, especially the possibility of collection of data on a separate printed form designed for each process; also the possibility of instruction as regards filling up of the forms in writing to ensure that these would be faithfully carried out.
- How the accuracy of the data collected can be verified? Who should be made (x) responsible for making such verification with regard to each operation and the form of certification that should be given indicate verification that he has carried out.
- The manner in which the benefits of introducing Cost Accounting could be explained (xi) to various persons in the concern, especially those incharge of production department and an awareness created for the necessity of promptitude, frequency and regularity <u>Agrava</u> in collection of costing data.

Question 15

You have been asked to install a costing system in a manufacturing company. What practical difficulties will you expect and how will you propose to overcome the same? (May 2004, 4 Marks)

Answer

The practical difficulties with which a Cost Accountant is usually confronted with while installing a costing system in a manufacturing company are as follows:

- Lack of top management support: Installation of a costing system do not receive the (i) support of top management. They consider it as an interference in their work. They believe that such, a system will involve additional paperwork. They also have a mis-concept in their minds that the system is meant for keeping a check on their activities.
- Resistance from cost accounting departmental staff: The staff resists because of fear of (ii) loosing their jobs and importance after the implementation of the new system.

a Veranda Enterprise

J.K. SHA

INTER CA. – COSTING

- (iii) Non cooperation from user departments: The foremen, supervisor and other staff members may not cooperate in providing requisite data, as this would not only add to their responsibilities but will also increase paper work of the entire team as well.
- Shortage of trained staff: Since cost accounting system's installation involves (iv) specialised work, there may be a shortage of trained staff.

To overcome these practical difficulties, necessary steps required are :

- To sell the idea to top management To convince them of the utility of the system.
- * Resistance and non-cooperation can be overcome by behavioural approach. To deal with the staff concerned effectively.
- * Proper training should be given to the staff at each level.
- * Regular meetings should be held with the cost accounting staff, user departments, staff and top management to clarify their doubts / misgivings.

Question 16

terprise Define Explicit costs. How is it different from implicit costs? (May, 2001, 2 Marks)

Answer

Explicit costs: These costs are also known as out of pocket costs. They refer to those costs which involves immediate payment of cash. Salaries, wages, postage and telegram, interest on loan etc. are some examples of explicit costs because they involve immediate cash payment. These payments are recorded in the books of account and can be easily measured.

Main points of difference: The following are the main points of difference between explicit and implicit costs.

- Implicit costs do not involve any immediate cash payment. As such they are also (i) known as imputed costs or economic costs.
- Implicit costs are not recorded in the books of account but yet, they are important for (ii) certain types of managerial decisions such as equipment replacement and relative profitability of two alternative courses of action.



Question 17

What are the main objectives of Cost Accounting?

(May 2001, 2 Marks)

Answer

The main objectives of Cost Accounting are as follows:

(i) Ascertainment of cost.

(ii) Determination of selling price.

(iii) Cost control and cost reduction.

(iv) Ascertainment of profit of each activity.

(v) Assisting management in decision making.

Question 18

Explain controllable and non-controllable costs with illustrations.

(May 2001, 2 Marks)

Answer

Controllable and non-Controllable costs

Controllable costs: These are the costs which can be influenced by the action of a specified person in an organisation. In every organisation, there are a number of departments which are called responsibility centres, each under the charge of a specified level of management. Costs incurred in these responsibility centres are influenced by he action of the incharge of the responsibility centre. Thus any cost that an organisational unit has the authority to incur may be identified as controllable cost.

Non-controllable costs: These are the costs which cannot be influenced by the action of a specified member of an undertaking. For example, expenditure incurred by the 'Tool Room' is controllable by the Tool Room Manager but the share of Tool Room expenditure, which is apportioned to the Machine Shop cannot be controlled by the manager of the Machine Shop.

However, the distinction between controllable and non-controllable costs is not very sharp and is sometimes left to individual judgment to specify a cost as controllable or non-controllable in relation to a particular individual manager.

Question 19

Discuss the four different methods of costing alongwith their applicability to concerned industry? (Nov. 1999, 4 Marks)







Answer

Four different methods of costing along with their applicability to concerned industry have been discussed as below:

- Job Costing: The objective under this method of costing is to ascertain the cost of each job order. A job card is prepared for each job to accumulate costs. The cost of the job is determined by adding all costs against the job it is incurred. This method of costing is used in printing press, foundries and general engineering workshops, advertising etc.
- Batch Costing: This system of costing is used where small components / parts of the same kind are required to be manufactured in large quantities. Here batch of similar products is treated as a job and cost of such a job is ascertained as discussed under 1, above. If in a cycle manufacturing unit, rims are produced in batches of 2,500 units each, then the cost will be determined in relation to a batch of 2,500 units.
- 3. Contract Costing: If a job is very big and takes a long time for its completion, then method used for costing is known as Contract Costing. Here the cost of each contract is ascertained separately. It is suitable for firms engaged in the construction of bridges, roads, buildings etc.
- 4. Operating Costing: The method of Costing used in service rendering undertakings is known as operating costing. This method of costing is used in undertakings like transport, supply of water, telephone services, hospitals, nursing homes etc.

Question 20

How would you deal the following items in the cost accounts of a manufacturing concern?

- (a) Research and Development cost
- (b) Packing Expenses
- (c) Fringe Benefits
- (d) Expenses on Removal and Re-erection of Machinery.

Answer

 (a) Research and Development Cost: Research and Development Cost is the cost / expense incurred for searching new or improved products, production method / techniques or plants/ equipments. Research Cost may be incurred for carrying basic or applied research. Both basic and applied research relates to original investigation to gain from new scientific or technical knowledge and understanding, which is not directed towards any specific practical aim (under basic research) and is directed towards a specific practical aim or objective (under applied research).

27



Treatment in Cost Accounts

Cost of Basic Research (if it is a continuous activity) be charged to the revenues of the concern. It may be spread over a number of years if research is not a continuous activity and amount is large.

Cost of applied research, if it relates to all existing products and methods of production then it should be treated as a manufacturing overhead of the period during which it has been incurred and absorbed. Such costs are directly charged to the product, if it is solely incurred for it.

If applied research is conducted for searching new products or methods of production etc., then the research costs treatment depends upon the outcome of such research. For example. If research findings are expected to produce future benefits or if it appears that such findings are going to result in failure then the costs incurred may be a mortised by charging to the Costing Profit and Loss Accounts of one or more years depending upon the size of expenditure. If research proves successful, then such costs should be charged to the concerned product.

Development Costs, begins with the implementation of the decision to produce a new or improved product or to employ a new or improved method. The treatment of development expenses is same as that of applied research.

- (b) Packing Expenses: It includes the expenses incurred on wrapping, tying, bottles, boxes, containers or bags etc. In Cost Accounts they are treated as follows:
 - (i) It is treated as a direct material cost in the case of those products which cannot be sold without the use of a packing. For example ink-pot; Bread; paste etc.
 - (ii) It may be treated as distribution overhead if packing expenses are incurred to facilitate the transportation of finished products.
 - (iii) It may be treated as advertisement cost and included in selling overheads if it is incurred for advertisement to make the product attractive.
- (c) Fringe Benefits: Additional Benefits paid to the employees of a concern and are not related to the direct efforts of the employees, are called fringe benefits. They include holiday pay; leave pay; employer's contribution to provident fund; gratuity and pension schemes; state insurance; medical benefits; subsidised facility etc.
 Expenditure incurred on fringe benefits in the case of factory workers should be treated as factory overheads and are apportioned among all the production and service departments on the basis of the number of workers in each department.
 Fringe benefits to office and selling and distribution staff should be treated as administration and selling and distribution overheads respectively and are recovered accordingly.



(d) Expenses on Removal and Re-erection of Machinery: Expenses are sometime incurred on removal and re-erection of machinery in factories. Such expenses may be incurred due to factors like change in the method of production; an addition or alteration in the factory building, change in the follow of production, etc. All such expenses are treated as production overheads. When amount of such expenses is large, it may be spread over a period of time.

If such expenses are incurred due to faulty planning or some other abnormal factor, then they may be charged to Costing Profit and Loss Account.

Question 21

Define administration overheads and state briefly the treatment of such overheads in Cost Accounts.

(Nov. 1996, 4 Marks)

Answer

Definition of Administration Overhead: These are costs of formulating the policy, directing the organisation and controlling the operation of an undertaking. These are not related directly to production activity or function. In other words, all expenses, incurred on policy formulation, direction, control, office administration and business management are included in administration overheads.

Treatment of Administrative Overheads in Cost Accounting:

- (i) Charge to Costing Profit and Loss Account:
 According to this method administrative overheads should be treated as fixed cost
 - as they are concerned with the formulation of policy. Hence these overheads should be transferred to the Costing Profit and Loss Account.
- (ii) Apportionment between Production and Selling and Distribution:
 According to this method, it is assumed that administrative overheads are incurred
 both for production and for selling and distribution. Therefore these overheads
 should be divided on some equitable basis between production and selling and
 distribution activity.
- (iii) Treat as a separate element of total cost:
 Here administration overheads are considered as a cost of a distinct and identifiable
 operation of the organisation necessary to carry on its activity. Therefore these
 overheads are recovered separately on some equitable basis which may be on cost
 or sales basis.



Ouestion 22

Enumerate the arguments for the inclusion of interest on capital in cost accounts.

Answer

Arguments for the inclusion of interest on capital in cost accounts:

- 1. Interest is the cost of capital as wages are the reward for labour. Both are factors of production and, therefore should not be treated differently in cost accounts. While determining the total cost, interest like wages should also be included in the cost of production.
- The exclusion of interest from cost accounts, particularly in businesses where raw 2. material is used in different states of readiness would distort costs and render their comparison a difficult one.
- Profit on different jobs/operations requiring different periods for completion may not 3. be comparable if interest on capital is not included in their total cost,
- Sometime exclusion of interest cost may lead the management to take wrong decisions. 4.
- 5. The significance of time value of money is recognized only when interest is treated Enterprise as an element of cost.

Ouestion 23

What is notional rent of a factory building? Give one reason why it may be included in cost accounts. (November 1995, 2 Marks)

Answer

Notional Rent: It is a reasonable charge raised in the cost accounts for the use of owned premises. One reason for the use of such a nominal charge is to enable comparison between the cost of items made in factories which are owned and in rented factories. However, it may be noted that in the case of owned factory, cost for the same is accounted for by means of depreciation.

Question 24

How do you deal with the following in cost accounts? Bad debts.

(November 1999, 4 Marks)

Answer

Treatment of Cost Accounts

Bad debts: There is no unanimity among various authors about the treatment of bad



debts. Some authors believe that bad debts are financial losses and therefore should not be included in the cost of a particular product or job. Another view is that, bad debts are a part of selling and distribution overhead, especially where they arise in the normal course of trading. Therefore they should be treated in cost accounts in the same way as any other selling and distribution expense.

Question 25

How would you treat the following in Cost Accounts?			
Employee welfar	e costs	(2 Marks)	
Research and de	velopment costs	(2 Marks)	
Depreciation (Mc	y, 1996)	(2 Marks)	
Research and de	velopment costs	(2 Marks)	

Answer

- (i) Employee Welfare Costs: It includes those expenses, which are incurred by the employers on the welfare activities of their employees. The welfare activities on which these expenses are usually incurred may include canteen, hospital, play grounds, etc. These expenses should be separately recorded as Welfare Department Costs. These Costs may be apportioned to production cost centres on the basis of total wages or the number of men employed by them.
- (ii) Research and development costs: It is the cost/expense incurred for searching new or improved products, production methods/techniques or plants/equipments. Research cost may be incurred-for carrying basic or applied research. Both basic and applied research relates to original investigations to gain from new scientific or technical knowledge and understanding, which is not directed towards any specific practical aim (under basic research) and is directed towards a specific practical aim or objective (under applied research).

Treatment in Cost Accounts: Cost of Basic Research (if it is a continuous activity) be charged to the revenues of the concern. It may be spread over a number of years if research is not a continuous activity and amount is large.

Cost of applied research, if relates-to all existing products and methods of production then it should be treated as a manufacturing overhead of the period during which it has been incurred and absorbed. Such costs are directly charged to the product, it is solely incurred for it.

If applied research is conducted for searching new products or methods of production etc. then the research costs treatment depends upon the outcome of such research. For example, if research findings are expected to produce future benefits or if it



appears that such findings are going to result in failure then the costs incurred may be amortised by charging to the Costing Profit and Loss Account of one or more years depending upon the size of expenditure. If research proves successful, then such costs will be charged to the concerned product.

Development Costs begins with the implementation of the decision to produce a new or improved product or to employ a new or improved method. The treatment of development expenses is same as that of applied research.

(iii) Depreciation: It represents the fall in the asset value due to its use, wear and tear and passage of time. Depreciation is an indirect cost of production and operations.
It is an important element of cost and without this true cost of production cannot be obtained. In costing; depreciation on plant and machinery is normally treated as part of the factory overheads.

Question 26

Discuss the treatment in cost accounts of the cost of small tools of short effective life.

(May 2002, 4 Marks)

Answer

Small tools are mechanical appliances used for various operations on a work place, specially in engineering industries. Such tools include drill bits, chisels, screw cutter, files etc. Treatment of cost of small tools of short effective life:

- Small tools purchased may be capitalized and depreciated over life if their life is ascertainable. Revaluation method of depreciation may be used in respect of very small tools of short effective life. Depreciation of small tools may be charged to :
 - Factory overheads
 - Overheads of the department using the small tool.
- (ii) Cost of small tools should be charged fully to the departments to which they have been issued, if their life is not ascertainable.

Question 27

Define Product costs. Describe three different purposes for computing product costs.

Answer

Definition of product costs:

Product costs are inventoriable costs. These are the costs, which are assigned to the product. Under marginal costing variable manufacturing costs and under absorption costing, total manufacturing costs constitute product costs.



Purposes for computing product costs: The three different purposes for computing product costs are as follows: **Preparation of financial statements:** Here focus is on inventoriable costs. (i) (ii) Product pricing: It is an important purpose for which product costs are used. For this purpose, the cost of the areas along with the value chain should be included to make the product available to the customer. (iii) Contracting with government agencies: For this purpose government agencies may not allow the contractors to recover research and development and marketing costs under cost plus contracts. rease tariff, increase in the prices of consumables etc.s Veranda Enterprise



Ø

 \triangleright

ABSORPTION COSTING & OVERHEADS

THEORY SECTION

ABSORPTION COSTING

1. **GENERAL**:

In order to get fixed overheads cost per unit, for the purpose of determining the sales price, we need to know the actual fixed overheads and actual level of activity; But the actual overheads and the actual level of activity would be known to us only at the end of the accounting year, whereas the sales price has to be known before the commencement of the accounting year and therefore the actual information cannot be used.

Absorption costing technique as against marginal costing technique, lays down artificial link between the budgeted overheads and the budgeted level of activity, to get budgeted overheads charge, which is known as "Absorption rate, recovery rate or application rate.

The level of activity can be expressed in terms of output, machine hours, labour hours, labour cost, material cost or prime cost, man-days etc.

Once the absorption rate is developed, every time something is produced, the overheads will be charged at absorption rate. Thus, the factory overheads that we write in the cost sheet are absorbed overheads and not the actual. (Unless the company follows marginal costing).



METHODS: 2. Depending on the terms in which level of activity is expressed, there are six different methods; as stated below: **Output method** Budgeted Fixed Overheads = ₹ - Per Unit (a) **Budgeted Output** Budgeted Fixed Overheads = ₹ - Per Machine Hour (b) Machine hour rate **Budgeted No. of Machine Hours** Labour hour rate = Budgeted Fixed Overheads ₹ - Per Labour Hour (c) Budgeted No. of Labour Hours **Labour cost method** Budgeted Fixed Overheads $\times 100 = \%$ of Labour Cost (d) **Budgeted Labour Cost** Material Cost Method Budgeted Fixed Overheads x 100 = % of Material Cost (e) **Budgeted Material cost** Budgeted Fixed Overheads x 100 = % of Prime Cost (f) Prime cost method **Budgeted Prime Cost** 35

C L A S S E S a Veranda Enterprise

	3.	Sele	ction	of Method:					
		(a)	lf th	ne company manufactures only one product, or two or more products but					
			whi	ch are more or less identical from overheads point of view, then the output					
			method is the best.						
		(b)	Whe	en the company manufactures two or more products which are quite different					
			fron	n overheads point of view.					
			(i)	Machine hour rate:					
				If the production is basically machine oriented, then the overheads would					
				mainly depend on machine utilisation and therefore the product which will					
				make more use of machines, should be charged more amount of overhead					
				also. Accordingly, we follow machine hour rate method.					
			(ii)	Labour hour rate / labour cost method:					
				When the output is predominately labour oriented, we may follow one of					
				these two methods.					
				If the overheads mainly depend on labour time, then, the labour hour					
				rate method should be followed whereas, if the overheads mainly depend					
				upon labour type, then labour cost method should be followed. If may					
				be noted that if there is only one of labour, or there are different types of					
				labour but the wage are same, these two methods will give identical results.					
			(iii)	Material cost method:					
				If the overheads depend on the cost of raw material consumed, then this					
				method should be followed.					
			(iv)	Prime cost method:					
				If he overheads depend on not only the material cost but also on the					
				labour cost, we follow this method.					
	4.	Dete	ection	n of Method:					
1									

Sometimes, the method is neither named nor adequate information is given so as to enable us to calculate the rate. However, overheads absorbed in the past months of the same accounting period are given alongwith level of activity in different terms. In such cases, we compare the overheads absorbed with level of activity in different terms and whichever method gives consistently the same rate of overheads absorption can be presumed as being followed by the company. If two or more methods satisfy this condition, any of them can be selected at random. If the method is named but the rates are not given, then, in such cases also, the same technique can be followed to detect the rates.



5. Under / Over Absorption of Overheads:
At the end of the accounting year we compare actual fixed overheads with fixed overheads absorbed difference is known as under / over absorption of overhead.
Under or over absorption will arise whenever either overheads will change or output will change or both will change but not in same proportion. If both will change in same proportion then there will not be any under or over absorption of overheads.

	Actual Fixed Overhead	xx	
(-)	Fixed Overhead Absorbed	xx	
	Under / (Over) Absorbed	xx	

Absorption Rate =Budgeted Fixed Overhead =1,00,000=₹4 p.u.Budgeted Level of Activity25,000 units

	А	В	С	D	
Actual Fixed Overhead	1,00,000	90,000	1,10,000	96,000	
(-) Fixed Overhead Absorbed	96,000	1,00,000	C 96,000	96,000	
(ALA × AR)	(24,000 x 4)	(25,000 x 4)	(24,000 × 4)	(24,000 × 4)	
		Ente			
Under / Over Absorbed	4,000	(10,000)	14,000	NIL	
	Under	Over	Under	\downarrow	
3	Absorbed /	Absorbed /	Absorbed /	No effect	
	recovered	recovered	recovered		
	OR	OR	OR		
	Over Spent	Under	Over Spent		
		Spent			

- 6. Treatment of under / over absorption of overheads:
 - 1. Carry Forward Method

Under this method under / over absorbed amount is carried forward to next year. This method is not allowed in financial accounting because in financial accounting expenses of current year cannot be carried forward to next year.

- 2. Adjust in Current Year
 - (A) Adjust in cost of sales / Costing P & L A/c at the end of the year

In this method under / over absorbed amount is to be adjusted in cost of Sales or Costing P & L A/c.



a verdnad Enterpr	ise						
	In this method under / over absorbed amount is	s charged t	o Sales Quantity				
	instead of Production Quantity.						
(B)	Supplementary Rate Method						
In this method under or over absorbed amount is to be adjusted at t							
	same place where absorbed amount is recorde	ed.					
	In this method under or over absorbed amour	nt is charge	ed to Production				
	Quantity.						
	Supplementary rate method can be followed de	uring the ye	ear or at the end				
	of the year.						
	Calculation of Supplementary Rate		•				
	Under or Over Absorbed amount	xxx					
	÷ Actual level of activity	ee xx					
	Supplementary Rate	xx					
	OR						
	Actual Fixed Overheads	9 _{xx}					
	÷ Actual level of activity	se xx					
	Actual Rate	XX					
	- Absorption Rate	xx					
	Supplementary Rate	xx					
(C)	Partly adjust by supplementary rate method and p	artly adjust	in cost of sales /				
	costing P & L A/c.						
	In this method, under or over absorbed amou	int which is	s due to normal				
	factor is to be adjusted by supplementary rate	method.					
	Under / Over absorbed amount which is due t	o Abnormo	al factor is to be				
	adjusted in cost of sales / costing P & L A/c.						



OVERHEADS

- **Objective:** It is to get total budgeted overheads, the ultimate objective being to get 1. the overhead absorption rate so that the overhead can be charged to the output for preparing the cost sheet. The Budgeted level of activity in this chapter would always be given. The technique is also to be used to get actual overheads at the end of the year.
- Types of Departments: There can be two types of departments in all, namely, 2. production department and service department, The production departments are in charge of production and therefore they incur the prime cost as well as the overhead. Whereas the service departments manufacture nothing but only render some very useful and vital service to the production departments. Accordingly every conceivable expenditure, by whatever name called, that the service departments (e.g. canteen department) incur is always an overhead expenses item.
- Type of Overheads Expenses: There are following three types of expenses in all. 3.
 - (A) **Primary distribution:**
 - (i)
 - (ii)
 - Secondary distribution: **(B)**
- Apportionable overheads Reapportionable overheads of service departments, (iii)

The allocable expenses are the expenses for which various depts. can be directly held responsible and therefore we directly charge expenses to those departments.

The apportionable overheads are common expenses (e.g. rent) for which no department can be directly held responsible. We apportion these expenses to various departments on some equitable basis, the basis being the one on which the expenditures basically depends (e.g. Rent basically would depend on area and therefore we apportion it on the basis of area occupied. If area is not given then we settle for the next best option. (no. of light points). If that also is not given then we prefer still next best (may be number of employees) and if we have no other alternative now, then we go to the last resort. If the production is basically machine oriented then, such expenses we apportion in the ratio of machine hours and if labour oriented then on the basis of labour hours or direct labour cost.





Re-apportionable expenses are the total expenses of service departments (allocated and apportioned), They are now to be reapportioned, effectively, to production departments. There are 3 possibilities in all as shown below, but it should be obvious that the reapportionment has to be in the ratio of service rendered. It is to be reapportioned to all those departments which have taken the service.

- (i) Totally independent service departments: (Direct Method) In such cases the order in which we take up the service departments is not important. because the expenses are to be reapportioned only the production departments. Here all service departments render service only to production departments.
- (ii) Partially dependent service departments: (or Step, ladder method) Here one service department renders the service to the other of them but, does not take the service of other of them. Accordingly, the order in which we take up the department is very important.
- (iii) Totally interdependent service departments: (Reciprocal Method) Here each service department renders the service to other of them and takes the service from other of them also. There are two methods in all and any of which can be employed, the result remaining to same.
 - (a) Continuous distribution or cycle method.
 - (b) Equation method.



CLASSWORK SECTION

ABSORPTION COSTING

Question 1

AC Ltd. is a small company which undertakes a variety of jobs for its customers.

Budgeted Profit and Loss statement for the year ending 31st December, 2019

	₹	₹	
Sales		7,50,000	
Cost : Direct Labour	1,00,000		
Direct Materials	50,000		
Prime Cost	1,50,000		
Fixed Production overheads	3,00,000		
Production Cost	4,50,000		
Selling, distribution and administration cost.	1,60,000	6,10,000	
Profit		1,40,000	
	·ce		

Budgeted Data:		rpris
Labour hours for the year	25,000	2
Machine hours for the year	15,000	
Number of jobs for the year	300	
3		

An enquiry has been received and the production department has produced estimates of the prime cost involved and of the hours required to complete job A -57, which is shown below:

	₹	
Direct Materials	250	
Direct Labour	200	
Prime cost	450	
Labour hours required	80	
Machine hour required	50	

You are required to:

- (i) Calculate by different methods, six overheads absorption rates;
- (ii) Comment briefly on the suitability of each method calculated in (a)
- (iii) Calculate cost estimates for job A-57 using in turn each of the six overheads absorption rates calculated in (a).



The Alpha Manufacturing Company processes production through two departments (i) Machining. (ii) Finishing. Overhead rates are predetermined on the basis of machine hours in the Machine department and direct labour cost in the Finishing department. Figures for the year based on which overhead rates were arrived at are furnished below:

	Machine Dept.	Finishing Dept.
Direct labour cost (₹)	36,00,000	40,00,000
Factory overhead (₹)	80,00,000	60,00,000
Direct labour hours	24,00,000	50,00,000
Machine hours	20,00,000	5,00,000

The cost sheet of job order No. 1478 indicates:

	Machine Dept.	Finishing Dept.	
Material consumed (₹)	50	77	
Direct labour cost (₹)	45	40	
Direct labour hours	24	35	
Machine hours	15	5	

Assume that production order no. 1478 consisted of 10 Nos of part no. 1865. Prepare a cost sheet showing the unit cost of each part.

Question 3

ABC Ltd. manufactures a single product and absorbs the production overheads at a predetermined rate of ₹ 10 per machine hour.

At the end of financial year 20X1-X2, it has been found that actual production overheads

incurred were ₹ 6,00,000. It included ₹ 45,000 on account of 'written off' obsolete stores

and ₹ 30,000 being the wages paid for the strike period under an award.

The production and sales data for the year 20X1-X2 is as under:

Production:		
Finished goods	20,000 units	
Work-in-progress	8,000 units	
(50% complete in all respects)		
Sales:		
Finished goods	18,000 units	



The actual machine hours worked during the period were 48,000. It has been found that one-third of the under-absorption of production overheads was due to lack of production planning and the rest was attributable to normal increase in costs.

- (i) Calculate the amount of under-absorption of production overheads during the year
 20X1-X2; and
- (ii) Show the accounting treatment of under-absorption of production overheads.

Question 4

A light engineering factory fabricates machine parts to customers. The factory commenced fabrication of 12 Nos. machine parts to customers' specifications and the expenditure incurred on the job for the week ending 21st August, 20X1 is given below:

	(₹)	(₹)	
Direct materials (all items)	ß	780	
Direct labour (manual) 20 hours @ ₹ 15 per hour		300	
Machine facilities :			
Machine No. I : 4 hours @ ₹ 45	180.00		
Machine No. II : 6 hours @ ₹ 65	390.00	570.00	
Total	191	1650.00	
Overheads @ ₹ 8 per hour on 20 manual hours		160.00	
Total cost		1810.00	
C Veran			

The overhead rate of ₹ 8 per hour is based on 3,000 man hours per week; similarly, the machine hour rates are based on the normal working of Machine Nos. I and II for 40 hours out of 45 hours per week.

After the close of each week, the factory levies a supplementary rate for the recovery of full overhead expenses on the basis of actual hours worked during the week. During the week ending 21st August, 20X1, the total labour hours worked was 2,400 and Machine Nos. I and II had worked for 30 hours and 32.5 hours respectively.

Prepare a Cost Sheet for the job for the fabrication of 12 Nos. machine parts duly levying the supplementary rates.



OVERHEADS

Question 5

Deccan Manufacturing Ltd., have three departments which are regarded as production departments. Service departments' costs are distributed to these production departments using the "Step Ladder Method" of distribution. Estimates of factory overhead costs to be incurred by each department in the forthcoming year are as follows. Data required for distribution is also shown against each department:

Department	Factory	Direct labour	No. of employees	Area in sq.m.	
	overhead	hours			
Production:					
×	1,93,000	4,000	[®] 100	3,000	
Y	64,000	3,000	125	1,500	
Z	83,000	4,000	85	1,500	
Service:			<i>7</i> ,9		
Р	45,000	1,000	ise 10	500	
Q	75,000	5,000	50	1,500	
R	1,05,000	6,000	40	1,000	
S	30,000	3,000	50	1,000	
		<u>Scor</u>			

The overhead costs of the four service departments are distributed in the same order, viz., P,Q,R and S respectively on the following basis.

Department	Basis
Р	Number of employees
Q	Direct labour hours
R	Area in square metres
S	Direct labour hours

You are required to :

- Prepare a schedule showing the distribution of overhead costs of the four service departments to the three production departments; and
- (ii) Calculate the overhead recovery rate per direct labour hour for each of the three production departments.



The ABC Company has the following account balances and distribution of indirect charges on 31st March.

		Production Depts		Service Depts.		
	Total	Machine	Packing	Gen. Plants	Store &	
		Shop			Maintenance	
	(₹)	(₹)	(₹)	(₹)	(₹)	
Allocated Overheads						
Indirect labour	14,650	4,000	3,000	2,000	5,650	
Maintenance material	5,020	1,800	700	1,020	1,500	
Misc. supplies	1,750	400	1,000	150	200	
Superintendent's salary	4,000			4,000		
Cost & payroll salary	10,000			10,000		
Overheads to be apportioned						
Power	8,000					
Rent	12,000					
Fuel and heat	6,000					
Insurance	1,000					
Taxes	2,000					
Depreciation	1,00,000					
	1,64,420					
	3					•

The following data were compiled by means of the factory survey made in the previous year:

	Floor Space	Radiator	No. of	Investment	H.P hours	
	(in Sq.ft.)	Sections	Employees			
Machine Shop	2,000	45	20	6,40,000	3,500	
Packing	800	90	10	2,00,000	500	
General Plant	400	30	3	10,000		
Store & Maint.	1,600	60	5	1,50,000	1,000	
	4,800	225	38	10,00,000	5,000	

Expenses charged to the stores and maintenance departments are to be distributed to the other departments by the following percentages:

Machine shop 50%; Packing 20%; General Plant 30%;

J.K. SHAH CLASSES a Veranda Enterprise

INTER CA. – COSTING

General Plant overheads is distributed on the basis of number of employees:

- (a) Prepare an overhead distribution statement with supporting schedules to show computations and basis of distribution including distribution of the service department expenses to producing department.
- (b) Determine the service department distribution by the method of continued distribution. Carry through 3 cycles. Show all calculations to the nearest rupees.

Question 7

Sanz Ltd., is a manufacturing company having three production departments, 'A', 'B' and 'C' and two service departments 'X' and 'Y'. The following is the budget for December 2013:

	Total (₹)	A (₹)	B (₹)	C (₹)	X (₹)	Y (₹)
Direct material		1,00,000	2,00,000	4,00,000	2,00,000	1,00,000
Direct wages		5,00,000	2,00,000	8,00,000	1,00,000	2,00,000
Factory rent	4,00,000					
Power	2,50,000					
- Depreciation	1,00,000					
Other overheads	9,00,000					
Additional information:						
Area (Sq. ft.)		500	250	500	250	500
Capital value of assets (₹ lakhs)		20	40	20	10	10
Machine hours		1,000	2,000	4,000	1,000	1,000
Horse power of machines		50	40	20	15	25

A technical assessment of the apportionment of expenses of service departments is as under:							
	Α	В	С	X	Y		
Service Dept. 'X' (%)	45	15	30		10		
Service Dept. 'Y' (%)	60	35		5			

Required:

(i) A statement showing distribution of overheads to various departments.

 (ii) A statement showing re-distribution of service departments expenses to production departments.



E-books is an online book retailer. The Company has four departments. The two sales departments are Corporate Sales and Consumer Sales. The two support – departments are Administrative (Human Resources Accounting) and Information Systems, Each of the sales departments conducts merchandising and marketing operations independently. The following data are available for October:

Departments	Revenues	Number of Employees	Processing time used	
			(in minutes)	
Corporate Sales	₹ 16,67,750	42	2,400	
Consumer Sales	₹ 8,33,875	28	2,000	
Administrative		14	400	
Information system		21	1,400	
		(R)		

Cost incurred in each of four departments for October are as follows:

Corporate Sales	₹ 12,97,751	
Consumer Sales	₹ 6,36,818	5/, 9
Administrative	₹ 94,510	ise
Information systems	₹ 3,04,720	- erpline

The company uses number of employees as a basis to allocate Administrative costs and processing time as a basis to allocate Information systems costs.

Required:

- (i) Allocate the support department costs to the sales departments using the direct method.
- (ii) Rank the support departments based on percentage of their services rendered to other support departments. Use this ranking to allocate support costs based on the step-down allocation method.

Question 9

 A machine shop has 8 identical Drilling machines manned by 6 operators. The machine

 cannot be worked without an operator wholly engaged on it. The original cost of all these

 machines works out to ₹ 8 lakhs. These particulars are furnished for a 6 months period:

 Normal available hours per month
 208

 Absortonism (without pay) hours
 18

Absenteeism (without pay) hours	18	
Leave (with pay) hours	20	
Normal idle time unavoidable-hours	10	
Average rate of wages per worker for 8 hours a day.	₹ 20	



Production bonus estimated	15% on wages	
Value of power consumed	₹ 8,050	
Supervision and indirect labour	₹ 3,300	
Lighting and electricity	₹ 1,200	

These particulars are for a year

Repairs and maintenance including consumables 3% of value of machines.

Insurance ₹ 40,000

Depreciation 10% of original cost.

Other sundry works expenses ₹ 12,000

General management expenses allocated ₹ 54,530.

You are required to work out a comprehensive machine hour rate for the machine shop.

Question 10

In a factory, a machine is considered to work for 208 hours in a month. It includes maintenance time of 8 hours and set up time of 20 hours.

The expense data relating to the machine are as under:

 Cost of the machine is ₹ 5,00,000. Life 10 years. Estimated scrap value at the end of life is ₹ 20,000.

	₹	
Repairs and maintenance per annum	60,480	
Consumable stores per annum	47,520	
Rent of building per annum (The machine under reference	72,000	
occupies 1/6 of the area)		
Supervisor's salary per month (Common to three machines)	6,000	
Wages of operator per month per machine	2,500	
General lighting charges per month allocated to the machine	1,000	
Power 25 units per hour at ₹ 2 per unit		

Power is required for productive purposes only. Set up time, though productive, does not require power. The Supervisor and Operator are permanent. Repairs and maintenance and consumable stores vary with the running of the machine.

Required:

Calculate a two-tier machine hour rate for (a) set up time, and (b) running time.



A manufacturing unit has purchased and installed a new machine of ₹12,70,000 to its fleet of 7 existing machines. The new machine has an estimated life of 12 years and is expected to realise ₹ 70,000 as scrap at the end of its working life. Other relevant data are as follows:

- Budgeted working hours are 2,592 based on 8 hours per day for 324 days. This (i) includes 300 hours for plant maintenance and 92 hours for setting up of plant.
- Estimated cost of maintenance of the machine is ₹ 25,000 p.a. (ii)
- The machine requires a special chemical solution, which is replaced at the end of (iii) each week (6 days in a week) at a cost of ₹ 400 each time.
- (iv) Four operators control operation of 8 machines and the average wages per person amounts to ₹ 420 per week plus 15% fringe benefits.
- (v) Electricity used by the machine during the production is 16 units per hour at a cost of ₹ 3 per unit. No electricity is consumed during unproductive maintenance and setting up time.
- (vi) Departmental and general works overhead allocated to the operation during last year was ₹ 50,000. During the current year it is estimated to increase by 10% of this amount.

Calculate machine hour rate, if (a) setting up time is unproductive; (b) setting up time is <u>Agrauga</u> productive.

Question 12

Gemini Enterprises undertakes three different jobs A, B and C. All of them require the use of a special machine and also the use of a computer. The computer is hired and the hire charges work out to ₹ 4,20,000 per annum. The expenses regarding the machine are estimated as follows:

	(₹)
Rent for the quarter	17,500
Depreciation per annum	2,00,000
Indirect charges per annum	1,50,000

During the first month of operation the following details were taken from the job register					
		Job			
Number of hours the machine was used :	А	В	С		
(a) Without the use of the computer	600	900			
(b) With the use of the computer	400	600	1,000		
(a) Without the use of the computer	600	900	C 1,000		



You are required to compute the machine hour rate:

- (a) For the firm as a whole for the month when the computer was used and when the computer was not used.
- (b) For the individual jobs A, B and C.

Question 13

You are given the following information of the three machines of a manufacturing department of X Ltd.:

	Prelimin	Preliminary estimates of expenses (per			
		ann	um)		
	Total (₹)		Machines		
		A (₹)	B (₹)	C (₹)	
Depreciation	20,000	7,500	7,500	5,000	
Spare parts	10,000	4,000	4,000	2,000	
Power	40,000				
Consumable stores	8,000	3,000	2,500	2,500	
Insurance of machinery	8,000	ise			
Indirect labour	20,000	01,1			
Building maintenance expenses	20,000				
Monthly charge for rent and rates	10,000				
Salary of foreman (per month)	20,000				
Salary of Attendant (per month)	5,000				
Consumable storesInsurance of machineryIndirect labourBuilding maintenance expensesMonthly charge for rent and ratesSalary of foreman (per month)	8,000 8,000 20,000 20,000 10,000 20,000	3,000	2,500	2,500	

The foreman and the attendant control all the three machines and spend equal time on them.

The following additional information is also available:

	Machines			
	А	В	С	
Estimated Direct Labour Hours	1,00,000	1,50,000	1,50,000	
Ratio of K.W. Rating	3	2	3	
Floor space (sq. ft.)	40,000	40,000	20,000	

There are 12 holidays besides Sundays in the year, of which two were on Saturdays. The manufacturing department works 8 hours in a day but Saturdays are half days. All machines work at 90% capacity throughout the year and 2% is reasonable for breakdown. You are required to:



Calculate predetermined machine hour rates for the above machines after taking into consideration the following factors:

- An increase of 15% in the price of spare parts.
- An increase of 25% in the consumption of spare parts for machine 'B' & 'C' only.
- 20% general increase in wages rates.

Question 14

A machine was purchased from a manufacturer who claimed that his machine could produce 36.5 tonnes in a year consisting of 365 days. Holidays, break-down, etc., were normally allowed in the factory for 65 days. Sales were expected to be 25 tonnes during the year and the plant actually produced 25.2 tonnes during the year. You are required to state the following figures:

Veranda Enterprise

(a) Rated Capacity.

(b) Practical Capacity.

- (c) Normal Capacity.
- (d) Actual Capacity.



In a factory, overheads of a particular department are recovered on the basis of ₹5 per machine hour. The total expenses incurred and the actual machine hours for the department for the month of August were ₹80,000 and 10,000 hours respectively. Of the amount of ₹80,000, ₹15,000 became payable due to an award of the Labour Court and ₹5,000 was in respect of expenses of the previous year booked in the current month (August). Actual production was 40,000 units, of which 30,000 units were sold. On analysing the reasons, it was found that 60% of the under-absorbed overhead was due to defective planning and the rest was attributed to normal cost increase. How would you treat the under-absorbed overhead in the cost accounts?

Question 2

In a manufacturing unit, factory overhead was recovered at a pre-determined rate of ₹ 25 per man-day. The total factory overhead expenses incurred and the man days actually worked were ₹ 41.50 lakhs and 1.5 lakh man-days respectively. Out of the 40,000 units produced during a period, 30,000 were sold. On analysing the reasons, it was found that 60% of the unabsorbed overheads were due to defective planning and the rest were attributable to increase in overhead costs.

How would unabsorbed overheads be treated in Cost Accounts?

Question 3

Job No. 198 was commenced on October 10, 20X1 and completed on November 1, 20X1. Materials used were ₹ 600 and labour charged directly to the job was ₹ 400. Other information is as follows:

Machine No. 215 used for 40 hours, the machine hour rate being ₹ 3.50.

Machine No. 160 used for 30 hours, the machine hour rate being ₹ 4.00.

6 welders worked on the job for five days of 8 hours each : the Direct labour hour per welder is ₹ 0.20.

Expenses not included for calculating the machine hour or direct labour hour rate total were $\overline{\mathbf{x}}$

2,000,total direct wages for the period being ₹ 20,000. Ascertain the works costs of job No. 198.



Refer Question 8 of Classwork Section. Now Solve following additional required parts.

- (i) How could you have ranked the support departments differently?
- (ii) Allocate the support department costs to two sales departments using the reciprocal allocation method.

Question 5

A machine costing ₹ 1, 00, 00,000 is expected to run for 10 years. At the end of this period its scrap value is likely to be ₹9,00,000. Repairs during the whole life of the machine are expected to be ₹ 18,00,000 and the machine is expected to run 4,380 hours per year on the average. Its electricity consumption is 15 units per hour, the rate per unit being ₹ 5. The machine occupies one-fourth of the area of the department and has two points out of a total of ten for lighting. The foreman has to devote about one sixth of his time to the machine. The monthly rent of the department is ₹ 30,000 and the lighting charges amount to ₹ 8,000 per month. The foreman is paid a monthly salary of ₹ 19,200. Find out the machine hour rate, assuming insurance is @ 1% p.a. and the expenses on oil, etc. are ₹ 900 per month. Calculate Machine Hr Rate.



IMPORTANT THEORY QUESTIONS FOR EXAMINATION

Question 1

What is an idle capacity? What are the costs associated with it? How are these treated in product costs?

Answer

Idle Capacity: Idle capacity is that part of the capacity of a plant, machine or equipment which cannot be effectively utilised in production. In other words, it is the difference between the practical or normal capacity and capacity of utilisation based on expected sales. For example, if the practical capacity of production of a machine is to the tune of 10,000 units in a month, but is used only to produce 8,000 units, because of market demand of the product, then in such a case, 2,000 units will be treated as the idle capacity of the machine.

The idle capacity may arise due to lack of product demand, non-availability of rawmaterial, shortage of skilled labour, absenteeism, shortage of power, fuel or supplies, seasonal nature of product, etc.

Idle Capacity Costs: Costs associated with idle capacity are mostly fixed in nature. These include depreciation, repairs and maintenance charges, insurance premium, rent, rates, management and supervisory costs. These costs remain unabsorbed or unrecovered due to under-utilisation of plant and service capacity. Idle capacity cost can be calculated as follows:

Idle capacity cost = × Idle Capacity

Treatment of Idle capacity cost: Idle capacity costs can be treated in product costing, in the following ways :

- (i) If the idle capacity cost is due to unavoidable reasons such as repairs, maintenance, changeover of job, etc., a supplementary overhead rate may be used to recover the idle capacity cost. In this case, the costs are charged to the production capacity utilised.
- (ii) If the idle capacity cost is due to avoidable reasons such as faulty planning, power failure etc., the cost should be charged to profit and loss account.
- (iii) If the idle capacity cost is due to seasonal factors, then, the cost should be charged to the cost of production by inflating overhead rates.



Describe job Costing and Batch Costing giving example of industries where these are used? (May 2001, 3 Marks)

Answer

Job Costing: It is a method of costing which is used when the work is undertaken as per the customer's special requirement. When an inquiry is received from the customer, costs expected to be incurred on the job are estimated and on the basis of this estimate, a price is quoted to the customer. Actual cost of materials, labour and overheads are accumulated and on the completion of job, these actual costs are compared with the quoted price and thus the profit or loss on it is determined.

Job costing is applicable in printing press, hardware, ship-building, heavy machinery, foundry, general engineering works, machine tools, interior decoration, repairs and other similar work.

Batch Costing: It is a variant of job costing. Under batch costing, a lot of similar units which comprises the batch may be used as a unit for ascertaining cost. In the case of batch costing separate cost sheets are maintained for each batch of products by assigning a batch number. Cost per unit in a batch is ascertained by dividing the total cost of a batch by the number of units produced in that batch.

Such a method of costing is used in the case of pharmaceutical or drug industries, readymade garment industries, industries, manufacturing electronic parts of T.V. radio sets etc.

Question 3

Distinguish between Job Costing & Batch Costing?

(Nov. 2004, Nov. 2006, 2 Marks)

Answer

Job Costing and Batch Costing

Accounting to job costing, costs are collected and accumulated according to job. Each job or unit of production is treated as a separate entity for the purpose of costing. Job costing may be employed when jobs are executed for different customers according to their specification.

Batch costing is a form of job costing, a lot of similar units which comprises the batch may be used as a cost unit for ascertaining cost. Such a method of costing is used in case of pharmaceutical industry, ready-made garments, industries manufacturing parts of TV, radio sets etc.



<

Ø

 \triangleright

ACTIVITY BASED COSTING

CLASSWORK SECTION

Question 1

Linex Limited manufactures three products P, Q and R which are similar in nature and are usually produced in production runs of 100 units. Product P and R require both machine hours and assembly hours, whereas product Q requires only machine hours. The overheads incurred by the company during the first quarter are as under:

	Machine Department expenses	18,48,000	
	Assembly Department expenses	6,72,000	
	Setup costs	90,000	
	Stores receiving cost	1,20,000	
	Order processing and dispatch	1,80,000	
	Inspection and Quality control cost	36,000	
	3		

The date a related to the three products during the period are as under:

	Р	Q	R	
Units produced and sold	15,000	12,000	18,000	
Machine hours worked	30,000 hrs.	48,000 hrs.	54,000 hrs.	
Assembly hours worked	15,000 hrs.		27,000 hrs.	
(direct labour hours)				
Customers' orders executed (in numbers)	1,250	1,000	1,500	
Number of requisitions raised on the stores	40	30	50	

Required

Prepare a statement showing details of overhead costs allocated to each product type using activity based costing.



J.K. SH

a Veranda Enterprise

G-2020 Ltd. is a manufacturer of a range of goods. The cost structure of its different products is as follows:

Particulars	Product A	Product B	Product C		
Direct Materials	50	40	40	₹/u	
Direct Labour @ ₹10/ hour	30	40	50	₹/u	
Production Overheads	30	40	50	₹/u	
Total Cost	110	120	140	₹/u	
Quantity Produced	10,000	20,000	30,000	Units	

G-2020 Ltd. was absorbing overheads on the basis of direct labour hours. A newly appointed management accountant has suggested that the company should introduce ABC system and has identified cost drivers and cost pools as follows:

Activity Cost Pool	Cost Driver	Associated Cost	
Stores Receiving	Purchase Requisitions	2,96,000	
Inspection	Number of Production Runs	8,94,000	
Dispatch	Orders Executed	2,10,000	
Machine Setup	Number of Setups	12,00,000	

The following information is also supplied:

Details	Product A	Product B	Product C	
No. of Setups	360	390	450	
No. of Orders Executed	180	270	300	
No. of Production Runs	750	1,050	1,200	
No. of Purchase Requisitions	300	450	500	

Required

Calculate activity based production cost of all the three products.

Question 3

'Humara - Apna' bank offers three products, viz., deposits, Loans and Credit Cards. The bank has selected 4 activities for a detailed budgeting exercise, following activity based costing methods.

The bank wants to know the product wise total cost per unit for the selected activities, so that prices may be fixed accordingly.

57



The following information is made available to formulate the budget:

	de available to form	3
Activity	Present Cost (₹)	Estimation for the budget peri-od
ATM Services:		
(a) Machine Maintenance	4,00,000	All fixed, no change
(b) Rents	2,00,000	Fully fixed, no change.
(c) Currency Replenishment	1,00,000	Expected to double during budget
Cost		period.
		(This activity is driven by no. of
		ATM transactions)
	7,00,000	
Computer Processing	5,00,000	Half this amount is fixed and no
		change is expected.
		The variable portion is expected to
		increase to three times the current
		level.
		(This activity is driven by the
		number of computer transactions)
Issuing Statements	18,00,000	Presently, 3 lac statements are
	da	made. In the budget period, 5 lac
	()d(O)	statements are expected. For every
2		increase of one lac statement,
		one lac rupees is the budgeted
		increase.
		(This activity is driven by the
		number of statements)
Computer Inquiries	2,00,000	Estimated to increase by 80%
		during the budget period
		(This activity is driven by telephone
		minutes)



The activity drivers and their budgeted quantifies are given below:

Activity Drivers	Deposits	Loans	Credit	
			Cards	
No. of ATM Transactions	1,50,000	-	50,000	
No. of Computer Processing				
Transactions	15,00,000	2,00,000	3,00,000	
No. of Statements to be issued	3,50,000	50,000	1,00,000	
Telephone Minutes	3,60,000	1,80,000	1,80,000	

The bank budgets a volume of 58,600 deposit accounts, 13,000 loan accounts, and 14,000 Credit Card Accounts.

Required

(i) Calculate the budgeted rate for each activity.

(ii) Prepare the budgeted cost statement activity wise.

(iii) Find the budgeted product cost per account for each product using (i) and (ii) above.

Question 4

Asian Mfg. Co. had decided to increase the size of the store. It wants the information about the profitability of the individual product lines: Lemon, Grapes and Papaya. It provides the following data for the 2013 for each product line:

Particulars	Lemon	Grapes	Papaya	
Revenues (₹)	79,350	2,10,060	1,20,990	
Cost of goods sold (₹)	60,000	1,50,000	90,000	
Cost of bottles returned (₹)	1,200	0	0	
Number of purchase orders placed	36	84	36	
Number of deliveries received	30	219	66	
Hours of shelf stocking time	54	540	270	
Items sold	12,600	1,10,400	30,600	



Asian Mfg. Co. also provides the following information for the year 2013:					
	Activity	Description of Activity	Total Costs	Cost Allocation Basis	
			(₹)		
	Bottle returns	Returning of empty bottles	1,200	Direct tracing to	
		to the store		product line	
	Ordering	Placing of orders of purchases	15,600	156 purchase orders	
	Delivery	Physical delivery and the	25,200	315 deliveries	
		receipts of merchandise			
	Shelf stocking	Stocking of merchandise on	17,280	864 hours of time	
		store shelves and ongoing			
		restocking			
	Customer support	Assistance provided to	30,720	1,53,600 items sold	
		customers including bagging	B		
		and checkout			

Required

- (i) Asian Mfg. Co. currently allocates store support costs (all costs other than the cost of goods sold) to the product line on the basis of the cost of goods sold of each product line. Calculate the operating income and operating income as the percentage of revenue of each product line.
- (ii) If Asian Mfg. Co. allocates store support costs (all costs other than the cost of goods sold) to the product lines on the basis of ABC system, calculate the operating income and operating income as the percentage of revenue of each product line.
- (iii) Compare both the systems.



The following are Product Alpha's data for next year budget:

I	Activity	Cost Driver	Cost Driver	Cost Pool (₹)	
⋕	Activity	Cost Driver	Cost Driver	COST POOL (K)	
			Volume/ Year		
	Purchasing	Purchase orders	1,500	75,000	
	Setting	Batches produced	2,800	1,12,000	
	Materials handling	Materials movements	8,000	96,000	
	Inspection	Batches produced	2,800	70,000	
	Machining costs	Machine hours	50,000	1,50,000	

Purchase orders	25	
Output	15,000 units	
Production batch size	100 units	
Materials movements per batch	6	
Machine hours per unit	0.1	

Required

Calculate the budgeted overhead costs using activity based costing principles. (i)

Calculate the budgeted overhead costs using absorption costing (absorb overhead A danda (ii)

using machine hours).



4

Ø

Þ

JOB COSTING

CLASSWORK SECTION

Ο

Question 1

In a factory following the Job Costing Method, an abstract from the work-in- progress as on 30th September was prepared as under:

	Job No.	Materials (₹)	Direct l	_abour	Factory Overheads			
					applied (₹)			
			Hours	Cost (₹)				
	115	1325	400 hrs.	800	640			
	118	810	250 hrs	500	400			
	120	765	300 hrs.	475 60	380			
		2,900		1,775	1,420			

				1			
Ente							
	Materials used in October were as follows:						
	Materials Requisition No.	Job No.	Cost (₹)				
	54 2	118	300				
	55	118	425				
	56	118	515				
	57	120	665				
	58	121	910				
	59	124	720				
			3,535				

A summary for labour hours deployed during October is as under:

	Job No.	Number of Hours		
		Shop A	Shop B	
	115	25	25	
	118	90	30	
	120	75	10	
	121	65		

Varanda Enterprise

INTER CA. – COSTING

•			
124	25	10	
	275	75	
Indirect Labour : Waiting of material	20	10	
Machine breakdown	10	5	
Idle time	5	6	
Overtime premium	6	5	
	316	101	

A shop credit slip was issued in October, that material issued under Requisition No. 54 was returned back to stores as being not suitable. A material transfer note issued in October indicated that material issued under Requisition No. 55 for Job 118 was directed to Job 124.

The hourly rate in shop A per labour hour is ₹ 3 per hour while at shop B, it is ₹ 2 per hour. The factory overhead is applied at the same rate as in September. Job 115, 118 and 120 were completed in October.

You are asked to compute the factory cost of the completed jobs. It is the practice of the management to put a 10% on the factory cost to cover administration and selling overheads and invoice the job to the customer on a total cost plus 20% basis. What Enter would be the invoice price of these three jobs?

Question 2

In the current quarter, a company has undertaken two jobs. The data relating to these jobs are as under:

10

	Job 1102	Job 1108	
Selling price	₹ 1,07,325	₹ 1,57,920	
Profit as percentage on cost	8%	12%	
Direct Materials	₹ 37,500	₹ 54,000	
Direct Wages	₹ 30,000	₹ 42,000	

It is the policy of the company to charge Factory overheads as percentage on direct wages and Selling and Administration overheads as percentage on Factory cost.

The company has received a new order for manufacturing of a similar job. The estimate of direct materials and direct wages relating to the new order are ₹64,000 and ₹50,000 respectively. A profit of 20% on sales is required.

You are required to compute

(i) The rates of Factory overheads and Selling and Administration overheads to be charged.

(ii) The Selling price of the new order



Hint for solving Question 1

W.N. 1 Selection/Detection of Method of Absorption and Absorption Rate

	No.	Method	Formula	115	118	120	
	1	Labour	Budgeted Fixed Overheads	640	400	380	
		Hour	Budgeted Labour Hours	400	250	300	
				1.60 per	1.60 per	1.27 per	
				Labour	Labour	Labour	
				Hour	Hour	Hour	
ſ	2	Labour	Budgeted Fixed Overheads	640	400	380	
		Cost	Budgeted Labour Cost × 100	$\frac{840}{800} \times 100$	500 × 100	475 × 100	
				80.00%	80.00%	80.00%	
				of Labour	of Labour	of Labour	
				Cost	Cost	Cost	
	3	Material	Budgeted Fixed Overheads	640	400	380	
		Cost	Budgeted Material Cost × 100	1,325 ^{× 100}	400 810 × 100	765 × 100	
				48.30% of	49.38% of	49.67% of	
				Material	Material	Material	
			da	Cost	Cost	Cost	
	4	Prime	Budgeted Fixed Overheads	640	400	380	
_		Cost	Budgeted Prime Cost × 100	640 2,125 × 100	400 1,310 × 100	380 1,240 × 100	
				[1,325 +	[810 +	[765 +	
				800]	500]	475]	
_				30.12% of	30.53% of	30.66% of	
				Prime Cost	Prime Cost	Prime Cost	
ſ							
ľ							
ľ							
t							



HOMEWORK SECTION

Question 1

A shop floor supervisor of a small factory presented the following cost for Job No. 303,

to determine the selling price.

	Per unit (₹)	
Materials	70	
Direct wages 18 hours @ ₹ 2.50	45	
(Deptt. X 8 hours; Deptt. Y 6 hours; Deptt. Z 4 hours)		
Chargeable expenses	5	
	120	
Add : 33-1/3 % for expenses cost	40	
	160	

Analysis of the Profit/Loss Account (for the year 2020)

		(₹)		(₹)	
Materials used		1,50,000	Sales less returns	2,50,000	
Direct wages:			S/1, 9		
Deptt. X	10,000		E ise		
Deptt. Y	12,000		orphi		
Deptt. Z	8,000	30,000			
Special stores items		4,000			
Overheads:		(0,			
Deptt. X	5,000				
Deptt. Y	9,000				
Deptt. Z	<u>2,000</u>	<u>16,000</u>			
Works cost		2,00,000			
Gross profit c/d		50,000			
		<u>2,50,000</u>		<u>2,50,000</u>	
Selling expenses		20,000	Gross profit b/d	50,000	
Net profit		<u>30,000</u>			
		50,000		50,000	

It is also noted that average hourly rates for the three Departments X, Y and Z are similar.

You are required to:

- (i) PREPARE a job cost sheet.
- (ii) CALCULATE the entire revised cost using 2020 actual figures as basis.
- (iii) Add 20% to total cost to DETERMINE selling price.





In an engineering company, the factory overheads are recovered on a fixed percentage

basis on direct wages and the administrative overheads are absorbed on a fixed percentage

basis on factory cost.

The company has furnished the following data relating to two jobs undertaken by it in a period:

	Job 101 (₹)	Job 102 (₹)	
Direct materials	54,000	37,500	
Direct wages	42,000	30,000	
Selling price	1,66,650	1,28,250	
Profit percentage on Total Cost	10%	20%	

Required:

- (i) Computation of percentage recovery rates of factory overheads and administrative overheads.
- (ii) Calculation of the amount of factory overheads, administrative overheads and profit for each of the two jobs.
- (iii) Using the above recovery rates fix the selling price of job 103. The additional data being:

Direct materials	₹24,000	
Direct wages	₹ 20,000	
Profit percentage on selling price	12-1⁄2%	



<1

Ø

 \triangleright

PROCESS & OPERATION COSTING

THEORY SECTION

Process costing is followed by those company in which Raw Material has to pass through different stages of manufacture before it is converted into Finished Goods. Each stage of manufacture is known as process Accounts. It is followed by cloth manufacturing company, leather goods manufacture company, petrol & oil manufacturing company etc. Main purpose of process costing is to find out cost p.u. at every stage of manufacture & to value work in progress.

Process I A/c								
		Units	₹		Units	₹		
То	Opening WIP	xx	XX	By Normal Loss	xx	xx		
То	Raw Material Introduced	XX	xx	By Abnormal Loss	xx	xx		
То	Direct Labour		XX	By Output transferred to	xx	xx		
То	Direct Expenses		O xx	Process II A/c				
То	Factory Overheads		xx	By Closing WIP	××	xx		
То	Abnormal Gain	xx	xx					
		xx	xx		xx	xx		

Normal Loss: It is expected loss & not actual loss. It is calculated based on past experience.

It is unavoidable. Normal loss is always valued at scrap value.

Abnormal Loss: Abnormal loss arises whenever actual loss is more than normal loss.

Whenever there is abnormal loss actual output received will be less than normal

expected Output. Abnormal loss is always valued at cost price.

Abnormal Loss = Actual Loss - Normal Loss

Abnormal Gain: Abnormal gain arises whenever actual loss is less than normal loss. It

represents extra Output produced. Abnormal gain is always valued at cost price.

Abnormal Gain = Normal Loss - Actual Loss

Cost Per Unit = Total Expenses on Dr. Side - Scrap Value of Normal Loss

Expected Output (Input - Normal Loss)



WEIGHTED AVERAGE METHOD (WAM)

VIRSUS FIFO METHOD

Presumption: (1)

- FIFO presumes that opening W.I.P. is first processed further and forms part of (i) units completed.
- Weighted Average method makes no such presumptions and it only says that it (ii) forms part of the units completed + closing W.I.P.

Statement of Equivalent production: (2)

- Under FIFO, we break up the finished output in two parts, viz, opening stock (i) processed further and units completely processed because the underlying presumption is that opening stock is processed further.
- (ii) Under W.A.M. we write the finished output as it is without breaking it up because we do not know whether it forms part of finished output or closing W.I.P. In a way therefore whereas FIFO method gives us the equivalent output of this period, Weighted Average method gives the equivalent output at the end of the Enterprise period.

(3) Statement of cost per unit:

- Under FIFO method the cost of opening stock is directly to be charged to finished (i) output only and therefore we divide only current period's cost by current output.
- Under weighted Average method, we charge the cost at the end of the period, (ii) element wise (i.e. cost of opening W.I.P. + Current cost) to the output at the end of the period.

(4) Apportionment of cost:

- Under FIFO, in respect of finished output, we apportion the cost partly to (i) opening stock processed further and partly to units completely processed.
- (ii) Under WAM, since the finished output is not broken up in two part at all, the apportionment is to be made only to finished output.

(5) Factory cost of output:

Under FIFO, this is sum total of three different figures, viz, the cost of opening (i) stock, cost of opening stock processed further and cost of units completely processed. Accordingly, we put this working note only to get 3 figures from different places, so that the final figure can be calculated.

J.K. SHAH a Veranda Enterprise

Under WAM, since output is not broken up at all, we get total apportionment (ii) when we make normal apportionment and therefore this note is not at all required.

When to follow which method: (6)

- (i) The FIFO method requires the information about degrees of completion of opening W.I.P. and therefore whenever it is not given, it will fail and one has to follow WAM.
- WAM requires the information about the break up of opening stock valuation (ii) element wise and therefore whenever the break up is not given, the method would fail and one has to follow FIFO.
- If the degree of completion of opening stock as well as the break up of its (iii) valuation are given then, if the instruction is given, we accordingly select the methods and in the absence of instruction, as such we are free to follow any of the two methods though it is better to follow FIFO.

Common Areas: (7)

All other areas except those noted above are same. (For example, the treatment to be given to abnormal loss and gain, regardless of the method, would be the same.) randa

(8) Final Results:

The two methods would normally give different results except under the following situations where the two methods would give same result.

- (i) The cost per equivalent unit of each element last period and this period is same.
- (ii) There is no opening W.I.P.
- (iii) There is no new production in the current period.
- (iv) There is no closing WIP.
- (v) There is no finished output.

PROCESS ACCOUNT FOR PROCESS OTHER THAN PROCESS I

In such Problems, we have two types of materials. One is output of previous process (say cloth) and other is material used in this process (say colour). In such cases as regards degree of completion, a few things are very obvious and therefore no information would be given in the problem.

J.K. SHA a Veranda Enterprise

They are to be taken for granted. They are as given below:

- Closing Work-In-Progress always includes output of previous process completely (1) (cloth) and therefore degree of completion is always 100%. As regards materials used during the process the degree of completion could be anything between 0% to 99% and this information would always be given in the problem.
- (2) In respect of Abnormal Loss, the raw material that comes from the previous process is obviously completely lost and therefore the degree of completion is always 100%. Depending on the stage of rejection, the degree of completion of material used during the process could be anywhere between 0% to 99% and therefore information would be given.
- As regards Opening Stock processed further, the material that came from previous (3) process is completely there in the opening stock, and therefore there is no question of processing further. In other words degree of completion of further processing would be zero. In respect of other raw material, information would always be given. To conclude, the degree of completion of raw material of previous process is always 100% in respect of Abnormal Loss and closing work-in-progress and always 0% in respect of 2 condo Enterprise further processing of Opening Stock.

Normal Loss, Abnormal Loss, Abnormal Gain

Points to be Remembered

Normal Loss: (1)

- (i) This is not an output item and therefore it is not to be written in the statement of equivalent production.
- The scrap value that we credit to the process A/c has to be deducted, as a (ii) matter of principle, from prime cost. But conventionally, it is always deducted from material cost.
- (iii) Deducting scrap value from material cost implies that the scrap value pertains to each and every unit and further the entire scrap value pertains to the material cost.

Calculating of normal loss

Normal loss can be percentage of

(A) As a matter of policy:

It can be as percentage of input.

It can be as percentage of through - put

(Opening WIP + Units put in - Closing WIP)



(B) Random Methods:

(Instruction to be given in the question)

(i) Percentage of Opening units + units put in

(ii) Units put in - closing WIP

(iii) Percentage of Input

(iv) Percentage of opening units + units put in - closing WIP

(2) Abnormal Loss:

(i) This is as good as output item and therefore to be written in the statement of equivalent production.

 (ii) The degree of completion would be given in the exam question but, if not given then we have to put the presumption. As such any presumption would work through one may take 100% everywhere.

(3) Abnormal Gain:

(i) This is to be written in the statement of equivalent production but it is to be deducted from other output items.

(ii) Degree of completion of abnormal gain is always to be taken as 100%.

Veranda En



CLASSWORK SECTION

Question 1

Product X is obtained after it passes through three distinct processes. You are required to

prepare process accounts from the following information:

	Total	I	П		
Material	15,084	5,200	3,960	5,924	
Wages	18,000	4,000	6,000	8,000	
Production Overheads	18,000				

1,000 Units at ₹ 6/- unit were introduce in Process - I.

Production overheads are to be distributed at 100% of direct wages.

	Actual output	Normal loss	Value of scrap per unit	
Process – I	950 Units	5%	₹4	
Process – II	840 Units	10%	₹ 8	
Process - III	750 Units	15%	₹ 10	

Also prepare abnormal loss / gain accounts, as well as normal loss account.



Dr					Cr	
Particulars	Qty.	Amt.	Particulars	Qty.	Amt.	
Dr			®		Cr	
Particulars	Qty.	Amt.	Particulars	Qty.	Amt.	
			5/,9			
			ise			
			Serpin			
(Ente			
		F	Jo			
		19(0).				
	3	V				
Dr					Cr	
Particulars	Qty.	Amt.	Particulars	Qty.	Amt.	

Particulars	Qty.	Amt.	Particulars	Qty.	Amt.	



r					Cr
Particulars	Qty.	Amt.	Particulars	Qty.	Amt.
)r			B		Cr
Particulars	Qty.	Amt.	Particulars	Qty.	Amt.
		6			
			Storig		
			5 cntell		
			AQ L'		
			5		
	0				
	3	-			
)r					Cr
)r Particulars	Qty.	Amt.	Particulars	Qty.	Cr Amt.

Dr					Cr	
Particulars	Qty.	Amt.	Particulars	Qty.	Amt.	





Veranda Enterprise



J.K. SHAH C L A S S E S a Veranda Enterprise

Question 2

M J Pvt. Ltd. produces a product "SKY" which passes through two processes, viz. Process-A and Process-B. The details for the year ending 31st March are as follows:

I	and Process B. The details for the year enaling 51st March a	e us lottows.		_
I		Process A	Process B	
	40,000 units introduced at a cost of	₹ 3,60,000		
	Material Consumed	₹ 2,42,000	2,25,000	
	Direct wages	₹ 2,58,000	1,90,000	
	Manufacturing Expenses	₹ 1,96,000	1,23,720	
	Output in Units	37,000	27,000	
	Normal Wastage of Input	5%	10%	
	Scrap Value (per unit)	₹15	20	
	Selling Price (per unit)	₹ 37	61	
I		R		

Additional Information:

(a) 80% of the output of Process-A was passed on to the next process and the balance

was sold. The entire output of Process- B was sold.

- (b) Indirect expenses for the year was ₹ 4,48,080.
- (c) It is assumed that Process-A and Process-B are not responsibility centre.

Required:

- (i) Prepare Process-A and Process-B Account.
- (ii) Prepare Profit & Loss Account showing the net profit I net loss for the year.



Dr						Cr
	Particulars	Qty.	Amt.	Particulars	Qty.	Amt.
Dr				B		Cr
	Particulars	Qty.	Amt.	Particulars	Qty.	Amt.
				$\sim 2/9$		
				C ise		
				terpi		
				Ente		
				90		
			1970.			
		3	V			
				$\overline{}$		
			77			



Dr					Cr
Particulars	Qty.	Amt.	Particulars	Qty.	Amt.
	_				
	_				
Dr			B		Cr
Particulars	Qty.	Amt.	Particulars	Qty.	Amt.
Turticulurs	Qty.	Ant.	T di ticutur s	Qty.	
			G ise		
			e e l'O'		
			Ent		
			90		
		V			
)r					Cr

Dr

					CI	
Particulars	Qty.	Amt.	Particulars	Qty.	Amt.	



INTER CA. – COSTING

Particulars				
	Amount	Particulars	Amount	
	_			
	_			
	_			
		®		
		6 2/6		
		Strise		
		Enterpris		
		O. L.		
	, dane	7		
0	3			



The input to purifying process was 16,000kgs. of basic material purchased @ ₹ 1.20 per kg. Process wages amounted to ₹720 and overhead was applied @ 240% of the labour cost. Indirect materials of negligible weight were introduced into the process at a cost of ₹336. The actual output from the process weighed 15,000 kgs. The normal yield of the process is 92%. Any difference in weight between the input of basic material and output of purified material (product) is sold @ Rs. 0.50 per kg.

The process is operated under a licence which provides for the payment of royalty @Rs.

Veranda Enterprise

0.15 per kg. of the purified material produced.

Prepare :

- (i) Purifying Process Account
- (ii) Normal Wastage Account
- (iii) Abnormal Wastage/Yield Account
- (iv) Royalty Payable Account



	Dr					Cr	
	Particulars	Qty.	Amt.	Particulars	Qty.	Amt.	
_							
_							
_							
_							
_				8			
_	Dr					Cr	
_	Particulars	Qty.	Amt.	Particulars	Qty.	Amt.	
_							
_							
_				Grise			
_				erpi			
_				Elle			
_				20.			
_		6					
_		3					
	Dr	ï				Cr	

					CI	_
Particulars	Qty.	Amt.	Particulars	Qty.	Amt.	
		•	•	-		





Particulars	Amount	Particulars	Amount
i di dicutaro	Amount	i di ticului s	Amount
		®	
		0/9	
		Grise	
		Lorpi.	
		ENTE	
		0	
	1,100	G Enterprise	
 C			
	3		



Following information is available regarding Process A for the month of October:

- 1			
	Production Record:		
	Opening work-in progress	40,000 Units	
	(Material: 100% complete, 25% complete for labour & overheads)		
	Units Introduced	1,80,000 Units	
	Units Completed	1,50,000 Units	
	Units in-process on 31st October	70,000 Units	
	(Material: 100% complete, 50% complete for labour & overheads)		
	Cost Record:	(₹)	
	Opening Work-in-progress:		
	Material	1, 00,000	
	Labour	25,000	
	Overheads	45,000	
	Cost incurred during the month:	(₹)	
	Material	6, 60,000	
	Labour	5, 55,000	
	Overheads	9, 25,000	
	Ente		

Assure that FIFO method is used for W.I.P. inventory valuation.
Required:

(i)	Statement of Equivalent Production
(ii)	Statement showing Cost for each element
(iii)	Statement of apportionment of Cost
(iv)	Process- A Account.





		· · · · · · · · · · · · · · · · · · ·			Cr
Particulars	Qty.	Amt.	Particulars	Qty.	Amt.
			®		
				,	
		C			
			Serprise		
	0				
		84			



The following information relate to Process A:		_
Opening Work – in – Progress	8,000 units at ₹ 75,000	
Degree of Completion: Material	100%	
Labour and Overheads	60%	
Input 1,82,000 units at	7,37,500	
Wages paid	3,40,600	
Overheads paid	1,70,300	
Units scrapped	14,000	
Degree of Completion: Material	100%	
Wages and Overheads	80%	
Closing Work – in – Progress	18,000 Units	
Degree of Completion: Material	[®] 100%	
Wages and Overheads	70%	

- Units completed and transferred to next process 1,58,000 units -
- Normal loss 5% of total input & Scrap value is expected to be ₹ 5 per unit. Abnormal loss (if any) can be sold @ of ₹ 6/- per unit.

You are required to compute on the basis of FIFO maga

Equivalent Production (i)

(ii) Cost Per Unit

(iii) Value of Units transferred to next process & also prepare process & other accounts.





	04.1	Areat	Dortioulous	0+	Arest
Particulars	Qty.	Amt.	Particulars	Qty.	Amt.
			ß		
		Vera.	do Enterprise		



The following data pertains to process I for March of Beta Ltd.

Opening work-in-Process :1,500 Units at	₹ 15,000	
Degree of completion :		
Materials 100%		
Labour and overheads 33 ¹ / ₃ %		
Input of materials : 18,500 units at	₹ 52,000	
Direct labour	₹ 14,000	
Overheads	₹ 28,000	
Closing work-in-progress 5,000 units		
Degree of completion:		
Materials	90%	
Labour and overheads	30%	

- Normal process loss is 10% of total input (Opening work in progress units + units put in) _
- Scrap value ₹ 2 per unit. -
- Units transferred to the next process 15,000 units. _

You are required to prepare the process and other accounts.

You are required to pre	epare the p	rocess ana	other accounts.			
			- terpins			
Dr			Ente		Cr	
Particulars	Qty.	Amt.	Particulars	Qty.	Amt.	
		(19(a)				
	3	V				
	•			-	-	



data given below relate You are required to pre (a) An account for pro (b) An abnormal gain Transfer from process Transfer to process 4 Direct materials added Direct wages incurred Production overheads	e to pro epare : ocess 3 n or loss 2 d during in proc apport s in proc	s account. 10,800 Units 9,650 Units g process ess ioned to process cess of 10% of through-put	ty of proces	sses and the ₹ 7,980 ₹ 2,019 ₹ 2,829			
You are required to pre (a) An account for pro (b) An abnormal gain Transfer from process Transfer to process 4 Direct materials added Direct wages incurred Production overheads There is a normal loss All units scrapped can Opening work-in-proc Degree of completion	epare : ocess 3 or loss 2 d during in proc apport s in proc be sol	s account. 10,800 Units 9,650 Units g process ess ioned to process cess of 10% of through-put		₹ 2,019			
 (a) An account for pro (b) An abnormal gain Transfer from process Transfer to process 4 Direct materials added Direct wages incurred Production overheads There is a normal loss All units scrapped can Opening work-in-prod Degree of completion Closing work-in-process 	ocess 3 n or loss 2 d during in proc apport s in proc	s account. 10,800 Units 9,650 Units g process ess ioned to process cess of 10% of through-put		₹ 2,019			
 (b) An abnormal gain Transfer from process Transfer to process 4 Direct materials added Direct wages incurred Production overheads There is a normal loss All units scrapped can Opening work-in-process Degree of completion Closing work-in-process 	d during in proc apport s in proc	s account. 10,800 Units 9,650 Units g process ess ioned to process cess of 10% of through-put		₹ 2,019			
Transfer from process Transfer to process 4 Direct materials added Direct wages incurred Production overheads There is a normal loss All units scrapped can Opening work-in-proce Degree of completion	2 d during in proc apport s in proc n be sol	10,800 Units 9,650 Units g process ess ioned to process cess of 10% of through-put		₹ 2,019			
Transfer to process 4 Direct materials added Direct wages incurred Production overheads There is a normal loss All units scrapped can Opening work-in-proce Degree of completion	d during in proc apport s in proc n be sol	9,650 Units g process ess ioned to process cess of 10% of through-put		₹ 2,019			
Direct materials added Direct wages incurred Production overheads There is a normal loss All units scrapped can Opening work-in-prod Degree of completion	in proc apport s in proc n be sol	g process ess ioned to process cess of 10% of through-put					
Direct wages incurred Production overheads There is a normal loss All units scrapped can Opening work-in-proc Degree of completion	in proc apport s in proc n be sol	ess ioned to process cess of 10% of through-put					
Production overheads There is a normal loss All units scrapped can Opening work-in-prod Degree of completion Closing work-in-proce	apport s in proc n be sol	ioned to process cess of 10% of through-put		₹ 2,829			
There is a normal loss All units scrapped can Opening work-in-proc Degree of completion Closing work-in-proce	s in proo	cess of 10% of through-put					
All units scrapped can Opening work-in-proc Degree of completion Closing work-in-proce	n be sol	•		₹ 6,622			
Opening work-in-proc Degree of completion Closing work-in-proce		There is a normal loss in process of 10% of through-put					
Degree of completion Closing work-in-proce	cess :	d at Re. 0.20 each.					
Closing work-in-proce		1,200 units					
	:	Materials added in process	40%				
		Direct wages	60%				
		Production overheads	70%				
Degree of completion	ess :	1,000 Units					
	C :	Materials added in process	80%				
		Direct wages	40%				
	6	Production overheads	60%				
Units scrapped	:	1,350 units					
Degree of completion	:	Materials added in process	50%				
		Direct wages	40%				
		Production overheads	20%				



Dr					Cr	
Particulars	Qty.	Amt.	Particulars	Qty.	Amt.	
	+		®			
				6		
		C				
			19 mise			
			Senterr			
			70 EII			
		70,0	da Enterprise			
	-0-2					
	G					
		89				



ABC Limited manufactures a product 'ZX' by using the process namely RT. For the month

of May the following data are available: **Process RT** Material introduced (units) 16,000 Transfer to next process (units) 14,400 Work in process: At the beginning of the month (units) 4,000 (4/5 completed) At the end of the month (units) 3,000 (2/3 completed) **Cost records** Working in process at the beginning of the month Material ₹ 30,000 Conversion cost ₹ 29,200 **Cost during the month** : materials ₹ 1,20,000 **Conversion cost** ₹ 1,60,800

Normal spoiled units are 10% of good finished output transferred to next process.

Defects in these units are identified in their finished state. Material for the product is

put in the process at the beginning of the cycle of operation, whereas labour and other

indirect cost flow evenly over the year. It has no realizable value for spoiled units.

Required:

(i) Statement of equivalent production (Average cost method);

(ii) Statement of cost and distribution of cost;

(iii) Process account.



Dr					Cr	
Particulars	Qty.	Amt.	Particulars	Qty.	Amt.	
			B			
			0 2/9	7		
		F)		
			erior e			
			da Enterprise			
			90			
	1	12ran				
	2	Ver				
		91				



a Veranda Enterprise

Question 9

Following details are related to the work done in Process-I by XYZ Company during the

month of March:		
	(₹)	
Opening work-in process (2,000 units)		
Materials	80,000	
Labour	15,000	
Overheads	45,000	
Materials introduced in Process-I (38,000 units)	14, 80,000	
Direct Labour	3, 59,000	
Overheads	10, 77,000	
Units scrapped: 3,000 units	-	
Degree of completion:	-	
Materials	100%	
Labour and overheads	80%	
Closing work-in process: 2,000 units		
Degree of completion:	-	
Materials	100%	
Labour and overheads	80%	
Units finished and transferred to Process-II: 35,000 units		
Normal Loss:		
5% of total input including opening work-in-process.		
Scrapped units fetch ₹ 20 per piece.		

You are required to prepare:

- Statement of equivalent production (i) Statement of cost (ii)
- (iii) Statement of distribution cost, and
- (iv) Process-I Account, Normal Loss Account and Abnormal Loss Account.



Dr					Cr	
Particulars	Qty.	Amt.	Particulars	Qty.	Amt.	
			\otimes			
				¢		
				,		
		C				
			Sinise			
		Veran	do Entern			
			00			
	0					
			_			
		93				





Star Ltd. manufactures chemical solutions for the food processing industry. The manufacturing takes place in a number of processes and the company uses a FIFO process costing system to value work-in-process and finished goods. At the end of the last month, a fire occurred in the factory and destroyed some of the paper files containing records of the process operations for the month.

Star Ltd. needs your help to prepare the process accounts for the month during which the fire occurred. You have been able to gather some information about the month's operating activities but some of the information could not be retrieved due to the damage. The following information was salvaged:

- Opening work-in-process at the beginning of the month was 800 litres, 70% complete for labour and 60% complete for overheads. Opening work-in-process was valued at ₹ 26,640.
- Closing work-in-process at the end of the month was 160 litres, 30% complete for labour and 20% complete for overheads.
- Normal loss is 10% of input and total losses during the month were 1,800 litres partly due to the fire damage.
- Output sent to finished goods warehouse was 4,200 litres.
- Losses have a scrap value of ₹ 15 per litre.
- All raw materials are added at the commencement of the process.
- The cost per equivalent unit (litre) is ₹ 39 for the month made up as follows:

	(₹)	
Raw Material	23	
Labour	7	
Overheads	9	
	39	

Required:

(i) Calculate the quantity (in litres) of raw material inputs during the month.
(ii) Calculate the quantity (in litres) of normal loss expected from the process and the quantity (in litres) of abnormal loss / gain experienced in the month.
(iii) Calculate the values of raw material, labour and overheads added to the process

during the month.

(iv) Prepare process account for the month.



A Ltd. produces product 'AXE' which passes through two processes before it is completed and transferred to finished stock. The following data relate to October 20X4:

	Process – I	Process – II	Finished Stock	
	(₹)	(₹)	(₹)	
Opening stock	7,500	9,000	22,500	
Direct materials	15,000	15,750		
Direct wages	11,200	11,250		
Factory overheads	10,500	4,500		
Closing stock	3,700	4,500	11,250	
Inter-process profit included in opening		1,500	8,250	
stock		B		

Output of Process- I is transferred to Process- II at 25% profit on the transfer price.

Output of Process- II is transferred to finished stock at 20% profit on the transfer price. Stock in process is valued at prime cost. Finished stock is valued at the price at which it is received from process II. Sales during the period are ₹ 1,40,000.

Prepare Process cost accounts and finished goods account showing the profit element at each stage.



HOMEWORK SECTION

Question 1

From the following Information for the month ending October, 2013, prepare Process Cost accounts for Process III. Use First-in-fist-out (FIFO) method to value equivalent

production. Also prepare other accounts.

Direct materials added in Process III (Opening WIP)	2,000 units at ₹ 25,750	
Transfer from Process II	53000 units at ₹ 4,11,500	
Transferred to Process IV	48,000 units	
Closing stock of Process III	5,000 units	
Units scrapped	2,000 units	
Direct material added in Process III	₹ 1,97,600	
Direct wages	® ₹ 97,600	
Production Overheads	₹ 48,800	

Degree of completion:

	Opening	Closing	Scrap	
	stock	Stock		
Materials	80%	70%	100%	
Labour	60%	50%	70%	
Overheads	60%	50%	70%	
The normal loss in the process was E04 of	production and	d ceren was so	ld at ₹ 2 par unit	

The normal loss in the process was 5% of production and scrap was sold at ₹ 3 per unit.

Question 2

XP Ltd. furnishes you the following information relating to process II.

- Opening work-in-progress - NIL

- Units introduced 42,000 units @ ₹ 12				
Direct material (₹)	61,530			
Labour (₹)	88,820			
Overhead (₹)	1,76,400			
Normal loss in the process	2 % of input.			
Closing work-in-progress	1,200 units			
Degree of completion				
Materials	100%			
Labour	50%			
•	,			

J.K. SHAH CLASSES a Veranda Enterprise

INTER CA. – COSTING

		-
Overhead	40%	
Finished output	39,500 units	
Degree of completion of abnormal loss:		
Material	100%	
Labour	80%	
Overhead	60%	

- Units scraped as normal loss were sold at ₹ 4.50 per unit.

- All the units of abnormal loss were sold at ₹9 per unit.

Prepare:

- (a) Statement of equivalent production;
- (b) Statement showing the cost of finished goods, abnormal loss and closing work-in progress;
- (c) Process II account and abnormal loss account.

Question 3

A company produces a component, which passes through two processes. During the month of April materials for 40,000 components were put into Process I of which 30,000 were completed and transferred to Process II. Those not transferred to Process II were 100% complete as to materials cost and 50% complete as to labour and overheads cost. The Process I costs incurred were as follows:

Direct material	C Lidron	₹ 15,000
Direct wages	3	₹18,000
Factory overheads		₹ 12,000

Of those transferred to Process II, 28,000 units were completed and transferred to finished goods stores. There was a normal loss with no salvage value of 200 units in Process II. There were 1,800 units, remained unfinished in the process with 100% complete as to materials and 25% complete as regard to wages and overheads.

No further process material costs occur after introduction at the first process until the end of the second process, when protective packing is applied to the completed components.

The process and packing costs incurred at the end of the Process II were:

Packing materials	₹4,000	
Direct wages	₹ 3,500	
Factory overheads	₹ 4,500	

Required:

(i) Prepare Statement of Equivalent Production, Cost per unit and Process I A/c.

(ii) Prepare Statement of Equivalent Production, Cost per unit and Process II A/c.



IMPORTANT THEORY QUESTIONS FOR EXAMINATION FOR PROCESS COSTING

Question 1

Distinguish between job costing and process costing?

Answer

The main points, which distinguishes job costing and process costing are as below:						
	Job Costing	Process Costing				
(i)	A Job is carried out or a product is	The process of producing the product has a				
	produced by specific orders.	continuous flow and the product produced				
		is homogeneous.				
(ii)	Costs are determined for each job.	Costs are compiled on time basis i.e., for				
		production of a [®] given accounting period				
		for each process or department.				
(iii)	Each job is separate and independent	Products lose their individual identity as				
	of other jobs.	they are manufactured in a continuous				
		flow.				
(iv)	Each job or order has a number and	The unit cost of process is an average cost				
	costs are collected against the same	for the period.				
	job number	Yo .				
(v)	Costs are computed when a job is	Costs are calculated at the end of the cost				
	completed. The cost of a job may	period. The unit cost of a process may be				
	be determined by adding all costs	computed by dividing the total cost for the				
	against the job.	period by the output of the process during				
		that period.				
(vi)	As production is not continuous and	Process of production is usually				
	each job may be different, so more	standardized and is therefore, quite stable.				
	managerial attention is required for	Hence control here is comparatively easier				
	effective control.					

Question 2

Distinguish between Operating Costing and Operation Costing.

Answer

Operating Costing: It is a method of costing applied by undertakings which provide service rather than production of commodities. Like unit costing and process costing, operating



costing is thus a form of operation costing.

The emphasis under operating costing is on the ascertainment of cost of rendering services rather than on the cost of manufacturing a product. It is applied by transport companies, gas and water works, electricity supply companies, canteens, hospitals, theatres, school etc. Within an organisation itself certain departments too are known as service departments which provide ancillary services to the production departments. For example, maintenance department; power house; boiler house; canteen; hospital; internal transport.

Operation Costing: It represent a refinement of process costing. In this each operation instead of each process of stage of production is separately costed. This may offer better scope for control. At the end of each operation, the unit operation cost may be computed by dividing the total operation cost by total output.

Question 3

Write a short note on unit costing method for ascertaining product cost.

(November 1995, 6 Marks)

Answer

It is a form of process or operation costing. It is suitable where only one product or a few grades of the same product involving a single process or operation is produced. Under this system the expenditure is not analysed in as much detail as is necessary for job costing because the whole of the expenditure is normally incurred for only one type of product but where, however, articles produced vary in grades and sizes, it is necessary to analyse the appropriate charges for ascertaining the cost of articles. On dividing the total expenditure by the number of units produced, the cost per unit is ascertained. This system of costing is suitable for breweries, cement works etc.

In all these cases, unit cost of articles produced requires to be ascertained.

The cost sheets are prepared periodically and usually contain information on the under mentioned points :

- (i) Cost of materials consumed with details.
- (ii) Cost of labour with details.
- (iii) Work indirect expenses with details.
- (iv) Office and administrative expenses in lump-sum.
- (v) Abnormal losses and gains are separated and not mixed with costs.



"The value of scrap generated in a process should be credited to the process account." Do you agree with this statement? Give reasons.

(November 1995, 2 Marks)

Answer

This statement is not correct The value of scrap (as normal loss) received from its sale is credited to the process account. But the value of scrap received from its sale under abnormal conditions should be credited to Abnormal Loss Account.

Question 5

Explain normal wastage, abnormal wastage and abnormal gain and state, how they should be dealt with in process Cost Accounts.

(November 1998, 6 Marks)

Answer

Normal wastage: It is defined as the loss of material which is inherent in the nature of work. Such wastage can be estimated in advance on the basis of past experience or technical specifications. If the wastage is within the specified limit, it is considered as normal. Suppose a company states that the normal wastage in Process A will be 5% of input. In such a case wastage upto 5% of input will be considered as normal wastage of the process.

When the wastage fetches no value, the cost of normal wastage is absorbed by good production units of the process and the cost per unit of good production is increased accordingly. If the normal wastage realises some value, the value is credited to the process account to arrive at normal cost of normal output.

Abnormal wastage: It is defined as the wastage which is not inherent to manufacturing operations. This type of wastage may occur to the carelessness of workers, a bad plant, design etc. Such a wastage cannot be estimated in advance.

The units representing abnormal wastage are valued like good, units produced and debited to the separate account which is known as abnormal wastage account. If the abnormal wastage fetches some value, the same is credited to abnormal wastage account. The balance of abnormal wastage account i.e. difference between value of units representing abnormal wastage minus realisation value is transferred to Costing profit and loss account for .the year.



Abnormal gain: It is defined as unexpected gain in production under normal conditions. In other words, if the actual process waste is less than the estimated normal waste, the difference is considered as abnormal gain. Suppose, a Company states that 10% of its input will be normal loss of process A. If input of this company is 100 units then its normal output should be 90 units. If actual output is 95 units, then, 5 units will represent its abnormal gain! These units which represents abnormal gain are valued like normal output of the process. The concerned process account is debited with the quantity and value of abnormal gain. The abnormal gain account is credited with the figure of abnormal gain amount. Abnormal gain being the result of actual wastage, or loss being less than the normal. The scrap realisation shown against normal wastage gets reduced by the scrap value of abnormal gain. Consequently; there is an apparent loss by way of reduction in the scrap realisation attributable to abnormal effectives. This loss is set off against abnormal effectives by debiting, the account. The balance; of this account becomes abnormal gain and is transferred to; costing profit and loss account.

Veranda Enterprise



 \triangleright

JOINT PRODUCTS & BY PRODUCTS

THEORY SECTION

(1) MEANING:

There are so many products which emerge jointly and for which we incur common cost. The products which emerge jointly are all known as joint products. They are separated at a point known as Separation point or Split off point. Some of these products are then classified as Main Products & others as By-products. Main products are those products which are independently profitable and the sale price per unit is significantly more than proportionate common expenditure in the factory. The production manager tries his level best to get as much output of these products as possible. The By-products are those products which have insignificant sale value and it is less than proportionate common expenditure. Given a choice, he would never want to have this product. The common expenditure we incur is known as Joint Cost and in this chapter we need to know two things. viz. how to apportion the joint cost and the depth of processing of Joint Products.

(2) ACCOUNTING METHODS:

There are, in all, two accounting methods as explained below :

- (i) The total joint cost is apportioned to all the joint products including byproducts.
- (ii) The by-products are treated as scrap and the scrap value (sales value) of output of by-product is deducted from total joint cost and balance net joint cost is apportioned only to the main products.

J.K. SHAH C L A S S E S a Veranda Enterprise

- (3) METHODS OF APPORTIONMENT OF JOINT COST:
 - There are three methods in all as explained below:
 - OUTPUT / PHYSICAL MEASURE METHOD: Under this method, joint cost is charged to various products in the ratio of their output. In other words, the joint cost per unit of output that will be charged to various products would be the same.
 Suitability: If all the products are main products & sales prices are more or less same, then it would mean that various joint products are more or less identical and in such cases, they all can be treated on par. Only in such cases, this method has some justification.

Not Suitable: Whenever we have joint products, the sales prices of which are significantly different, there would be no justification in charging same cost to these different products.

- (2) Sales value (of output at separation / Split off point) method : Under this method, the Joint cost is apportioned to various products in the ratio of sales value of output of various products at separation point. In other words the product which has higher sales price will be made to bear more burden of cost per unit. This method is most reasonable since it charges more cost to the product which makes us incur more amount of cost. (i.e. more profitable products). If the choice is left to us, we must always use or follow this method only.
- (3) Net Relative sales value / net realisable value / notional sales value method: As already noted, given a choice, we always follow sales value method. But sometimes, the Joint products are either not marketable at split off point or they may be marketable but are not marketed by the company. In such cases, sales value of output at separation point would not be known and therefore the sales value method would fail.

Under this method, we first calculate notional sales value of the output of products by deducting specific expenses incurred after separation point from the final sales value and we apportion the Joint cost in the ratio of such sales value of the output of various joint products. Whenever sales value method fails, this is the next best method. It should be noted that if some products are sold at separation point and some are processed further then, we follow real sales value method for products which are sold at separation point and this notional sales value method is to be used in respect of the products for which, the sales value of which at separation point, cannot be known. **J.K. SHAH** C L A S S E S a Veranda Enterprise

(4) **DEPTH OF PROCESSING:**

Whenever we have the options of selling the product at separation point or processing it further, we should follow the following steps to decide the depth of processing.

- We should find out the sales value of the product at separation point and sales value if the product is processed further and then sold. The difference between these two is additional sales value that we will get, if the product is processed further. (Sales value of output of Ghee minus sales value of output of butter).
- We should now find out additional cost (variable and fixed both) that we would be incurring if and only if the product is processed further. In other words, the cost that will be incurred irrespective of whether the product is processed further or not must be ignored.
- (3) If the additional sales value (step1) is more than the additional cost (step 2), the product should be processed further. When additional cost exceeds additional sales value, the product should be sold at separation point.
- (4) The Joint Cost is incurred before the separation point and therefore we must never apportion the same while deciding the depth of processing.



J.K. SHAH C L A S S E S a Veranda Enterprise

(5) STANDARD PROFIT STATEMENT:

This chapter is part of Cost-Sheet and therefore it is possible that we may be asked to prepare Cost-Sheet or Profit Statement. All that this chapter teaches us is how to get factory cost of various products when common cost is incurred for the benefit of two or more products. Once that is done we get factory cost of each and every joint product and with the help of other cost information and by following usual principles, we can easily prepare Cost-Sheet or Profit Statement.

Usually, the joint cost we have to apportion and sales and other information's are given so that we get profit as balancing figure. However in general if all the items, except any one of them, are given then what is not given can be taken as balancing figure. In this chapter, joint cost can be the balancing figure.

The following standard statement can be used for this purpose, to have cost sheet for each product.

Manufacturing Cost	₹	
(a) Joint Cost	***	
(b) Separate Cost	***	
Factory Cost	***	
Add : Administrative Overheads	***	
Cost of Production	***	
Add / Less : Stock of finished goods	***	
Cost of goods sold	***	
Add : S & D Overheads **		
Administrative Overheads (General)		
Cost of Sales	***	
NET PROFIT	***	
Sales	***	

It should be noted that, upto the joint cost, the company will have to have a common cost sheet.



CLASSWORK SECTION

Question 1

A coke manufacturing company produces the following products by using 5,000 tons of

coal	@	₹1	,100	per	ton	into	α	common	process.
------	---	----	------	-----	-----	------	---	--------	----------

Coke	3,500 tons	
Tar	1,200 tons	
Sulphate of ammonia	52 tons	
Benzol	48 tons	

Apportion the joint cost amongst the products on the basis of the physical unit method.

Question 2

Find out the cost of joint products A and B using contribution margin method from the following data:

Veranda Enterprise

Sales

A : 100 kg @ ₹ 60 per kg.

B : 120 kg @ ₹ 30 per kg.

Joint costs

Marginal cost ₹ 4,400 (

Fixed cost ₹ 3,900

Question 3

Inorganic Chemicals purchases salt and processes it into more refined products such as Caustic Soda, Chlorine and PVC. In the month of July, Inorganic Chemicals purchased Salt for ₹ 40,000. Conversion cost of ₹ 60,000 were incurred upto the split off point, at which time two saleable products were produced. Chlorine can be further processed into PVC. The July production and sales information is as follows:

	Production	Sales Quantity	Selling price per	
	(in ton)	(in ton)	ton (₹)	
Caustic Soda	1,200	1,200	50	
Chlorine	800	-	_	
PVC	500	500	200	

All 800 tons of Chlorine were further processed, at an incremental cost of ₹ 20,000 to yield 500 tons of PVC. There was no beginning or ending inventories of Caustic Soda, Chlorine or PVC in July.



There is active market for Chlorine. Inorganic Chemicals could have sold all its July production of Chlorine at ₹ 75 per ton.

Required:

- (i) To calculate how joint cost of ₹ 1,00,000 would be apportioned between Caustic Soda and Chlorine under each of following methods:
 - (a) sales value at split- off point ;
 - (b) physical unit method, and
 - (c) estimated net realisable value.
- (ii) Lifetime Swimming Pool Products offers to purchase 800 tons of Chlorine in August at ₹ 75 per ton. This sale of Chlorine would mean that no PVC would be produced in August. How the acceptance of this offer for the month of August would affect operating income ?

Question 4

A company's plant processes 1,50,000 kg. of raw material in a month to produce two products, viz, 'P' and 'Q'. The cost of raw material is ₹ 12 per kg. The processing costs per month are:

		(₹)	
	Direct Materials	90,000	
	Direct Wages	1,20,000	
	Variable Overheads	1,00,000	
	Fixed Overheads	1,00,000	
-			

The loss in process is 5% of input and the output ratio of P and Q which emerge Simultaneously is 1:2. The selling prices of the two products at the point of split off are: P ₹ 12 per kg. and Q ₹ 20 per kg. A proposal is available to process P further by mixing it with other purchased materials. The entire current output of the plant can be so processed further to obtain a new product 'S'. The price per kg. of S is ₹ 15 and each kg of output of S will require one kilogram of input P. The cost of processing of P into S (including other materials) is ₹ 1,85,000 per month.

You are required to prepare a statement showing the monthly profitability based both on the existing manufacturing operations and on further processing.

Will you recommend further processing?

J.K. SHAH CLASSES a Veranda Enterprise

Question 5

Sun-moon Ltd. produces and sells the following products:

_			J		
	Products	Units	Selling price at	Selling price after	
			split-off point (₹)	further processing (₹)	
	А	2,00,000	17	25	
	В	30,000	13	17	
	С	25,000	8	12	
	D	20,000	10		
	Е	75,000	14	20	
1					

Raw material costs ₹ 35,90,000 and other manufacturing expenses cost ₹ 5,47,000 in the manufacturing process which are absorbed on the products on the basis of their 'Net realisable value'. The further processing costs of A, B, C and E are ₹12,50,000; ₹ 1,50,000; ₹ 50,000 and ₹ 1,50,000 respectively. Fixed costs are ₹ 4,73,000.

You are required to prepare the following in respect of the coming year:

- (i) Statement showing income forecast of the company assuming that none of its products are to be further processed.
- (ii) Statement showing income forecast of the company assuming that products A, B, C and E are to be processed further.
- (iii) Can you suggest any other production plan whereby the company can maximise its profits? If yes, then submit a statement showing income forecast arising out of adoption of that plan.

Question 6

A factory is engaged in the production of a chemical BOMEX and in the course of its manufacture, a by-product BRUCIL is produced, which after further processing has a commercial value. For the month of April 2005, the following are the summarised cost data :-

	Joint Expenses	Separate	Separate	
		Expenses	Expenses	
		BOMEX	BRUCIL	
	Rs.	Rs.	Rs.	
Materials	1,00,000	6,000	4,000	
Labour	50,000	20,000	18,000	
Overheads	30,000	10,000	6,000	
Total	1,80,000	36,000	28,000	



Selling Price per unit		98	34	
Estimated profit per				
unit on sale of BRUCIL			4	
		UNITS	UNITS	
No. of units produced		2,000	2,000	
The factory uses reverse cost metho	od of accounting	for by-products	whereby the sal	.es
value of by-products after deductio	n of the estimate	ed profit, post se	paration costs a	nd
selling and distribution expenses r	elating to the b	y-products is cr	edited to the joi	int
process cost account.				
You are required to prepare stateme	nts showing:			
(i) The joint cost allocable to BON	1EX			
(ii) The product-wise and overall p	profitability of the	e factory for Apri	l 2005.	
		B		
Question 7				
A Chemical Company carries on proc	luction operation	in two processes	s. The material fi	rst
pass through Process I, where Produ	uct 'A' is produce	d. Following dat	a are given for t	he
month just ended:		ise		
Material input quantity		erpris	2,00,000 k	g.
Opening work-in-progress quantity	E			
(Material 100% and conversion 50%	6 complete)		40,000 k	ĸg
Work completed quantity	gan		1,60,000 k	(g
Closing work-in-progress quantity				
(Material 100% and conversion two	-third complete)		30,000 k	g.
Material input cost			₹ 75,00	0
Processing cost			₹ 1,02,00	0
Opening work-in-progress cost				
Material cost			₹ 20,00	0
Processing cost			₹ 12,00	0
Normal process loss in quantity may	y be assumed to	be 20% of mater	rial input. It has	no

realisable value.

Any quantity of Product 'A' can be sold for ₹ 1.60 per kg.

Alternatively, it can be transferred to Process II for further processing and then sold as Product 'AX' for ₹ 2 per kg. Further materials are added in Process II, which yield two kg. of product 'AX' for every kg. of Product 'A' of Process I.

Of the 1,60,000 kg. per month of work completed in Process I, 40,000 kg. are sold as Product 'A' and 1,20,000 kg. are passed through Process II for sale as Product 'AX'. Process



II has facilities to handle upto 1,60,000 kg. of Product 'A' per month, if required.

The monthly costs incurred in Process II (other than the cost of Product 'A') are:

	1,20,000 kg. of	1,60,000 kg. of	
	Product 'A' input (₹)	Product 'A' input (₹)	
Materials Cost	1,32,000	1,76,000	
Processing Costs	1,20,000	1,40,000	

Required:

- (i) Determine, using the weighted average cost method, the cost per kg. of Product 'A' in Process I and value of both work completed and closing work-in-progress for the month just ended.
- (ii) Is it worthwhile processing 1,20,000 kg. of Product 'A' further?
- (iii) Calculate the minimum acceptable selling price per kg., if a potential buyer could be found for additional output of Product 'AX' that could be produced with the remaining Product 'A' quantity.

Question 8

A company produces two joint product X and Y from the same basic materials. The processing is completed in three departments.

Materials are mixed in Department I. At the end of this process X and Y get separated. After separation X is completed in the Department II and Y is finished in Department III. During a period 2,00,000 kg. of raw material were processed in Department I, at a total cost of ₹8,75,000, and the resultant 60% becomes X and 30% becomes Y and 10% normally lost in processing.

In Department II, 1/6th of the quantity received from Department I is lost in processing. X is further processed in Department II at a cost of ₹ 1,80,000.

In Department III, further new material is added to the material received from Department

I and weight mixture is doubled, there is no quantity loss in the department. Further processing cost (with material cost) in Department III is ₹ 1,50,000.

The details of sales during the year are:

	Products	Product X	Product Y	
1	Quantity sold (kg.)	90,000	1,15,000	
	Sales price per kg (₹)	10	4	

There were no opening stocks. If these products sold at split-off-point, the selling price of X and Y would be ₹ 8 and ₹ 4 per kg respectively.





J.K. SHAH CLASSES a Veranda Enterprise

Required:

- Prepare a statement showing the apportionment of joint cost to X and Y in proportion of sales value at split off point.
- Prepare a statement showing the cost per kg of each product indicating joint cost, processing cost and total cost separately.
- (iii) Prepare a statement showing the product wise profit for the year.
- (iv) On the basis of profits before and after further processing of product X and Y, give your comment that products should be further processed or not.

Question 9

Pokemon Chocolates manufactures and distributes chocolate products. It purchases Cocoa beans and processes them into two intermediate products:

Chocolate powder liquor base and Milk-chocolate liquor base

These two intermediate products become separately identifiable at a single split off point.

Every 500 pounds of cocoa beans yields 20 gallons of chocolate – powder liquor base and 30 gallons of milk-chocolate liquor base.

The chocolate powder liquor base is further processed into chocolate powder. Every 20 gallons of chocolate-powder liquor base yields 200 pounds of chocolate powder. The milk chocolate liquor base is further processed into milk-chocolate. Every 30 gallons of milk-chocolate liquor base yields 340 pounds of milk chocolate.

Production and sales data for October are:

Cocoa beans processed

7,500 pounds

Costs of processing Cocoa beans to split off point ₹7,12,500

(including purchase of beans)

Products	Production	Sales	Selling price	
Chocolate powder	3,000 pounds	3,000 pounds	₹ 190 per pound	
Milk chocolate	5,100 Pounds	5,100 Pounds	₹ 237.50 per pound	

In October, separable costs of processing chocolate-powder liquor into chocolate powder are ₹ 3,02,812.50 and separable costs of processing milk-chocolate liquor base into milk-chocolate are ₹ 6,23,437.50.

Pokemon fully processes both of its intermediate products into chocolate powder or milkchocolate.

There is an active market for these intermediate products.

In October, Pokemon could have sold the chocolate powder liquor base for ₹ 997.50 a gallon and the milk-chocolate liquor base for ₹ 1,235 a gallon.

〔111 〕

J.K. SH a Veranda Enterprise

Required:

Calculate how the joint cost of ₹ 7,12,500 would be allocated between the chocolate (i)

powder and milk-chocolate liquor bases under the following methods:

- Sales value at split off point (a)
- (b) Estimated net realisable value, (NRV) and
- (c) Constant gross-margin percentage NRV.

Question 10

ABC Ltd. operates a simple chemical process to convert a single material into three separate items, referred to here as X, Y and Z. All three end products are separated simultaneously at a single split-off point.

Product X and Y are ready for sale immediately upon split off without further processing

or any other additional costs. Product Z, however, is processed further before being sold.

There is no available market price for Z at the split-off point.

The selling prices quoted here are expected to remain the same in the coming year.

During the year the selling prices of the items and the total amounts sold were: Enterprise

X – 186 tons sold for ₹ 1,500 per ton

Y – 527 tons sold for ₹ 1,125 per ton

Z – 736 tons sold for ₹ 750 per ton

The total joint manufacturing costs for the year were ₹ 6,25,000. An additional ₹ 3,10,000 was spent to finish product Z.

There were no opening inventories of X, Y or Z At the end of the year, the following

inventories of complete units were on hand:

- X 180 tons
- Y 60 Tons
- Ζ 25 tons

There was no opening or closing work-in-progress.

Required:

Compute the cost of inventories of X, Y and Z for Balance Sheet purposes and cost of

goods sold for income statement purpose at the end of the year using:

Constant gross-margin percentage NRV method of joint-cost allocation.



HOMEWORK SECTION

Question 1

Find out the cost of joint products A, B and C using average unit cost method from the

following data:

(a) Pre-separation Joint Cost ₹ 60,000

(b) Production data:

(10)		
Products	Units produced	
A	500	
В	200	
С	300	
	1,000	
		R

Question 2

ABC Ltd. operates a simple chemical process to convert a single material into three separate items, referred to here as X, Y and Z. All three end products are separated simultaneously at a single split-off point.

Product X and Y are ready for sale immediately upon split off without further processing or any other additional costs. Product Z, however, is processed further before being sold. There is no available market price for Z at the split-off point.

The selling prices quoted here are expected to remain the same in the coming year. During the year the selling prices of the items and the total amounts sold were:

X – 186 tons sold for ₹ 1,500 per ton

Y – 527 tons sold for ₹ 1,125 per ton

Z – 736 tons sold for ₹ 750 per ton

The total joint manufacturing costs for the year were ₹ 6,25,000. An additional ₹ 3,10,000

was spent to finish product Z.

There were no opening inventories of X, Y or Z At the end of the year, the following inventories of complete units were on hand:

X 180 tons

Y 60 Tons

Z 25 tons

There was no opening or closing work-in-progress.



a Veranda Enterprise **Required:** (i) Compute the cost of inventories of X, Y and Z for Balance Sheet purposes and cost of goods sold for income statement purpose at the end of the year using: Net realizable value (NRV) method of joint cost allocation (ii) Calculate the gross-margin percentages for X, Y and Z. **Question 3** In a chemical manufacturing company, three products A, B and C emerge at a single split off stage in department P. Product A is further processed in department Q, product B in department R and product C in department S. There is no loss in further Processing of any of the three products. The cost data for a month are as under: Cost of raw materials introduced in department P ₹ 12,68,800 **Direct Wages** Department (₹) Ρ 3,84,000 96,000 Q R 64,000 S 36,000 Factory overheads of ₹ 4,64,000 are to be apportioned to the departments on direct wage basis. During the month under reference, the company sold all three products after processing them further as under: Products В С Α Output sold (kg.) 44.000 40,000 20,000 32 24 16 Selling Price per kg. (₹) There is no opening or closing stocks. If these products were sold at the split off stage, that is, without further processing, the selling prices would have been ₹ 20, ₹ 22 and ₹ 10 each per kg respectively for A, B and C. **Required:** (i) Prepare a statement showing the apportionment of joint costs to joint products. (ii) Present a statement showing product-wise and total profit for the month under reference as per the company's current processing policy. (iii) What processing decision should have been taken to improve the profitability of the company? (iv) Calculate the product-wise and total profit arising from your recommendation in (iii) above.

J.K. SH

〔114 〕



Question 4

SV chemicals Limited processes 9,00,000 kgs. of raw material in a month purchased at ₹ 95 per kg in department X. The input output ratio of department X is 100 : 90. Processing of the material results in two joint products being produced 'P1' and 'P2' in the ratio of 60 : 40.

Product 'P1' can be sold at split off stage or can be further processed in department Y and sold as a new product 'YP1'. The input output ratio of department Y is 100 : 95. Department Y is utilized only for further processing of product 'P1' to product 'YP1'. Individual departmental expenses are as follows:

	Dept. X (₹ lakhs)	Dept. Y (₹ lakhs)	
Direct Materials	95.00	14.00	
Direct Wages	80.00	27.00	
Variable Overheads	100.00	35.00	
Fixed Overheads	75.00	52.00	
Total	350.00	128.00	

Further, selling expenses to be incurred on three products are:

Particulars	Amount (₹ in lakhs)	ise
Product 'P1'	28.38	
Product 'P2'	25.00	
Product 'YP1'	19.00	

Selling price of the products 'P1' and 'P2' at split off point is ₹ 110 per kg and ₹ 325 per kg respectively. Selling price of new product 'YP1' is ₹ 150 per kg.

You are required to:

- Prepare a statement showing apportionment of joint costs, in the ratio of value of sales, net of selling expenses.
- (ii) Statement showing profitability at split off point.
- (iii) Statement of profitability of 'YP1'.
- (iv) Would you recommend further processing of P1?

Question 5

Refer Question 9 of Classwork Section. Now Solve following additional required parts.

- (i) What is the gross-margin percentage of the chocolate powder and milk-chocolate under each of the methods in requirements (i) above?
- (ii) Could Pokemon have increased its operating income by a change in its decision to fully process both of its intermediate products? Show your computations.



IMPORTANT THEORY QUESTIONS FOR EXAMINATION

Question 1

How would you account for by-product in cost accounting:

- (i) When they are of small total value.
- (ii) When they are of considerable total value.
- (iii) When they require further processing.

Answer

Treatment of By-product in Cost Accounting:

- (i) When they are of small total value : If the amount realised from the sale of by-product is small, it may be dealt in any one of the following two ways:
 - The sale value of the by-product may be credited to the Profit and Loss Account and no credit be given in the cost accounts. The credit to the Profit and Loss Account here is treated either as miscellaneous income or as additional sales revenue.
 - (2) The sale proceeds of the by-product may be treated as deductions from the total costs. The sale proceeds in fact should be deducted either from the production cost or from the cost of sales.
- (ii) When they are of considerable total value: In this case by-products may be regarded as joint products. To determine exact cost of by-products the costs incurred upto the point of separation, should be apportioned over by-products and joint products by using a logical basis. In this case, the joint costs may be divided over joint products and by-products by using physical unit method (at the point of split off) or ultimate selling price (if sold).
- (iii) When they require further processing: In this case, the net realisable value of the byproduct at the split-off point may be arrived at by subtracting the further processing cost from the realisable value of by-products.



Question 2

Distinguish between Joint Product and By Product

Answer

Joint-product and By-product: Joint products and by-products arise from many industrial processes wherein, from a set of common inputs, two or more products of varying importance are obtained. For example, when hydrogenated oil is processed, along with oil, oxygen gas is also produced molasses is produced along with sugar automatically. Some of the products are not of much importance from the sales-value point of view, like molasses in the case of sugar, but in some cases the products are all of importance. Usually, the term by-product is used in the former case and joint products in the other case. One can see that distinction between joint products and by-products turns on their relative importance which sometimes makes it difficult to make a distinction. However, one point to keep note of it is that, usually, in the case of joint products further processing is required, after initial common process, before the products are sold.

Thus joint products 'represent two or more products separated in the course of the same processing operations, usually requiring further processing, each product being in such proportion that no single product can be designated as a major product.'

By-products may be defined as any saleable or usual value incidentally produced in addition to the product.' Sometimes the word wastage or even loss is used to denote what is really a by-product. For example, in a thermal power plant, ash will remain when coal is used up. In a place where good deal of construction activity is going on, the ash will have a market-it is a case of by-product even if it is termed as wastage.





⊲`

Ø

 \triangleright

COST ACCOUNTING SYSTEM

THEORY SECTION

INTEGRAL & NON – INTEGRAL ACCOUNTS

(I) GENERAL - Under integral accounting system, only one set of books of accounts is prepared and the accounts are written in such a manner that due justice is done to all the Cost Accounting and financial Accounting principles. The accounts to be opened would depend on ultimate outcome expected and ultimate outcome of integral accounting system is the cost sheet for cost accountant and profit and loss A/c and balance sheet for financial accountant.

Under non-integral accounting system, two different sets of books are maintained, one for financial and other for cost accounting purposes. Since we are concerned only with cost accounting under this system, in the problem on non-integral accounting, we only need to know how the accounts are to be written for cost accounting purposes.

(II) NON-INTEGRAL ACCOUNTING SYSTEM :

(1) Necessary accounts to be opened:

(a) GENERAL LEDGER ADJUSTMENT A/C OR COST LEDGER CONTROL A/C:

This is practically a dummy A/c and is to be used where one of the two parts of the journal is a cost sheet item and the other is a Balance Sheet item. Since Balance Sheet items have no place in our system, the Balance Sheet part of the Journal, whether debit or credit, is to be replaced by this account. If both the parts of the journal are balance sheet items or both the parts are cost sheet items, then naturally this account has no use.

(b) STORES LEDGER CONTROL A/C.

This is in respect of raw material when raw material is purchased, this account is debited and when raw material is issued to the production department, it is credited to this a/c and debited to Work-in-progress a/c. The material issued for repairs and maintenance is also credited to this



account and debited to factory overheads account. Likewise, abnormal loss of material is credited to this account and debited to costing profit and loss A/c.

(c) WORK-IN-PROGRESS LEDGER CONTROL A/C:

On the debit side of this A/c, we write opening balance and factory cost incurred. On the credit side, factory cost of production completed is transferred to finished goods ledger control a/c and balance is closing stock. Also, if there is some abnormal loss, the factory cost of abnormal loss (Prime cost and Factory overheads) is credited to this A/c and debited to abnormal loss A/c and similarly, abnormal gain is debited to this a/c and credited to abnormal gain a/c.

(d) FINISHED GOODS LEDGER CONTROL A/C:

On the debit side of this A/c, we write opening stock of finished goods, factory cost of production completed and transferred to warehouse and administration overheads. On the credit side, the production cost of goods sold is transferred to cost of sales a/c and the balance is closing stock of finished goods.

(e) WAGE CONTROL A/C:

On the debit side of this a/c, we write the wages incurred, whether direct or indirect. On the credit side, the indirect wages could be factory, administration or S & D overheads and depending on that, we transfer them to Factory overheads Control A/c, administration Overheads Control A/c or S & D overheads Control A/c. Direct wages are transferred to Work-in-progress account. It is also possible (in fact, better) to transfer to this account, only direct wages and to transfer indirect wages directly from GLA A/c to respective overheads accounts.

- (f) Factory overheads Control A/c.
- (g) Administrative Overheads Control A/c.
- (h) Selling and Distribution overheads Control A/c.

On the Debit side of each of these accounts, we write the amount actually spent.

The factory overheads, to the extent recovered, are transferred to Work-

in-progress Ledger Control A/c. The administrative overheads are similarly

transferred to Finished Goods ledger control A/c and S & D Overheads are transferred to cost of sales a/c.

As regards the difference between the amount spent and recovered,





	if there is some instruction, direct or indirect, it should be followed. In
	the absence thereof, there are two alternatives. One is to transfer the
	difference to Costing Profit & Loss A/c and the other is to carry it forward
	by showing the difference as closing balance. It is also possible to follow
	supplementary rate system.
	If opening trail balance is given and such items do appear in it then that
	means the company follows the policy of carrying forward the difference
	to the next period. If they do not appear in the opening trial balance
	then, in the absence of information to the contrary, these A/c's should be
	closed by transferring the difference to Costing Profit & Loss A/c. If the
	supplementary system is to be followed, then, the difference should be
	transferred to the same account to which absorption is transfered.
(i)	COST OF SALES A/C:
	On the debit side of this A/c, we write production cost of goods sold (which
	is transferred from finished goods ledger control α/c) and Selling and
	Distribution overheads. The total being cost of sales, we transfer it to
	Costing Profit and Loss A/c.
(j)	SALES A/C:
	On the credit side of this a/c, we write the amount of sales by debiting
	General ledger Adjustment A/c and we close this A/c by transferring sales
	to costing Profit and Loss A/c.
(k)	ABNORMAL LOSS / GAIN A/C:
	These are the a/c's for recording the transactions of abnormal nature and
	we close these a/c's by transferring the balance to profit and Loss A/c.
(1)	COSTING PROFIT AND LOSS A/C:
	On the debit side of this A/c, we write the cost of sales and abnormal
	losses and on the credit side sales and abnormal gain. Based on the policy
	as regards overheads, the under / over absorption may also be written on
	the debit side or as the case may be on credit side. We close this a/c by
	transferring the profit (loss) to General Ledger adjustment A/c.
(2)	TRIAL BALANCE:
	Obviously, the closing balances would be inventory accounts General
	Ledger Adjustment accounts and Overhead A/c's (If the policy is to carry
	forward the difference).



(III) INTEGRAL ACCOUNTING SYSTEM :

Here, the balance sheet is also required and therefore General Ledger adjustment account (dummy A/c) obliviously has no place. If there are some items of financial nature (Income Tax, Fine Penalty etc.), then after preparing costing profit & loss A/c, we prepare Profit & Loss A/c and we write all the items of Financial nature in the profit and loss A/c. In that case, the net profit that we get in Costing Profit & Loss A/c is transferred to this Profit and Loss A/c. Final Net profit is then to be transferred to Reserve and Surplus A/c.

As regards overheads, the under or over-recovery of overheads is to be transferred to be adjusted in current year only. Then, there are as many more accounts as the number of balance sheet items in the problem. We give very normal two effects to every transaction and then close all the accounts. Finally, we prepare trial balance or, as the case may be, the balance sheet.

Treatment of Over -	OR	Under Abso	rption of	
		5/,9		
		ise ise		
If instructions are given		If instruction	n are NOT given	
	9	nte		
If instructions are given	- <u>do</u>	Check openi	ng Trial Balance	
	0,			
3		Check whet	her Balance of	
		Overheads	s Accounts are	
		apr	pearing	
		YES	NO	
		Company is	Company is	
	fo	llowing carry	following Writing	
	fo	rward Option	OFF Option	
	(121)			



RECONCILIATION STATEMENT

In a non-integral system of accounting, where costing & financial books are kept separate, there will be two profit figures emerging from each set of accounts. Every company would like to know why there is difference in the two profit figures. The difference could be due to:

- 1. Expenses or incomes recorded only in Financial Accounting.
- 2. Notional Expenses recorded only in Cost Accounting.
- 3. Difference in the valuation of stock.
 - Here the difference is due to either valuation difference (in one set of books the accountant might follow FIFO and in the other the other accountant might follow LIFO) or principle difference (which happens only in case of finished goods).
- 4. Under or over absorption of overheads.
 - In costing we generally follow absorption costing where absorption rate is found out at the beginning of the year, which is Budgeted overheads/Budgeted level of activity. This absorption rate is applied during the year to get absorbed overheads. In financial accounts we generally write down actual overheads.





CLASSWORK SECTION

SECTION A : INTEGRAL & NON – INTEGRAL ACCOUNTS

Question 1

On 31st March the following balances were extracted from the books of the Supreme

Manufacturing Company:

	Dr. (₹)	Cr. (₹)	
Stores Ledger Control A/c	35,000		
Work-in-Process Control A/c	38,000		
Finished Goods Control A/c	25,000		
Cost Ledger Control A/c		98,000	
	98,000	98,000	
(R)			

The following transactions took place in April :

	(₹)	
Raw Materials		
- Purchased	95,000	
- Returned to suppliers	3,000	
- Issued to production	98,000	
- Returned to stores	3,000	
Productive wages	40,000	
Indirect wages	25,000	
Factory overhead expenses incurred	50,000	
Selling and Administrative expenses	40,000	
Cost of finished goods transferred to warehouse	2,13,000	
Cost of Goods sold	2,10,000	
Sales	3,00,000	
		-

Factory overheads are applied to production at 150% of direct wages, any under/over absorbed overhead being carried forward for adjustment in the subsequent months. All administrative and selling expenses are treated as period costs and charged off to the Profit and Loss Account of the month in which they are incurred.

Show the following Accounts:

- (a) Cost Ledger Control A/c
- (b) Stores Ledger Control A/c
- (c) Work-in-Process Control A/c
- 123





J .	K. SHAH [®]
C L a	ASSES INTER CA
(d)	Finished Goods Stock Control A/c
(e)	Factory Overhead Control A/c
(f)	Costing Profit and Loss A/c
(g)	Trial Balance as at 30th April, 20X3.
	8
	92:
	S orpris
	S Enterp
	da
	, ld(di
	310





Particulars	Amount	Particulars	Amount	
		ß		

Particulars	Amount	Particulars	Amount	
		5/, 9		
		ise		
		e sorpris		
		Ente		
		go .		
	3			

Particulars	Amount	Particulars	Amount	



Particulars	Amount	Particulars	Amount	
		ß		

-#					
	Particulars	Amount	Particulars	Amount	
			ise		
			Ente		
			90		
		19(0,			
		3			

	Particulars	Amount	Particulars	Amount	
1		0			



ľ	Particulars	Amount	Particulars	Amount	

Particulars	Amount	Particulars	Amount	
		ise ise		
		sorphi		
		Ente		
		90		
	19101			
	3			

Particulars	Amount	Particulars	Amount	



Particulars	Amount	Particulars	Amount	
		ß		-

Particulars	Amount	Particulars	Amount	
		0 7/9		
		ice		
		Sorpris		
		ENte		
		90		
1.	19:01			
	3			

Particulars	Amount	Particulars	Amount	





Question 2

Acme Manufacturing Co. Ltd. opens the costing records, with the balances as on 1st July,

20X2 as follows: (₹) (₹) 1,24,000 Material Control A/c Work-in-Process Control A/c 62,500 Finished Goods Control A/c 1,24,000 Production Overhead Control A/c 8,400 Administrative Overhead Control A/c 12,000 Selling & Distribution Overhead Control A/c 6,250 Cost Ledger Control A/c 3,13,150 3,25,150 3,25,150

The following are the transactions for the quarter ended 30th September 2012:

		(₹)					
	Materials purchased	4,80,100					
	Materials issued to jobs	4,77,400					
	Materials to works maintenance	41,200					
	Materials to administration office	3,400					
	Materials to selling department	7,200					
	Wages direct	1,49,300					
	Wages indirect	65,000					
	Transportation for indirect materials	8,400					
	Production overheads	2,42,250					
	Absorbed production overheads	3,59,100					
	Administration overheads	74,000					
	Administration allocation to production	52,900					
	Administration allocation to sales	14,800					
	Sales overheads	64,200					
	Sales overheads absorbed	82,000					
	Finished goods produced	9,58,400					
	Finished goods sold	9,77,300					
	Sales realisation	14,43,000					
	Make up the various accounts as you envisage in the Cost Ledger and pre	Make up the various accounts as you envisage in the Cost Ledger and prepare a Trial					
Ī							

Balance as at 30th September, 20X2.



Particulars	Amount	Particulars	Amount	

Particulars	Amount	Particulars	Amount	
		ise		
		storphi		
		Ente		
		00		
	19(0)			
	3			

Particulars	Amount	Particulars	Amount	





	Particulars	Amount	Particulars	Amount	
1					

T	Particulars	Amount	Particulars	Amount	
			ise		
T			serphi		
I			Ente		
I			00		
I		19(0)			
I		3			
1					

Particulars	Amount	Particulars	Amount	
			0	





Particulars	Amount	Particulars	Amount	

	Particulars	Amount	Particulars	Amount	
			ise		
			e long		
			Ente		
			90		
		19(O.			
		3			

Particulars	Amount	Particulars	Amount	



Particulars	Amount	Particulars	Amount	

	Particulars	Amount	Particulars	Amount	
			ise		
			erpin		
			Ente		
			9.0		
		3			

Particulars	Amount	Particulars	Amount	





Question 3

A company operates on historic job cost accounting system, which is not integrated with the financial accounts. At the beginning of a month, the opening balances in cost ledger were:

mancial accounts. At the beginning of a month, the opening balances	III COSt LE	uger were.	
		₹ (in lakhs)	
Stores Ledger Control Account		80	
Work-in-Process Control Account		20	
Finished Goods Control Account		430	
Building Construction Account		10	
Cost Ledger Control Account		540	
During the month, the following transaction took place:			
Materials – Purchased		40	
Issued to production		50	
Issued to factory maintenance		6	
Issued to building construction		4	
Wages – Gross wages paid		150	
Indirect wages	40		
For building construction	10		
Works Overheads - Actual amount incurred		160	
(excluding items shown above)			
Absorbed in building construction	20		
Under absorbed	8		
Royalty paid (related to production)		5	
Selling, distribution and administration overheads		25	
Sales		450	
At the and of the month, the steply of your metavial and work in Dr			

At the end of the month, the stock of raw material and work-in-Process was ₹ 55 lakhs and ₹ 25 lakhs respectively. The loss arising in the raw material accounts is treated as factory overheads. The building under construction was completed during the month. Company's gross profit margin is 20% on sales. Prepare necessary accounts.



	Particulars	Amount	Particulars	Amount	
1					

	Particulars	Amount	Particulars	Amount	
			ise		
			erplin		
			Ente		
			90		
		19(0)			
		3			
1					

Particulars	Amount	Particulars	Amount	





Particulars	Amount	Particulars	Amount	

	Particulars	Amount	Particulars	Amount	
			ise		
			erpine		
			Ente		
			90		
		19(0)			
		3			
	······				

	Particulars	Amount	Particulars	Amount	
-					





Particulars	Amount	Particulars	Amount	

Particulars	Amount	Particulars	Amount	
		ise		
		s erpin		
		Ente		
		9.0		
	19.01			
	3			
	· · · ·			

Particulars	Amount	Particulars	Amount	
	^			





Particulars	Amount	Particulars	Amount	

Particulars	Amount	Particulars	Amount	
		ise		
		e spin		
		Ento		
		90		
	, lecon			
	3			

Particulars	Amount	Particulars	Amount	





Question 4

The manufacturing cost of a work order is ₹ 1,00,000; 8% of the production against that order spoiled and the rejection is estimated to have a realisable value of ₹ 2,000 only.

The normal rate of spoilage is 2%. Record this in the costing journal.

Question 5

Bangalore Petrochemicals Co. keeps books on integrated accounting system. The following balances appear in the books as on 1st January, 20X2.

	Dr. (₹)	Cr. (₹)	
Stores Ledger control A/c	18,000		
Work-in-Process Control A/c	17,000		
Finished Goods Control A/c	13,000		
Bank A/c	10,000		
Creditors A/c		8,000	
Fixed assets A/c	55,000		
Debtors A/c	12,000		
Share capital A/c		80,000	
Provision for depreciation A/c		5,000	
Profit and loss A/c		32,000	
	1,25,000	1,25,000	

Transaction for the year ended 31st Dec., 20X2 were as give	ven below:		
	(₹)	(₹)	
Wages-direct	87,000		
Wages-indirect	5,000	92,000	
Purchase of materials (on credit)		1,00,000	
Materials issued to production		1,10,000	
Materials for repairs		2,000	
Goods finished during the year (at cost)		2,15,000	
Sales (credit)		3,00,000	
Cost of goods sold		2,20,000	
Production overhead absorbed		48,000	
Production overhead incurred		40,000	
- Administration overhead		12,000	
Selling overhead incurred		14,000	
Payments of creditors		1,01,000	
Payments of debtors		2,90,000	
Depreciation on machinery		1,300	
Prepaid rent (included in factory overheads)		300	
Write up accounts in the integrated ledger			

Write up accounts in the integrated ledger.



	Particulars	Amount	Particulars	Amount	
1					

	Particulars	Amount	Particulars	Amount	
			ise		
			erplin		
			Ente		
			90		
		19(0)			
		3			
1					

Particulars	Amount	Particulars	Amount	
	I			





Particulars	Amount	Particulars	Amount	

(
	Particulars	Amount	Particulars	Amount	
			ise		
			erpine		
			Ente		
			90		
		19,01			
		3			
		•	•		

Particulars	Amount	Particulars	Amount	
1		•		





Particulars	Amount	Particulars	Amount	

	Particulars	Amount	Particulars	Amount	
			ise		
			erpin		
			Ente		
			9.0		
		3			

Particulars	Amount	Particulars	Amount	





Particulars	Amount	Particulars	Amount	

	Particulars	Amount	Particulars	Amount	
			ise		
T			erphi		
T			Ente		
T			90.		
		19(0)			
1		3			
1					

Particulars	Amount	Particulars	Amount	





Particulars	Amount	Particulars	Amount	

_					
	Particulars	Amount	Particulars	Amount	
			ise		
			s sorpris		
			Ente		
			90		
		, locar			
		3			

Particulars	Amount	Particulars	Amount	
		N		





Particulars	Amount	Particulars	Amount	

Particulars	Amount	Particulars	Amount	
		ise :		
		s solo		
		Ente		
		ga .		
	19(01			
	3			





Question 6

The following incomplete accounts are furnished to you for the month ended 31st October, 2019.
Stores Ledger Control Account
1.10.2019 To Balance ₹ 54,000
Work in Process Control Account
1.10.2019 To Balance ₹ 6,000
Finished Goods Control Account
1.10.2019 To Balance ₹75,000
Factory Overheads Control Account
Total debits for October, 2019 ₹45,000
Creditors for Purchases Account
1.10.2019 By Balance ₹ 30,000
Additional information:
(i) The factory overheads are applied by using a budgeted rate based on direct labour
hours. The budget for overheads for 2019 is ₹ 6,75,000 and the budget of direct
labour hours is 4,50,000.
(ii) The balance in the account of creditors for purchases on 31.10.2019 is ₹ 15,000 and
the payments made to creditors in October, 2019 amount to ₹ 1,05,000.
(iii) The finished goods inventory as on 31st October, 2019 is ₹ 66,000.
(iv) The cost of goods sold during the month was ₹ 1,95,000.
(v) On 31st October, 2019 there was only one unfinished job in the factory. The cost
records show that ₹ 3,000 (1,200 direct labour hours) of direct labour cost and ₹
6,000 of direct material cost had been charged.
(vi) A total of 28,200 direct labour hours were worked in October, 2019. All factory
workers earn same rate of pay.
(vii) All actual factory overheads incurred in October, 2019 have been posted.
You are required to find:
(i) Materials purchased.
(ii) Cost of goods completed.
(iii) Overheads applied to production.
(iv) Balance of Work-in-process Control A/c.
(v) Direct materials consumed.
(vi) Balance of Stores Ledger Control Account.
(vii) Over absorbed or under absorbed overheads.



	Particulars	Amount	Particulars	Amount	
I					

Particulars	Amount	Particulars	Amount	
		ise		
		sign		
		Ente		
		90		
	19(0)			
	3			

Particulars	Amount	Particulars	Amount	
				•





Particulars	Amount	Particulars	Amount	

Particulars	Amount	Particulars	Amount	
		ise		
		erpin		
		Ente		
		90		
6				
	3			
			·	





SECTION B : RECONCILIATION

Question 7

The financial books of a company reveal the following data for the year ended 31st March, 2019:

	(₹)	
Opening Stock:		
Finished goods 875 units	74,375	
Work-in-process	32,000	
01.04.2018 to 31.3.2019		
Raw materials consumed	7,80,000	
Direct Labour	4,50,000	
Factory overheads	3,00,000	
Goodwill written off	1,00,000	
Administration overheads	2,95,000	
Dividend paid	85,000	
Bad Debts	12,000	
Selling and Distribution Overheads	61,000	
Interest received	45,000	
Rent received	18,000	
Sales 14,500 units	20,80,000	
Closing Stock: Finished goods 375 units	41,250	
Work-in-process	38,667	

The cost records provide as under:

- Factory overheads are absorbed at 60% of direct wages.
- Administration overheads are recovered at 20% of factory cost.
- Selling and distribution overheads are charged at ₹ 4 per unit sold.
- Opening Stock of finished goods is valued at ₹ 104 per unit.
- The company values work-in-process at factory cost for both Financial and Cost Profit Reporting.

Required:

- (i) Prepare statements for the year ended 31st March, 2019 show
 - the profit as per financial records
 - the profit as per costing records.



Present a statement reconciling the profit as per costing records with the profit as (ii) per Financial Records.

Question 8

M/s. H.K. Piano Company showed a net loss of ₹ 4,16,000 as per their financial accounts for the year ended 31st March, 20X3. The cost accounts, however, disclosed a net loss of ₹ 3,28,000 for the same period. The following information was revealed as a result of scrutiny of the figures of both the sets of books:

		(₹)	
(i)	Factory overheads under-recovered	6,000	
(ii)	Administration overheads over-recovered	4,000	
(iii)	Depreciation charged in financial accounts	1,20,000	
(iv)	Depreciation recovered in costs	1,30,000	
(v)	Interest on investment not included in costs	20,000	
(vi)	Income-tax provided	1,20,000	
(vii)	Transfer fees (credit in financial books)	2,000	
(∨iii)	Stores adjustment (credit in financial books)	2,000	

Prepare a Memorandum reconciliation account. Igraudi

Question 9

The following figures have been extracted from the cost records of a manufacturing unit:		
	(₹)	
Stores: Opening balance	32,000	
Purchases of material	1,58,000	
Transfer from work-in-progress	80,000	
Issues to work-in-progress	1,60,000	
Issues to repair and maintenance	20,000	
Deficiencies found in stock taking	6,000	
Work-in-progress: Opening balance	60,000	
Direct wages applied	65,000	
Overheads applied	2,40,000	
Closing balance of W.I.P	45,000	
Purchases of material Transfer from work-in-progress Issues to work-in-progress Issues to repair and maintenance Deficiencies found in stock taking Work-in-progress: Opening balance Direct wages applied Overheads applied	1,58,000 80,000 1,60,000 20,000 6,000 60,000 65,000 2,40,000	

Finished products: Entire output is sold at a profit of 10% on actual cost from work-in progress.

Wages incurred ₹ 70,000, overhead incurred ₹ 2,50,000.



	Items not included in cost records: Income from investment ₹ 10,000, Loss on sale of capital assets ₹ 20,000.
_	
	Draw up Store Control account, Work-in-progress Control account, Costing Profit and
	Loss account, Profit and Loss account and Reconciliation statement.
_	
	8
	G Lise
	Greterpi
	A DEM
	C Ver
	<u>`</u>
	151



HOWORK SECTION

Question 1

The following information have been extracted from the cost records of a manufacturing

company:				
	(*)			
Stores:				
- Opening balance	9,000			
- Purchases	48,000			
- Transfer from WIP	24,000			
- Issue to work-in-progress	48,000			
- Issue for repairs	6,000			
- Deficiency found in stock	1,800			
Work-in-Progress:				
- Opening balance	18,000			
- Direct Wages applied	18,000			
- Overhead charged	72,000			
- Closing balance	12,000			
Finished Production:				
- Entire production is sold at a profit of 10% on cost from work-in-				
progress				
- Wages paid	21,000			
- Overhead incurred	75,000			
Draw the Stores Leger Control A/c, Work-in-Progress Control A/c, Overheads	Control A/c			
and Costing Profit and Loss A/c.				
Question 2				
The following information is available from the financial books of a compa	ny having a			
normal production capacity of 60,000 units for the year ended 31st March, 2	0X3:			
(i) Sales ₹ 10,00,000 (50,000 units).				
(ii) There was no opening and closing stock of finished units.				
(iii) Direct material and direct wages cost were ₹ 5,00,000 and ₹ 2,50,000 re	espectively.			
(iv) Actual factory expenses were ₹ 1,50,000 of which 60% are fixed.				
(v) Actual administrative expenses related with production activities we	re ₹ 45,000			
which are completely fixed.				

(vi) Actual selling and distribution expenses were ₹ 30,000 of which 40% are fixed.

(vii) Interest and dividends received ₹ 15,000.



You	are required to:
 (i)	Find out profit as per financial books for the year ended 31st March,20X3;
 (ii)	Prepare the cost sheet and ascertain the profit as per cost accounts for the year
	ended 31st March, 20X3 assuming that the indirect expenses are absorbed on the
	basis of normal production capacity; and
 (iii)	Reconcile Financial profit with Cost profit.
	®
	5/9
	92:
	Supris
	S Enterr
	da
	, Idian
	210
	(153)



IMPORTANT THEORY QUESTIONS FOR EXAMINATION

Question 1

Why is it necessary to reconcile the Profits between the Cost Accounts and Financial Accounts? (May 2004, 5 Marks)

Answer

When the cost and financial accounts are kept separately, It is imperative that these should be reconciled, otherwise the cost accounts would not be reliable. The reconciliation of two set of accounts can be made, if both the sets contain sufficient detail as would enable the causes of differences to be located. It is, therefore, important that in the financial accounts, the expenses should be analysed in the same way as in cost accounts. It is important to know the causes which generally give rise to differences in the costs & financial accounts. These are:

- Items included in financial accounts but not in cost accounts Appropriation of profits (i)
 - Income-tax •
 - •
 - •
 - Goodwill / preliminary expenses written off •
 - Pure financial items
 - Interest, dividends •
 - Losses on sale of investments •
 - Expenses of Co.'s share transfer office •
 - Damages & penalties •
- Items included in cost accounts but not in financial accounts (ii)
 - Opportunity cost of capital •
 - Notional rent
- (iii) Under / Over absorption of expenses in cost accounts
- (iv) Different bases of inventory valuation
 - Motivation for reconciliation are:
 - To ensure reliability of cost data •
 - To ensure ascertainment of correct product cost
 - To ensure correct decision making by the management based on Cost & Financial • data

154

• To report fruitful financial / cost data.



Ø

 \triangleright

BUDGETARY CONTROL

THEORY SECTION

FUNCTIONAL BUDGETS

1. Sales Budgets:

The end objective is to get the expected sale that the company plans to make. The classification exclusively depends on the information given which can be in terms of areas, managers, salesmen, period, the products, the quantity and price. Sometimes, instead of giving the budgeted sales quantity and price, we may be given the actual result of some other past period and the expected changes. In such case we give effect to the expected changes, adjust the past accordingly and the resultant figures would be the future targets.

2. Purchase and / or production budget for main product:

The following format should be used to develop this budget.

Budgeted sales quantity (a)	$\times \times \times \times$	
Add : Budgeted closing stock of main product (b)	+	
Less : Opening stock of main product (b)	- xxxx	
Quantity to be purchased / Net quantity to be produced (c)	x x x x	
Add : Loss of main product (c)	+	
Gross Quantity to be produced (d)	× × × ×	

- (a) The Budgeted Sales Quantity may be given straight away or budgeted sales value and sales price may be given (in which case we divide budgeted sales value by sales price) or instead of sales price the total cost and profit% may be given in which case, we add the profit to the cost and get sales price or instead of total cost we may be given details of cost, in which case we first develop cost sheet and get the sales price. Exceptionally, sales budget may be required to get total budgeted sales quantity.
- (b) Most often these are straight away given in the problem. Sometimes stock valuation and the cost at which the stock is valued may be given in which case



we divide the stock valuation by cost per unit. Sometimes, instead of cost per unit, we may be given details of cost so that we calculate cost by preparing cost sheet.

- (c) If the company is buying the main product, then it is Net quantity to the purchased. If the purchase price is given, we may multiply this quantity by the price to get total purchase cost.
 - If we manufacture the main product and there is no loss of the main product
 (and not raw material), then, this quantity is the quantity to be manufactured.
 If there is a possibility of loss of output, then, accordingly quantity likely to be
 rejected must be added to this figure to get total budgeted production.
- (d) It is possible that the production capacity available is insufficient. In that case, upto the production capacity available, we manufacture (and that part of the quantity becomes production budget) and the balance we buy (and that quantity represents purchase budget).
- 3. Purchase and / or production budget for raw material (say raw material x) required for main product.

The following format should be used to prepare this budget.

Budgeted raw material quantity required for

Production of main product (a)	XX	
Add : Budgeted Closing Stock of raw material	+ XX	
Less : Opening Stock of raw material	- XX	
Net Qty. to be purchased / Net qty. to be produced	XX	
Add : Loss of output of raw material	XX	
Gross Quantity to be produced	+ XX	
	Add : Budgeted Closing Stock of raw material Less : Opening Stock of raw material Net Qty. to be purchased / Net qty. to be produced Add : Loss of output of raw material	Add : Budgeted Closing Stock of raw material+ XXLess : Opening Stock of raw material- XXNet Qty. to be purchased / Net qty. to be producedXXAdd : Loss of output of raw materialXX

- (a) This depends on the following three factors :
 - → Various main products which require raw material 'X' as input (which would always be given).
 - → The quantity of each of main product to be produced (which will never be given and therefore one has to prepare production budget first which itself may require sales budget).
 - → The quantity of each type of raw material required per unit of each of the main production.
 - → All other points (b, c) are, with appropriate changes, same as applicable to production budget.

J.K. SHAH C L A S S E S a Veranda Enterprise

- 4. Purchase / production budget for raw material (y) required to manufacture other raw material (x) which is required for main product (z).
 The format for this budget is the same as the one prepared for budget No. 3. However, in budget No.3, we had written the raw material required for main product. Here raw material 'X' becomes main product in relation to raw material 'y, other things being the same.
- 5. Purchase budget for raw material (say B) required for other raw material (say Y).
 In relation to this material, 'Y' becomes main product and accordingly, purchase
 budget for raw material as written in part (3), should be prepared.

If the Question is only on this budget, then, we have to prepare following budgets in

- the order given.
- (1) Sales budget.
- (2) Production budget for main product.
- (3) Production budget for raw material X.
- (4) Production budget for raw material Y.

6. Labour Cost Budget:

The end objective is to get the expected labour cost that we are going to incur. The labour cost to be incurred would depend on whether the workers are paid on time basis or piece-rate basis. If it is piece rate, then, we need to multiply the budgeted production of each of the products (including raw material, if they are being manufactured) by the piece rate p.u. As we have studied in Labour Cost Control Chapter, the piece rate can be derived by dividing time wages for certain period of time by normal output expected in that much period of time (obviously, after making provision for normal permitted idle time).

If they are paid on time basis, then, we should first calculate number of hours for each type of labour required by multiplying the number of units of each item to be produced by no. of hours of each type of labour required per unit of each of the products to be produced. The number of hours that we now get should be multiplied by wage rate per hour to get budgeted labour cost.

It is quite possible that number of units of various items to be produced may not be given. In that case, we should prepare sales budget and other production budgets to get the quantity of each item to be produced. **J.K. SHAH** C L A S S E S a Veranda Enterprise

are	randa Enterprise				
7. Factory Overheads / Administrative overheads / S & D overheads budget:					
Here the objective is to get the expected cost we are to incur. Most often expenses					
	to be incurred are given but exceptionally we may have to follow the principles				
	applicable to overheads chapter which would require allocation, apportionment				
	and reapportionment.				
8.	Cash Budget:				
	This is opening balance (positive or negative) plus expected receipts minus expected				
	payments.				
9.	Master budget:				
	Master Budget is budgeted Profit & Loss Account and Budgeted Balance Sheet. It is				
	obvious that to prepare these two statements, all other mini budgets will have to				
	be prepared.				
	S Kise				
terpris					
	Ente				
da					
	~~~~~~~~~~~~~~~~~~~~~~~~~~~~~~~~~~~~~~				
	2				
	(158)				



## CLASSWORK SECTION

#### Question 1

A factory which expects to operate 7,000 hours, i.e., at 70% level of activity, furnishes				
details of expenses as under:				
Variable expenses	₹ 1,260			
Semi-variable expenses	₹ 1,200			
Fixed expenses	₹ 1,800			
The semi-variable expenses as up by 10% between 85% and 95% activity and by 20%				

The semi-variable expenses go up by 10% between 85% and 95% activity and by 20% above 95% activity. Construct a flexible budget for 80, 90 and 100 per cent activities.

#### Question 2

Action Plan Manufacturers normally produce 8,000 units of their product in a month, in their Machine Shop. For the month of January, they had planned for a production of 10,000 units. Owing to a sudden cancellation of a contract in the middle of January, they could only produce 6,000 units in January.

Indirect manufacturing costs are carefully planned and monitored in the Machine Shop and the Foreman of the shop is paid a 10% of the savings as bonus when in any month the indirect manufacturing cost incurred is less than the budgeted provision.

The Foreman has put in a claim that he should be paid a bonus of ₹ 88.50 for the month of January. The Works Manager wonders how anyone can claim a bonus when the Company has lost a sizeable contract. The relevant figures are as under:

	Indirect manufacturing	Expenses for a	Planned for	Actual in costs	
		normal month (₹)	January (₹)	January (₹)	
	Salary of foreman	1,000	1,000	1,000	
	Indirect labour	720	900	600	
	Indirect material	800	1,000	700	
	Repairs and maintenance	600	650	600	
	Power	800	875	740	
	Tools consumed	320	400	300	
	Rates and taxes	150	150	150	
	Depreciation	800	800	800	
	Insurance	100	100	100	
		5,290	5,875	4,990	
T					

Do you agree with the Works Manager? Is the Foreman entitled to any bonus for the performance in January? Substantiate your answer with facts and figures.



#### Question 3

A Factory manufactures a uniform type of article and has a capacity of 4,000 units per week. The following information shows the different elements of cost for three consecutive weeks when the output has changed every week.

Units produced	Direct materials	Direct labour	Factory Overheads	
	(₹)	(₹)	(₹)	
2,000	12,000	6,000	12,500	
2,800	16,800	8,400	16,500	
3,700	22,200	11,100	21,000	

The factory has received an order for 5,000 units and it desires a profit of 16 2/3% on selling price. Find out the price at which each unit should be sold.

#### Question 4

Concorde Ltd. manufactures two products using two types of materials and one grade of labour. Shown below is an extract from the company's working papers for the next month's budget:

	Product - A	Product - B	
Budgeted sales (in units)	2,400	3,600	
Budgeted material consumption per unit (in kg)			
Material – X	5	3	
Material – Y	4	6	
Standard labour hours allowed per unit of product	3	5	

Material-X and Material-Y cost ₹ 4 and ₹ 6 per kg and labours are paid ₹ 25 per hour. Overtime premium is 50% and is payable, if a worker works for more than 40 hours a week. There are 180 direct workers.

The target productivity ratio (or efficiency ratio) for the productive hours worked by the direct workers in actually manufacturing the products is 80%. In addition the nonproductive down-time is budgeted at 20% of the productive hours worked.

There are four 5-days weeks in the budgeted period and it is anticipated that sales and production will occur evenly throughout the whole period.

It is anticipated that stock at the beginning of the period will be:			
Product-A	400 units		
Product-B	200 units		
Material-X	1,000 kg.		
Material-Y	500 kg		



#### The anticipated closing stocks for budget period are as below:

Product-A	4 days sales	
Product-B	5 days sales	
Material-X	10 days consumption	
Material-Y	6 days consumption	

#### **Required:**

Calculate the Material Purchase Budget and the Wages Budget for the direct workers, showing the quantities and values, for the next month.

#### Question 5

A single product company estimated its sales for the next year quarter-wise as under:

Quarter	Sales (Units)	
I	30,000	
Ш	37,500.	
III	41,250	
IV	45,000	5/ 9

The opening stock of finished goods is 10,000 units and the company expects to maintain the closing stock of finished goods at 16,250 units at the end of the year.

The production pattern in each quarter is based on 80% of the sales of the current quarter and 20% of the sales of the next quarter.

The opening stock of raw materials in the beginning of the year is 10,000 kg. and the closing stock at the end of the year is required to be maintained at 5,000 kg.

Each unit of finished output requires 2 kg. of raw materials.

The company proposes to purchase the entire annual requirement of raw materials in the first three quarters in the proportion and at the prices given below:

Quarter	Purchase of raw materials % to total annual	Price per kg.	
	requirement in quantity	(₹)	
I	30%	2	
П	50%	3	
	20%	4	

The value of the opening stock of raw materials in the beginning of the year is ₹ 20,000.

You are required to present the following for the next year, quarter wise:

(i) Production budget (in units).

(ii) Raw material consumption budget (in quantity).

(iii) Raw material purchase budget (in quantity and value).

(iv) Priced stores ledger card of the raw material using First in First out method.



Question 6

You are required, from the data give below, to prepare next year's budget for :

(a) Production

(b) Purchases

Standard cost data are as follows :

		Products	Product	
		Aye	Bee	
		₹	₹	
Direct Materials X				
×	24 kilos at ₹ 2	48	60	
	30 kilos at ₹ 2			
Y	10 kilos at ₹ 5	50	40	
	8 kilos at ₹ 5			
Z	5 kilos at ₹ 6	30	60	
	10 kilos at ₹ 6			
Direct wages				
Unskilled	10 hours at ₹ 3 per hr.	30		
	5 hours at ₹ 3 per hr.	Fise	15	
Skilled	6 hours at ₹ 5 per hr.	930		
	5 hours at ₹ 5 per hr.	ALC	25	
	and a			

Production overheads is absorbed on the basis of direct labour hours, while other overhead is recovered on the basis of 20% of production cost. Profit is calculated at 20% of sales price.

Budgeted data for the year :

		Materials		
	X	Y	Z	
	₹	₹	₹	
Stock at standard price.				
1st January	60,000	1,25,000	72,000	
31st December	70,000	1,35,000	75,000	
Production overheads	₹ 9,00,000			
Labour hours	75,000			



	Product	Product
	Aye (₹)	Bee (₹)
Finished goods at production cost		
Opening stock	1,52,000	2,56,000
Closing stock	1,90,000	3,52,000
Sales at standard sale price	13,68,000	15,36,000

A veranda Enterprise



## HOMEWORK SECTION

## Question 1

Floatglass Manufacturing Company requires you to present the Master budget for the				
next year from the following information:				
Sales:				
Toughened Glass	₹ 6, 00,000			
Bent Glass	₹ 2, 00,000			
Direct material cost	60% of sales			
Direct wages	20 workers @ ₹ 150 per month			
Factory overheads:				
Indirect labour –				
Works manager	₹ 500 per month			
Foreman	[®] ₹ 400 per month			
Stores and spares	2.5% on sales			
Depreciation on machinery	₹ 12,600			
Light and power	₹ 3,000			
Repairs and maintenance	₹ 8,000			
Others sundries	10% on direct wages			
Administration, selling and distribution expenses	₹ 36,000 per year			
Question 2				

## Question 2

The accountant of manufacturing company provides you the following details for year 20X2:

	(₹)		(₹)	
Direct materials	1, 75,000	other variable costs	80,000	
Direct Wages	1, 00,000	other fixed costs	80,000	
Fixed factory overheads	1, 00,000	Profit	1, 15,000	
Variable factory overheads	1, 00,000	Sales	7, 50,000	

## During the year, the company manufactured two products A and B and the output and costs were:

	А	В	
Output (units)	2,00,000	1, 00,000	
Selling price per unit	₹ 2.00	₹ 3.50	
Direct materials per unit	₹ 0.50	₹ 0.75	
Direct wages per unit	₹ 0.25	₹ 0.50	





Variable factory overhead is absorbed as a percentage of direct wages. Other variable costs have been computed as: Product A ₹ 0.25 per unit; and B ₹ 0.30 per unit.

During 20X3, it is expected that the demand for product A will fall by 25 % and for B by

50%. It is decided to manufacture a further product C, the cost for which are estimated as follows:

	Product C	
Output (units)	2,00,000	
Selling price per unit	₹ 1.75	
Direct materials per unit	₹ 0.40	
Direct wages per unit	₹ 0.25	

It is anticipated that the other variable costs per unit will be the same as for product A.

Prepare a budget to present to the management, showing the current position and the position for 20X3. Comment on the comparative results.

Veranda Enterprise





## IMPORTANT THEORY QUESTIONS FOR EXAMINATION

#### **Question 1**

Explain briefly the concept of 'flexible budget'.

(2 Marks, November 2008)

#### Answer

Flexible Budget: A flexible budget is defined as "a budget which, by recognizing the difference between fixed, semi-variable and variable cost is designed to change in relation to the level of activity attained". A fixed budget, on the other hand is a budget which is designed to remain unchanged irrespective of the level of activity actually attained. In a fixed budgetary control, budgets are prepared for one level of activity whereas in a flexibility budgetary control system, a series of budgets are prepared one for the each of a number of alternative production levels or volumes. Flexible budgets represent the amount of expense that is reasonably necessary to achieve each level of output specified. In other words, the allowances given under flexibility budgetary control system serve as standards of what costs should be at each level of output.

#### **Question 2**

terprise Discuss the components of budgetary control system. (2 Marks, May 2009) rand

#### Answer

#### Components of budgetary control system

The policy of a business for a defined period is represented by the master budget the details of which are given in a number of individual budgets called functional budgets. The functional budgets are broadly grouped under the following heads:

Physical Budgets - Sales Qty, Product Qty., Inventory, Manpower budget. (a)

- Cost Budgets Manufacturing Cost, Administration Cost, sales & distribution cost, R (b) & D Cost.
- Profit Budget (c)

#### **Ouestion 3**

List the eight functional budgets prepared by a business.

(2 Marks November 2009), (4 Marks, November 2011)

#### Answer

The various commonly used Functional budgets are:

Sales Budget •





Production Budget

- Plant Utilisation Budget
- Direct Material Usage Budget
- Direct Material Purchase Budget
- Direct Labour (Personnel) Budget
- Factory Overhead Budget
- Production Cost Budget

#### **Question 4**

Distinguish between Fixed and flexible budget.

(4 Marks, November 2011)

#### Answer

Difference between fixed and flexible budgets						
S.No.	Fixed Budget	Flexible Budget				
1.	It does not change with actual volume of	It can be re-casted on the basis of				
	activity achieved. Thus it is rigid	activity level Thus it is not rigid.				
2.	It operates on one level of activity and	It consists of various budgets for				
	under one set of conditions	different level of activity				
3.	If the budgeted and actual activity levels	It facilitates the cost ascertainment				
	differ significantly, then cost ascertainment	and price fixation at different				
	and price fixation do not give a correct	levels of activity.				
	picture.					
4.	Comparisons of actual and budgeted	It provided meaningful basis				
	targets are meaningless particularly when	of comparison of actual and				
	there is difference between two levels.	budgeted targets.				

#### Question 5

Explain the Essentials of budget.

(2 Marks, November 2011)

#### Answer

#### Essentials of budget

- It is prepared in advance and is based on a future plan of actions
- It relates to a future period and is based on objectives to be attained.
- It is a statement expressed in monetary and / or physical units prepared for the implementation of policy formulated by management.



#### **Question 6**

Describe the steps involved in the budgetary control technique.

(4 Marks, November 2013)

#### Answer

There are certain steps involved in the budgetary control technique. They are as follows:

- (i) Definition of Objectives: A budget being a plan for the achievement of certain operational objectives, it is desirable that the same are defined precisely. The objectives should be written out; the areas of control demarcated; and items of revenue and expenditure to be covered by the budget stated.
- (ii) Location of the key (or budget) factor: There is usually one factor (sometimes there may be more than one) which sets a limit to the total activity. Such a factor is known as key factor. For proper budgeting, it must be located and estimated properly.
- (iii) Appointment of controller: Formulation of a budget usually required whole time services of senior executive known as budget controller; he must be assisted in this work by a Budget Committee, consisting of all the heads of department along with the Managing Director as the Chairman.
- (iv) Budget Manual: Effective budgetary planning relies on the provision of adequate information which are contained in the budget manual. A budget manual is a collection of documents that contains key information for those involved in the planning process.
- (v) Budget period: The period covered by a budget is known as budget period. The Budget
   Committee determines the length of the budget period suitable for the business.
   It may be months or quarters or such periods as coincide with period of trading activity.
- (vi) Standard of activity or output: For preparing budgets for the future, past statistics cannot be completely relied upon, for the past usually represents a combination of good and bad factors. Therefore, though results of the past should be studied but these should only be applied when there is a likelihood of similar conditions repeating in the future.





<

 $\heartsuit$ 

Þ

# **UNIT & BATCH COSTING**

## CLASSWORK SECTION

#### Question 1

A jobbing factory has undertaken to supply 200 pieces of a component per month for the ensuing six months. Every month a batch order is opened against which materials and labour hours are booked at actual. Overheads are levied at a rate per labour hour. The selling price contracted for is ₹ 8 per piece. From the following data present the cost and profit per piece of each batch order and overall position of the order for 1,200 pieces.

Month	Batch Output	Material	Direct	Direct labour	
	units	cost ₹	wages ₹	hours	
January	210	650	120	240	
February	200	640	140	280	
March	220	680	150	280	
April	180	630	140	270	
Μαγ	200	700	150	300	
June	220	720	160	320	

The other details are:

Month	Chargeable expenses	Direct labour Hours	
January	12,000	4,800	
February	10,560	4,400	
March	12,000	5,000	
April	10,580	4,600	
Μαγ	13,000	5,000	
June	12,000	4,800	

#### Question 2

X Ltd. Is committed to supply 22,000 bearings per annum to Y Ltd. on a steady basis. The budgeted opening and closing stocks are 4,000 & 6,000 bearings respectively. It is estimated that it costs 10 paise as inventory holding cost per bearing per month and that



the setup cost per run of bearing manufacture is ₹ 324/-.

(a) What would be the optimum run size for bearing manufacture?

- (b) Assuming that the company has a policy of manufacturing 6,000 bearings per run, how much extra cost the company would be incurring as compared to the optimum run suggested in (a) above.
- (c) Minimum carrying cost at optimum level.

#### Question 3

A company has an annual demand from a single customer for 50,000 litres of a paint product. The total demand can be made up of a range of colour to be produced in a continuous production run after which a setup of the machinery will be required to accommodate the colour change. The total output of each colour will be stored and then delivered to the customer as single load immediately before production of the next colour commences.

The setup costs are ₹ 100 per setup. The service is supplied by an outside company as required.

The Holding costs are incurred on rented storage space which costs ₹ 50 per sq. meter per annum. Each square meter can hold 250 litres suitably stacked.

- Calculate the total cost per year where batches may range from 4,000 to 10,000 litres in multiple of 1,000 litres and hence choose the production batch size which will minimize the cost.
- ii. Use the economic batch size formula to calculate the batch size which will minimise total cost.



## HOMEWORK SECTION

#### Question 1

The following data relate to the manufacture of a standard product during the 4- week

ended 28th February 2020:				
Raw Materials Consumed	₹ 4,00,000			
Direct Wages	₹ 2,40,000			
Machine Hours Worked	3,200 hours			
Machine Hour Rate	₹ 40			
Office Overheads	10% of works cost			
Selling Overheads	₹ 20 per unit			
Units produced and sold	10,000 at ₹ 120 each			

You are required to FIND OUT the cost per unit and profit for the 4-week ended 28th February 2020.

#### **Question 2**

Rio Limited undertakes to supply 1000 units of a component per month for the months of January, February and March 2020. Every month a batch order is opened against which materials and labour cost are booked at actual. Overheads are levied at a rate per labour hour. The selling price is contracted at ₹ 15 per unit.

From the following data, CALCULATE the profit per unit of each batch order and the overall position of the order for the 3,000 units.

Month	Batch Output	Material	Labour Cost	
	(Numbers)	Cost (₹)	(₹)	
January 2020	1,250	6,250	2,500	
February 2020	1,500	9,000	3,000	
March 2020	1,000	5,000	2,000	

Labour is paid at the rate of ₹ 2 per hour. The other details are:

Month		Overheads (₹)	Total Labour Hours	
	January 2020	12,000	4,000	
	February 2020	9,000	4,500	
	March 2020	15,000	5,000	



	Question 3
	Arnav confectioners (AC) own a bakery which is used to make bakery items like pastries,
	cakes and muffins. AC use to bake at least 50 units of any item at a time. A customer
	has givne an order for 600 muffins. To process a batch of 50 muffins the following cost
	would be incurred:
	Direct material - ₹ 500
	Direct wages - ₹50
	Oven set – up cost – ₹150
	AC absorbs production overheads at a rate of 20% of direct wages cost. 10% is added to
	the total production cost of each batch to allow for selling, distribution and administrative
	overheads.
_	AC requires a profit margin of 25% of sales value.
	Determine the selling price for 600 muffins.
_	
	G ice
	a sorpris
	S Enter
_	da
	, idian
	310
_	
_	
_	
_	
_	
_	
	(172)



0

 $\triangleright$ 



# STANDARD COSTING

## THEORY SECTION

#### (A) Brief Introduction:

<1

In corporate sector, there is a separation of ownership from management. The owners do not manage the business and the managers are not the owners. Even in non-corporate sector, with gigantic business affairs, it is almost impossible for the owners to manage the business themselves.

Accordingly, owners are compelled to delegate authority to the managers. Since the managers have no proprietary interest in the business, it is quite possible that they may tend to be inefficient and a bit careless and because of this, the sales may come down, cost and rejection may increase resulting thereby in substantial loss of profit. For this reason, the owners feel, and rightly so, that the performance of various managers should be subjected to some degree of stringent control. There is a need to follow carrot and stick approach.

Control always presupposes some yardstick or standard. Accordingly, well before the period commences, detailed standards are laid down for various managers. These standards clearly show what is expected of the concerned managers. For example, in respect of sales, we lay down for sales manager, the types of products to be sold, the quantity of each of them to be sold and the price to be charged. At the end of the relevant period the actual results are compared with the expected ones (the standards) and the difference, known as VARIANCE, is analysed to throw light on the precise factors responsible for the variation. As far as the examination is concerned, this is the end. In real life, further investigation is undertaken, if the variance amount is very significant and corrective actions are taken so as to prevent adverse past from repeating itself in future.

We apply Standard Costing technique to six areas in all.

- They are as follows :
- 1. Material Cost
- 2. Labour Cost





Variable Overheads
 Fixed Overheads

- 5. Sales
- 6. Profit

## (B) EXPLANATION OF THE METHOD FOLLOWED IN THE SOLUTIONS:

#### 1. MATERIAL COST VARIANCES:

The following is the chart of the material cost variances

#### Total Material

Cost Variance

Material Price

Material Usage/Quantity Variance

Variance

Material Mix

Variance

Material Yield / Sub -

Usage Variances

Check

Total Material Cost Variance = Material Price Variance + Material usage Variance Material Usage Variance = Material Mix Variance + Material Yield Variance

Detailed Explanation:

(i) Setting the standards:

As we saw, the actual results are to be compared with the Standards and for this purpose, we must have comparable Standards.

The material cost is a variable cost item and the amount of cost that one incurs entirely depends on the quantity of output. Thus, if the standard material cost per unit is ₹ 5, and if the actual output is 100 units, then, the standard cost is ₹ 500. In other words in the case of material cost, the standards are always for the actual output. If the production manager has produced, say, 1000 units, then we should find out the cost that he should have incurred for 1000 units and this cost should be compared with the actual cost to get the variance.

## EXAMPLE:

Standards for 1 unit of product X :

 Material	Quantity	Price per Kg.	Total Cost (₹)	
А	5 Kgs.	2	10	

**J.K. SHAH** C L A S S E S a Veranda Enterprise

INTER CA. – COSTING

В	10 Kgs	3	30	
	15 Kgs.		40	

The production manager has produced 1000 units and incurred the cost as shown below.

Material	Quantity	Price per Kg.	Total Cost (₹)	
А	4800 Kgs.	2.5	12,000	
В	10600 Kgs.	2.9	30,740	
	15,400		42,740	

Very obviously, the given standards which are for the output level of 1 unit (₹ 40) can't be compared with the actual for 1000 units (₹ 42,740). The given standards are to be revised to make them represent actual output level, so that they become comparable.

This process of revising the standards is extremely simple. Since the cost is variable in nature, the quantity figures and therefore the total cost figures are just to be revised proportionately. For example, 1 unit of X needs 5 Kgs. of Material A and therefore 1000 units should need 5000 Kgs. of material A. The revised standard are shown below.

Material	Quantity	Price per Kg.	Total Cost (₹)	
A	5000	2	10,000	
В	10,000	3	30,000	
	<b>3</b> 15,000		40,000	

In order to solve the problem, one should first pick up the information about the output level represented by the given Standards. One should, then pick up the actual output figure. If these two are same, then they are comparable and one should proceed further to calculate the variances. If they are not same, then given the Standards are to be proportionately revised to make them represent actual output level. Thus, whether the given Standards need to be revised or not depends on whether the output levels are same or not.

(ii) Calculation of Variances:

Total Material Cost Variance :

This variance shows the total loss or gain because of change in the total material

cost. The variance is the difference between the total Standard material cost

(obviously for actual output) and the total actual material cost.

Thus Material Cost Variance is :



Total Std. Material Cost - Total Actual Material Cost

Material Price Variance : (see also notes on Single / Partial Plans)

This variance accounts for that part of the total material cost variance which comes into being because of change in the material purchase price. Here, our aim is to know the total gain or loss because of change in the material purchase price.

The loss / gain per unit purchased and consumed can be calculated by simply comparing standard purchase price with the actual purchase price. However, we want to know the total gain or loss. The total loss / gain depends on the actual quantity purchased and consumed.

Thus the price variance is :

Actual Quantity X (Standard Price - Actual Price)

Material Usage Variance :

This variance accounts for that part of the total material cost variance which comes into being because of change in the consumption of raw material. Here, our aim is to know the total gain/loss because of the difference between material quantity consumed and the material quantity that should have been consumed.

Obviously, therefore, we have to compare the standard material quantity with the actual material quantity, the difference being the quantity of material lost or gained. In order to quantify this loss in money terms, we need to multiply this difference by the price of raw material.

We have two prices: Standard Price and the Actual Price.

Which price should be used?

We have to use standard price for this. This is based on the following reasons.

It is possible that there is some difference between the standard price and the actual price. However, it is the job of the price variance to take care of that difference and once that is taken care of, we are left with standard price alone. The difference between the two prices always gets transferred to profit & loss account.

In the organisation, there is division of labour. For change in the price, purchase manager is answerable whereas for change in the consumption of raw material, production manager is accountable. Now, if we multiply the quantity difference by the actual price, then the efficiency or otherwise of the purchase manager would affect the variance for the production manager. The price, therefore, has to remain constant and only Standard price remains constant.





The standards are developed well before the period commences and we let our production manager know the quantity of raw material that he should consume and in case the actual consumption is more (or less) then we also let him know the rate at which the penalty, or reward, will be calculated. That means the price has to be known to the production manager well before the budget period commences. Obviously only the standard price can be known in advance.

Thus the usage Variance is :

Standard material price X (standard raw material quantity-actual raw material quantity) Material Mix Variance and Material Yield Variance

These two variances, put together account for the total material usage variance. If the raw material consumed is not same as standard, then, that could be because of two reasons in all. Either the mix of the input may change and/or the absolute quantity of material may change. Consider the following example

Material	Standard Quantity		Actual Quantity	/	
		(1)	(2)	(3)	
×	50 Kgs	40	55	55	
Y	50 Kgs	60	55	60	
Total	100 Kgs.	100	110	115	
		do			

As can be seen, in the first case, though the total input quantity is same as the standard, 10Kgs. of Y have replaced 10Kgs. of X. Thus, total quantity remaining same, the mix of input has changed. In the second case, though the mix of input items (1:1) has remained the same as the standard mix, the absolute quantity has gone up by 10Kgs. Thus, mix remaining constant, this time the actual quantity has changed. In the third case, the mix and the absolute quantity, both, have changed. In other words, change in the mix and / or change in the quantity account for total material usage variance. For the purpose of calculation of these variances, each of them is to be calculated by keeping the other of them constant. Thus, when we speak about the mix variance, we presume that the quantity consumed is quite upto the mark and when we take-up yield variance, we presume that the mix is quite upto the mark.

Material Mix Variance:

Here our aim is to know whether the actual input of raw materials is as per standard or has changed. For this, we pick up the figure of total actual input and we apply the standard mix ratio to it and we get the mix that ought to be, given the actual input.

We compare this standard mix with the actual mix and multiply the difference by the

standard material price.

Thus material mix variance is:

Std. Material Price x (Std. Material Mix Quantity for Actual Input - Actual Mix Quantity)

Material Yield Variance:

This variance accounts for that part of the usage variance that comes into being because of change in the quantity of raw material consumed, the mix remaining constant. There are four methods for the calculation of this variance, as shown below:

1. Based on Input:

We just compare the total standard input quantity with the total actual input quantity and we multiply the difference by the standard average cost. The standard average cost is the total standard cost divided by the total standard input quantity.

Thus Material Yield Variance is:

Std. Weighted Average Cost P.U. of Input x (Total Std. Input - Total Actual Input)

2. Based on process loss.

Based on the actual input quantity, we find out the Standard process loss and we compare that with the actual process loss. The difference is output lost / gained because of excess / less rejection. We multiply this difference by the Standard average cost per unit of output.

Std. Average Cost P.U. of Output x (Std. Loss for Actual Input - Actual Loss)

3. Based on yield / output :

Based on the actual input quantity, we find out the Standard output and wecompare that with the actual output. The difference is the output lost / gained.We multiply this difference by the Standard average cost per unit of output.

Std. Average Cost P.U. of Output x (Std. Output for Actual Input - Actual Output)

4. Based on mix:

This time we compare the Standard mix of standard input with the Standard mix based on actual input (developed for the purpose of mix variance) and we multiply the difference by the Standard price of relevant material item. Std. Material Price x (Std. Mix for Std. Input - Std. Mix for Actual Input)

J.K. SH a Veranda Enterprise



#### 2. LABOUR COST VARIANCE:

#### **Detailed Explanation**

#### Setting the Standard : (i)

Like Material cost, even this cost is also a variable cost item and therefore, like material cost, here also the Standards are to be for actual output. This means if the given Standards for labour cost do not represent actual output level, then, they must be proportionately revised to make them represent actual output level.

#### (ii) Calculation of variances :

The variance chart here almost resembles material variance chart with minor changes. In most of the cases the cost changes from material to labour and the variances are same. Accordingly, the explanations provided in respect of material cost variances is equally applicable to labour cost variances and therefore these details are not repeated.

**Total Labour Cost Variance :** 

This variance is the difference between the total Standard labour Cost (for Enterprise actual output) and total actual labour cost.

Thus Labour Cost Variance is :

Total Std. Labour Cost - Total Actual Labour Cost

Rate of Pay Variance :

This is just like material price variance. The Variance is actual number of hours

paid for multiplied by the wage rate difference.

In other words, it is :

Actual Hours X (Standard Rate - Actual Rate)

Labour Efficiency Variance :

This is just like material usage variance. The variance is Standard wage rate multiplied by the difference between Standard hours and actual hours paid for. Thus Labour Efficiency Variance is :

(Std. Hours - Actual Hours) x Standard Rate

Idle time Variance : This is abnormal idle hours for various categories multiplied by applicable standard wage rates If there are two or more categories, then category wise break-up of idle time would, normally, be given. If not given, we must put presumption to get the break up. Preferably, the presumption should be that idle hours were in standard ratio.



	Thus Idle Time Variance is :
	Idle Time x Standard Rate
	Labour Mix Variance :
	This is just like material mix variance. Thus, we apply the Standard mix ratio
	to the actual input of hours worked and we get Standard mix for actual total
	hours. If there is idle time, it should be deducted from the gross input hours and
	the Standard ratio should be applied to the actual or productive hours paid for. This
	is because, out of gross hours, Idle time variance accounts for idle hours.
	Therefore, we now have to account for net hours worked.
	Thus Labour Mix Variance is :
	[Std. Mix for Actual Net Hours - Actual Mix (Net)] x Std. Rate Per Hour
	Labour Sub Efficiency Variance :
	This is just like material yield variance based on input. We compare total
	standard hours with the total actual (but net i.e. excluding idle time) input
	hours and we multiply the difference by Standard average rate per hour (Total
	Standard Cost = Standard input hours)
	Thus Labour Sub Efficiency Variance is :
	(Total Std. Hours - Total Actual Net Hours) × Std. Weighted Average per hour
	A JO ENO
3.	FIXED FACTORY OVERHEADS VARIANCES: (BASED ON ABSORPTION COSTING) :
	The following is the chart of the fixed factory overheads cost variances under
	absorption costing: 💫 🔪
	TOTAL FIXED OVERHEADS COST VARIANCE
	Expenditure / Budget Variance Volume Variance
	Calendar Capacity Idle Time Efficiency
	Check:
	Total Cost Variance = Expenditure Variance + Volume Variance
	Volume Variance = Calendar Variance + Capacity Variance + Idle Time Variance +
	Efficiency Variance.
	Detailed Explanation :
	(i) Setting the Standards :
	180



Unlike the Raw Material Cost, this cost does not depend on the output. Rather, it depends on the period because it is a period cost. Obviously, therefore, the standards or, say budgets, are always for a period. Very soon we shall see that for calculating variances, we sometimes compare days, hours, expenditure and output figures for the given period and therefore we should know budgets as regards these items.

(ii) Basic explanation about fixed overheads variances :

For setting the selling price of a product, we generally add profit margin to the total cost. The total cost is the sum total of variable cost and fixed cost. Variable cost per unit is reasonably simple to get because it depends on the output. However, the fixed cost has nothing to do with the output, and the total cost remains constant irrespective of the quantity of the product that we produce. Then, how do we get the fixed cost per unit?

For this, we have a system of recovering the overheads. Well before the budget period commences, we make an estimate as regards fixed overheads to be incurred and the quantity of the product to be produced Though there is no nexus between the cost and the output, after all the output that we are going to have, must bear the charge of overheads cost that we are going to incur. Thus, we lay down nexus between the two and divide the budgeted overheads by the expected output and we get overheads per unit.

Once, we get the Fixed Overheads rate per unit, every time we produce a unit we charge the overheads at this predetermined rate. If everything goes as per our expectation, then, we notice at the end of the period that overhead amount charged to the output is exactly equal to the overheads cost incurred and thus, there is no variance. In other words, the overheads cost variance comes into being if the overheads charged or, say, recovered are not some as overheads incurred.

(iii) Calculation of variances :

Fixed Overheads Cost Variances :

This variance comes into being if there is some difference between overheads recovered (obviously, on the basis of actual output) and overheads cost incurred.

Thus, this variance is under or over-absorption of overheads.

Consider the following example:

	Budget		Actu	ıals		
		А	В	С	D	
Fixed Overheads	₹ 1,00,000	1,00,000	90,000	1,10,000	96,000	



Output (units)	25,000	24,000	25,000	24,000	24,000	
Absorption rate per	₹4					
unit						

In situation A, the amount recovered is ₹ 96,000 (24,000 X 4) whereas amount spent is 1,00,000. The amount spent is more which means there is under-recovery of overheads and the variance comes into being. Here, whereas Fixed overheads, have remained constant, the output has changed. In situation B, the amount recovered is ₹ 1,00,000 whereas amount spent is ₹ 90,000. There is over-recovery of overheads and the variance comes into being. Here, whereas remained the same, the overheads have changed.

In situation C, the amount recovered is ₹ 96,000 whereas the amount spent is ₹ 1,10,000. Again, there is under recovery of overheads. This time overheads and output, both, have changed but not proportionately.

In situation D, though overheads and output, both, have changed, there is still no variance because the amount spent (₹ 96,000) and the amount recovered (24,000 X 4) are same. This should suggest that the total overheads cost variance comes into being, if either only overheads change, output remaining constant, or only output changes, overheads remaining constant, or both of them change, but not in the due proportion. Underabsorption implies that the actual fixed overheads cost per unit is more than the standard cost whereas over-absorption implies that the actual fixed overheads cost per unit is less than the standard cost. Absence of under / over absorption implies that the actual fixed overheads cost, per unit is same as standard cost. Accordingly, under-absorption is an adverse variance whereas over absorption is a favourable variance.

In other words, if output and overheads, both remain constant or both of them change but just in due proportion, then, there is no overheads cost variance at all.

To conclude, one should compare the amount of overheads recovered with the amount of overheads spent and the difference is the variance. Over-recovery signifies the favourable variance whereas under recovery signifies the adverse variance.

Thus Fixed Overheads Cost Variance is :

Fixed Overheads Absorbed - Actual Fixed Overheads

Fixed Overheads Expenditure Variance :

Just compare budgeted overheads with the actual amount spent and the difference is the variance.

Thus Fixed Overheads Expenditure Variance = Budgeted Fixed Overheads - Actual Fixed Overheads



Fixed Overheads Volume Variance :

We just compare the volume or the output figures and the difference is to be multiplied

by the recovery rate per unit. If the actual output is more than the budgeted output, the

variance is favourable (because higher output reduces the overheads cost per unit) and

if the actual output is less, the variance is adverse.

Thus Fixed Overheads Volume Variance is :

(Budgeted Output - Actual Output) × Absorption Rate P.U.

The analysis of volume variance is required to know the precise factors responsible for change in the output. The output depends on so many factors like number of working days, number of hours in working days, unproductive (idle) time and efficiency level. Consider the following budget:

No. of days	250
Hours per day	500
Hours per unit	5
∴ Total Hours p.a.	1,25,000
∴ Total output p.a.	25,000

#### **Calendar Variance**

Now if, instead of working for 250 days, the workers work for 251 days, then, other factors remaining constant, hours would increase by 500 and the output would increase by 100. The variance that comes into being because of change in number of days is called **calendar Variance**. We should compare the number of days as per budget with actual number of days and the difference should be multiplied by the recovery rate per day. If the actual number of days is more, then, the variance is favourable because the more the days, the more the hours and the more the output.

Thus Calendar Variance is :

(Budgeted Days - Actual Days) x Absorption Rate Per Day

#### **Capacity Variance**

Now, days remaining constant, if the workers work for more or less than 500 hours per day, then, again the output would change. The variance that comes into being because of change in such capacity utilization is known as capacity Variance. We find out the number of hours that should have been paid for in actual number of days and we compare this with the actual number of hours paid for. The difference is multiplied by the recovery rate per hour. If the actual number of hours is more, then, the resultant variance is favourable because the more the hours, the more the output.



Capacity Variance = (Std. hours for Actual Days - Actual Hours)

#### Absorption Rate per Hour

Sometimes in the problem, the student is not given information about number of days. In such cases, the calendar variance cannot be calculated. Even the capacity variance, in the manner shown above, cannot be calculated. In such cases, we compare budgeted hours with actual hours paid for. The difference is to be multiplied by the recovery rate per hour. This comparison takes care of calendar and capacity both. Therefore, if the information about days is not given, then, we calculate this variance and call it capacity variance. If the information about days is given, then we calculate calendar variance and capacity variance in a normal way but we use this variance (direct comparison of hour) as crosscheck. This variance has to be equal to calendar variance plus capacity variance.

If No. of Days are not given

Capacity Variance = Budgeted hours - Actual hours) Absorption per hour Rate

Capacity Variance by Alternate Method = Calendar Variance + Capacity Variance by Normal Method

The idle time variance is calculated by multiplying idle hours by recovery

rate per hour.

Idle Time Variance = Idle Time x Absorption Rate per hour

The Efficiency Variance can be calculated in one of the two possible

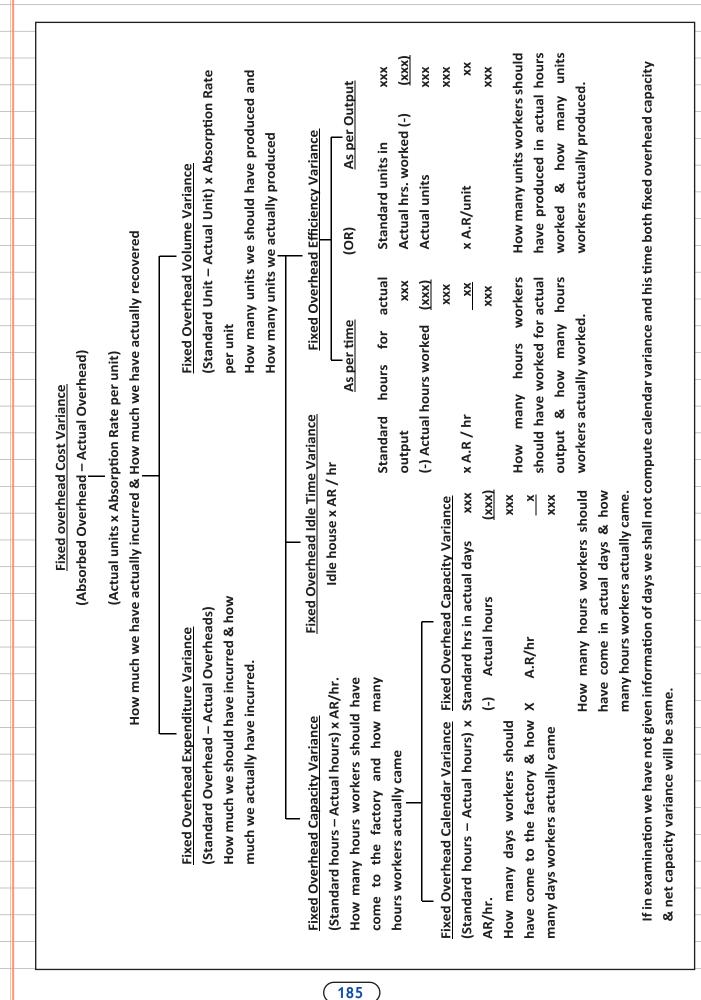
ways, as shown below:

 i) We find out the number of units that should have been produced in actual number of hours (net, excluding idle time). We compare this with the actual output and the difference is to be multiplied by the recovery rate per unit.

Efficiency Variance = [(Std. output in Actual Net hours - Actual output)] × Absorption rate p.u.

OR

ii) We find out the number of hours that should have been taken for the actual production and we compare this with actual number of hours (net, excluding idle time) taken. The difference is to be multiplied by the recovery rate per hour.
Efficiency Variance = (Std. hours for Actual Output - Actual Net hours) Absorption rate per hour



SHA

LASSE a Veranda Enterprise

J.K.

**INTER CA. – COSTING** 



	7EC .				
4. VARIABLE FACTORY OVERHEADS VARIANCES :					
The following is the chart showing variable factory overheads variances.					
TOTAL VARIABLE OVERI					
Variable Overhead	Variable Overhead				
Spending / Budget /	Efficiency / Utilization				
Expenditure Variance	Variance				
	Vanance				
Check :					
	Spending Variance + Utilization Variance				
Detailed Explanation :	B B				
i) Setting the Standards :					
, 3	epends on the actual output and therefore,				
	ne Standards are always for actual output.				
ii) Calculation of Variances :	92:				
Total Variable Overheads Cost Variance	e: sorpris				
This is the difference between total	. Standard Variable Cost and total actual				
variable cost.	0				
Variable Overheads Cost Variance =	Total Standard Cost - Total Actual Cost				
Variable Overheads Spending Variance	:				
This is just like labour rate of pay va	iance. Thus, we multiply the rate difference				
by the actual labour hours paid for.					
Variable Overheads Spending Varia	nce = (Standard Rate - Actual Rate) Actual				
hours					
Variable Overheads Utilization Variand	e:				
This is just like labour time varia	nce. Thus, we multiply the labour hours				
difference by the standard variable	overheads rate per hour.				
Variable Overheads Utilisation Var	iance = (Standard Hours - Actual Hours)				
Standard Rate					
Here, the actual no. of hours to be	used should be gross no. of hours if the				
variable overheads cost is incurred	during the idle time. if it is not incurred				
during the idle time, then, we shoul	d use net no. of hours.				



#### Note:

Though the analysis of Variable Overheads Cost Variance, as explained above is possible, normally people calculate only the total variable overheads cost variance. The other variances are not calculated normally. There are some obvious reasons for this. The Spending Variance is rarely controllable. (Example: Increase in the electricity rate) The Utilization variance comes into being if workers take more or less time and this factor is looked into when we calculate labour time variance. There is no point, in real life situation, in repeating the investigation. Thus, once workers take more time, variable overheads utilization also increases. Therefore, the people are not interested in analysing the total variable overheads cost variance. It may also be noted that labour hours are common for labour cost variances and

variable overheads cost variance.

### 5) SALES VARIANCES :

The chart is as shown below :

TOTAL SALES VALUE VARIANCE

Sales Price Variance

Sales Volume Variance

terprise

Sales Mix Variance Sales Qty. / Sub - Volume Variance

Market Share Variance

Market Size Variance

### NOTES:

1) Budget for Comparison : The sales targets are always for a period. The budget to be compared with the actual result has to be for the same period for which the actual results are given. Thus, whenever the budget is for the same period for which the actual results are given, the given budget itself is comparable with the actual and no revision is required. On the other hand, if the budget is not for the same period for which the actual results are given the actual results are given, the given budget are given, the given budget is not for the same period for which the actual results are given, the same period for which the actual results are given, the given budget is not for the same period for which the actual results are given, the given budget has to be revised to make it represent the same period for which the actual results are given. Since we are talking about revenue and not the expenses, it



is obvious that if actual quantity or price is mroe than the budget, then it gives us favourable variance.

 Total sales value variance : This is the difference between the budgeted sales and the actual sales.

Total Sales Value Variance = Total Budgeted Sales - Total Actual Sales

- Sales Price variance : This is just like material price variance and we get it by multiplying the sales price difference by actual quantity sold.
   Sales Price Variance = (Standard Sales Price Actual Sales Price) x Actual Sales
   Quantity
- 4) Volume Variance : This is just like material usage variance and we get it by multiplying the sales quantity difference of each product by standard selling price.

Sales Volume Variance = (Budgeted Sales Qty. - Actual Sales Qty.) × Standard Sales Price

5) Sales Mix Variance : This is very usual mix variance. Accordingly, we apply standard ratio to the actual total quantity sold and we develop standard sales mix.

We compare this with the actual sales mix and the difference is to be multiplied by standard selling price of each product.

Sales Mix Variance = (Standard Sales Mix for Actual Total Sales Qty. - Actual Sales mix) x Std. S.P.

6) Sales Qty./Sub-Volume Variance : This is just like material yield variance based on input and we get it by multiplying the total sales quantity difference by the standard average selling price per unit.

Sales Qty. Variance = (Total Std. Sales Qty. - Total Actual Sales Qty.) × Std. Weighted Avg. Sales Price p.u.

7) Market Share Variance : This is the change in total sales quantity due to change in market share. We multiply the actual market size by standard market share percentage to get standard sales quantity figure. We compare this with actual sales quantity and multiply the difference by standard average sales price per unit.

Market Share Variancce = Change in Sales Qty. due to charge in Mkt. Share × Std. Weighted Avg. S.P.P.U.

8) Market Size Variance : This is the change in total Sales quantity due to change in market size, multiplied by standard average sales per unit. We multiply the market size difference by standard market share percentage to get the change



in total sales quantity.

Market SIze Variance = Change in Sales Qty. due to Change in Mkt. Size x Std.

Weighted Avg. S.P.P.U.

**PROFIT VARIANCES** 

The Chart is as shown on the last page of notes on this chapter.

# NOTES:

- Like Sales, the profit targets are also for the period and whenever the given budget is not for the same period for which the actuals are given, the given budget has to be revised. Also, the actual profit being more would be a favorable variance.
- 2) Total Profit Variance : This is the difference between total budgeted profit and actual profit.
- (A) Profit Variance due to change in Sales :

This part of the chart is very similar to sales value variance chart. The only difference being the sales quantity difference is to be multiplied by standard sales price in sales value chart whereas the same quantity difference is to be multiplied by standard profit per unit in this part of the chart. The quantity variances in the two charts would be different only because of the difference between standard sales price and standard profit. The sales price variance in both charts is the same.

(i) Profit Variance due to change in S.P.

This is usual price variance which we get by multiplying actual sales quantity by the sales price difference.

- (ii) Profit Variance due to change in sales volume:
   We get this variance by multiplying the sales quantity difference of each product by the standard profit per unit.
- (iii) Profit Variance due to change in Sales Mix :
   This is usual mix variance and we get it by multiplying standard profit by the mix difference.
- (iv) Profit Variance due to change in Sales Qty.

This is usual quantity variance and we get it by multiplying the **total sales quantity** difference by standard average profit per unit.

(a) / (b) : These Variances are same as those in the sales chart, the only difference

being, we multiply the quantity difference by standard average net profit per unit.



(B) **Profit Variance due to change in Cost :** 

If only the total standard cost and actual cost per unit are given without
breakup into material cost, labour cost etc., then we calculate only the total
variance in the same way as we calculate sales price variance. Thus, we get it
my multiplying the cost difference by the actual quantity Produced per unit.
If the break-up of cost is given then all variances in respect of each cost item
are to be calculated by following usual principles applicable to a particular
cost item.

(i) Change in Material Cost :

These are usual material cost variances and we compare the standards for actual output with the actuals and get normal Material Cost Variances.

- (ii) Change in labour Cost :
   We follow usual principles applicable to labour cost variacnes and get the normal variances.
- (iii) Change in Variable Cost :
   We follow usual principles applicable to Variable Overheads cost Variances and get the normal variances.
- (iv) Change in Fixed Overheads Cost :
   We follow usual principles applicable to Fixed overheads cost variances and get the normal Variances.
- (v) Change in Administration / Fixed S & D overheads : (under financial accounting)
   As regards fixed expenses, we calculate only one variance which is Fixed
   Overheads expenditure variance. We calculate the same by comparing budgeted
   fixed overheads with actual Fixed Overheads. It should be noted that whereas
   Fixed production overheads cost variance is to be analysed into expenditure
   and volume variance, under absorption costing, the admn. and S & D fixed
   cost variance is only in respect of expenditure and there is nothing like volume
   variance here.

Under marginal costing, there would be only expenditure variance for all types of fixed overheads.

If there is variable S & D overheads given then we develop the standards for actual quantity sold and the standard S & D variable cost would be compared with actual S & D cost to get Total variable S & D cost variance.



Valuation of raw material stock and calculation of price variance

There are two methods for accounting for variances and the stock valuation as well as

the calculation of price variance would depend on the method of accounting selected.

The methods are :

- a) Single Plan
- b) Partial Plan

# A) Single Plan :

Under this method the price variance is based on actual quantity purchased and accordingly the stock would be obviously valued at standard price. The usual stock valuation methods like FIFO, LIFO, etc. have no relevance because the opening stock and closing stock would both be valued at standard price.

In case the standards are revised, then the opening stock valuation would be revised by valuing the quantity at revised standard price and the difference would be treated as the price variance of the period in which the revision takes price.

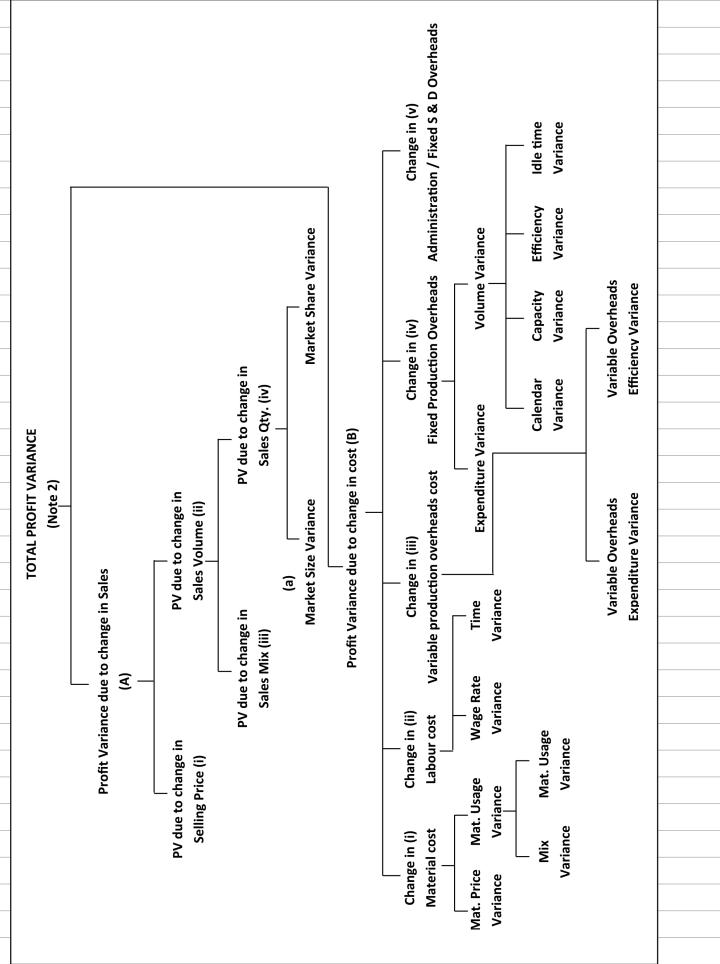
# B) Partial Plan :

Under this method, the price variance is based on actual quantity consumed and accordingly, the stock has to be valued at actual purchase price.

If the opening stock is there, purchased at a price other than the current purchase price, we need to follow FIFO or LIFO method for valuation of stock as well as calculation of price variance.

If may be noted that revision of standards would not effect the opening stock valuation because the opening stock is valued at actual price.







CLASSWORK SECTION

#### Question 1

The standard cost of a chemical mixture is as follows:

40% material A at ₹ 20 per kg.

60% material B at ₹ 30 per kg.

A standard loss of 10% of input is expected in production. The cost records for a period

showed the following usage :

95 kg material A at a cost of ₹18 per kg.

115 kg material B at a cost of ₹ 34 per kg.

The quantity produced was 180 kg. of good product.

Calculate all material variances.

#### Question 2

J.K. Ltd. manufactures NXE by mixing three raw materials. For every batch of 100 kg. of NXE, 125 kg. of raw materials are used. In April, 20X2, 60 batches were prepared to produce an output of 5,600 kg. of NXE. The standard and actual particulars for April, 20X2, are as follows:

Raw	Stan	dard	Act	ual
Materials	Mix	Price per kg.	Mix	Price per kg.
	(%)	(₹)	(%)	(₹)
А	50	20	60	21
В	30	10	20	8
С	20	5	20	6

Calculate all variances.

#### **Question 3**

X Ltd. manufactures product X which requires 2 hours of skilled men, 3 hours of semi-skilled men and 5 hours of unskilled men per unit at ₹ 5, 3 & 2 per hour respectively.
During January 2018, the production department reported output of 5000 units of product
X. The labour cost incurred was as detailed below:

Туре	Hours paid for	Rate per hour	
Skilled	9,000	₹7	
Semi-skilled	17,000	₹ 2.75	
Unskilled	30,000	₹1.50	
	56,000		



The total hours paid for included 1000 idle hours due to machine break down etc., out of which 500 hours pertained to skilled men, 400 hours pertained to semi - skilled men and balance to unskilled men.

#### **Required:**

- 1. Calculate labour cost variances.
- 2. Recalculate the labour cost variances, given that the break up of 1000 idle hours is not given.

#### **Question 4**

The standard labour employment and the actual labour engaged in a week for a job are as under:

	Skilled	Semiskilled	Unskilled	
	workers	workers	workers	
Standard no. of workers in the gang	32	12	6	
Actual no. of workers employed	28	18	4	
Standard wage rate per hour	3	2	1	
Actual wage rate per hour	4		2	

During the 40 hours working week, the gang produced 1,800 standard labour hours of work. Calculate:

- (a) Labour Cost Variance (b) Labour Rate Variance Labour Efficiency Variance (d) (c)
- (e)
- Labour Mix Variance
- Labour Yield Variance

### **Question 5**

The following information has been provided by a company:
-----------------------------------------------------------

5		<u> </u>
Number of units produced and sold		6,000
Standard labour rate per hour		₹8
Standard hours required for 6,000 units		-
Actual hours required		17,094 hours
Labour efficiency		105.3%
Labour rate variance		₹ 68,376 (A)
You are required to calculate:		
(i) Actual labour rate per hour	(ii)	Standard hours required for 6,000 units
(iii) Labour Efficiency variance	(iv)	Standard labour cost per unit
(v) Actual labour cost per unit.		





#### **Question 6**

	ABC Ltd. had prepared the following estimation for the month of April:					
		Quantity	Rate (₹)	Amount (₹)		
	Material-A	800 kg.	45.00	36,000		
	Material-B	600 kg	30.00	18,000		
	Skilled labour	1,000 hours	37.50	37,500		
	Unskilled labour	800 hours	22.00	17,600		
F						

Normal loss was expected to be 10% of total input materials and an idle labour time of 5% of expected labour hours was also estimated.

At the end of the month the following information has been collected from the cost accounting department:

The company has produced 1,480 kg. finished product by using the followings:

		Quantity	Rate (₹)	Amount (₹)	
Material - A		900 kg.	43.00	38,700	
Material - B		650 kg	32.50	21,125	
Skilled labour		1,200 hours	33.50	42,600	
Unskilled labour		860 hours	23.00	19,780	
You are required to calculate:		5 soll			
(i) Material Cost Variance;					
(ii) Material Price Variance;		90			
(iii) Material Mix Variance;					
(iv) Material Yield Variance;	3				

(iv) Material Yield Variance;

(v) Labour Cost Variance;

(vi) Labour Efficiency Variance and

(vii) Labour Yield Variance.

# **Question 7**

Following information is available from the books of Ex. Ltd.

	Standard data	Actual data	
Days	25	27	
Hours	5000	5500	
Units	2500	2550	
Overheads	50000	53000	
Idle hours		200	

You are required to compute fixed overheads cost variances and compute ratios in respect of fixed overheads.



Question 8			
Question 8 The following data has been collected from	the cost record	de ef a unit for	computing the
The following data has been collected from various fixed overhead variances for a period			Computing the
Number of budgeted working days	<u>u.</u>		25
Budgeted man-hours per day			6,000
Output (budgeted) per man-hour (in units) Fixed overhead cost as budgeted			₹ 1,50,000
v			27
Actual number of working days			
Actual man-hours per day			6,300
Actual output per man-hour (in-units) Actual fixed overhead incurred			
Calculate fixed overhead variances:			₹ 1,56,000
(a) Expenditure Variance		B	
(b) Volume Variance,			
(c) Fixed Cost Variance.			
		19	
Question 9			
SJ Ltd. has furnished the following informat	ion:	אזנ	
Standard overhead absorption rate per unit	7		₹ 20
Standard rate per hour	90 r		₹4
Budgeted production			12,000 units
Actual production			15,560 units
Actual overheads were ₹ 2,95,000 out of wh		xed .	
Actual hours	74,000		
Overheads are based on the following flexib	ole budget		
Production (units)	8,000	10,000	14,000
Total Overheads (₹)	1,80,000	2,10,000	2,70,000
You are required to calculate the following	g overhead var	riances (on ho	ur's basis) with
appropriate workings:	5		
(i) Variable overhead efficiency and expen	nditure variance	5	
(ii) Fixed overhead efficiency and capacity			
· · · · ·			





#### **Question 10**

The overhead expense budget for a factory producing to a capacity of 200 units per month is as follows:

Description of overhead	Fixed cost	Variable cost	Total cost	
	per unit in (₹)	per unit in (₹)	per unit in (₹)	
Power and fuel	1,000	500	1,500	
Repair and maintenance	500	250	750	
Printing and stationary	500	250	750	
Other overheads	1,000	500	1,500	
	₹ 3,000	₹ 1,500	4,500	

The factory has actually produced only 100 units in a particular month. Details of overheads actually incurred have been provided by the accounts department and are as follows:

Description of overhead	Actual cost	
Power and fuel	₹ 4,00,000	
Repair and maintenance	₹ 2,00,000	
Printing and stationary	₹ 1,75,000	
Other overheads	₹ 3,75,000	

You are required to compute the production volume variance and the overhead expenses variance.

### **Question 11**

Compute the sales variances (total, price and volume) from the following figures:

Product	Budgeted	Budgeted Price	Actual	Actual Price	
	quantity	per unit (₹)	quantity	per Unit (₹)	
Р	4,000	25	4,800	30	
Q	3,000	50	2,800	45	
R	2,000	75	2,400	70	
S	1,000	100	800	105	

# Question 12

SP Limited produces a product 'Tempex' which is sold in a 10 Kg. packet. The standard cost card per packet of 'Tempex' are as follows:

	(₹)	
Direct materials 10 kg @ ₹ 45 per kg	450	



Direct labour 8 hours @ ₹ 50 per hour	400	
Variable Overhead 8 hours @ ₹10 per hour	80	
Fixed Overhead	200	
	1,130	

Budgeted output for the third quarter of a year was 10,000 Kg. Actual output is 9,000

Kg. Actual cost for this quarter are as follows:

		(₹)	
	Direct materials 8,900 kg @ ₹ 46 per kg	4,09,400	
	Direct labour 7,000 hours @ ₹ 52 per hour	3,64,000	
	Variable Overhead incurred	72,500	
	Fixed Overhead incurred	1,92,000	

You are required to calculate:

(i) Material Usage Variance

(ii) Material Price Variance

- (iii) Material Cost Variance
- (iv) Labour Efficiency Variance
- (v) Labour Rate Variance
- (vi) Labour Cost Variance
- 1dranda Enterprise (vii) Variable Overhead Cost Variance
- (viii) Fixed Overhead Cost Variance.

# **Question 13**

The standard profit per unit of Y is ₹ 3/- ascertained as follows:

I		(₹)	
	Standard cost per unit		
	Materials (4 Kg at ₹ 1.50)	6.00	
	Labour (5 hours at ₹ 0.80)	4.00	
	Overheads -variable at ₹ 0.30 per hour	1.50	
	Fixed at ₹ 0.50 per hour	2.50	
	Total cost per unit	14.00	
	Profit per unit	3.00	
	Selling price	17.00	

The standard cost statement has been drawn up on the basis of the production and sales

of 4000 units per month as against the available capacity of 5000 units. For the month

of March, the following profit and loss emerged:



(₹)	(₹)	
	66,000	
21,000		
15,640		
5,200		
10,500	(52,340)	
	13,660	
	21,000 15,640 5,200	66,000 21,000 15,640 5,200 10,500 (52,340)

Failure of power led to idleness of 1,000 hours.

You are required to reconcile the actual and standard profits on the basis of variances.

A Granda Enterprise

199



Ø

 $\triangleright$ 



<1

# MARGINAL COSTING

# THEORY SECTION

#### 1. Absorption Costing v/s Marginal Costing:

Under adsorption costing, the fixed overheads (fixed production overheads under financial accounting system and fixed production and administration overheads under cost accounting system) are charged to the output. To the extent, the output remains unsold i.e. closing stock, its valuation would include not only the variable production cost but also the fixed overheads. This implies that part of the current period's fixed cost is effectively converted into an asset and carried forward and charged to the next period. Likewise the opening stock valuation also includes the fixed overheads of previous period.

Unlike that, under marginal costing, the fixed overheads are all treated as period cost items and are charged to the period rather than the output. Accordingly, the stock valuation includes only the variable factory or production cost and not the fixed charge.

For the normal accounting purposes, absorption costing is very widely accepted but for management accounting purpose, it is only the marginal costing technique that is to be used.

The profit and loss statement based on two different methods would give us two different profit figures and the difference would be only because of stock valuation, (difference in respect of opening and closing stock), and under cost accounting, under/over absorption, if it is carried forward.

Incidentally it may also be noted that usual analysis of fixed overheads variance, based on recovery, into expenditure variance, volume variance etc. presupposes that the company follows absorption costing. If at all it is specifically given that the company follows marginal costing then, the usual analysis is irrelevant and we need to calculate only one variance i.e. fixed overheads expenditure variance.



2.	Absorption	Costing:	Limitations:
----	------------	----------	--------------

- (i) Fixed cost treated as product cost.
- (ii) Fixed cost is included in closing stock.
- (iii) Entire fixed cost is not written off.
- (iv) The more the production, the more the profit.

## 3. Marginal Costing: Advantages:

- (i) Fixed cost treated as period cost.
- (ii) Fixed cost is not included in closing stock.
- (iii) Entire fixed cost is written off.
- (iv) The more the sales, the more the profit.

# 4. Other chapters under Marginal Costing :

- (i) Cost Sheet: Change in the form.
- (ii) Reconciliation: Marginal: Fixed cost written off.

Absorption: Difference may be carried forward under cost accounting.

- (iii) Overheads: Budgeted overheads not to be divided by budgeted level of activity.
- (iv) Process Costing: Factory fixed overheads not to be debited to process account.
- (v) Joint product / By product: Joint cost to be apportioned is joint variable factory cost.
- (vi) Integral / Non Integral: Factory fixed overhead/Fixed Admn. overhead to be transferred to cost of sales a/c.
- (vii) Budgetary control: Stock valuation to be divided by variable production cost per unit.
- (viii) Standard costing: Only expenditure variance (see part 4 for details)
- (ix) Contract costing: Work not certified (WUC) not be include fixed cost.
- (x) Operating costing
- (xi) Material cost control No change
- (xii) Labour cost control

### 5. Break-even analysis:

Vital presumptions:

This analysis, known as break-even analysis or contribution-margin analysis or cost

volume profit analysis is based on following three presumptions, it being used at planning stage.

(i) Sales price per unit always remains constant.

201



(ii) The variable cost per unit always remains constant.

(iii) The fixed cost for the period always remains constant.

This means that the contribution would always be some fixed percentage of sales.

Also the contribution-minus fixed cost is net profit just as contribution minus net

profit is fixed cost or fixed cost plus net profit is equal to contribution.

#### 6. Break even point:

This is financial break-even point. It is the level of sales required to get no loss and no profit situation. In other words, it is the level of sales that gives us the contribution which is exactly equal to the amount of fixed cost.

To get the break-even point, we need to know the amount of fixed cost and the relationship between sales and contribution (known as profit/volume ratio). Amount of fixed cost is the amount of contribution required and the P/v ratio is the rate at which contribution will be earned. By using these two, we can easily calculate break-even point. The break-even point can be expressed in terms of value or volume.

### 7. Profit-Volume ratio :

This is the relationship between the sales and contribution. Everytime sales are increased by  $\stackrel{?}{=} 100$  the contribution and therefore the net profit would increase by the amount which is at the rate of P/v ratio. Likewise everytime sales of  $\stackrel{?}{=} 100$  are lost, the contribution and therefore the net profit would be lost by the amount at the rate of P/v ratio.

#### 8. Margin of Safety :

This is the positive difference between the actual sales and the break even sales. The more the amount of margin of safety the more should be the safety that the company enjoys because, even if the sales fall by the amount of margin of safety, the company still would not make the losses. Thus, it is Actual sales minus Break even sales. This can be expressed in units or amount.

### 9. Margin of safety ratio :

This is margin of safety expressed as a percentage of the actual sales. Thus, it is margin of safety divided by actual sales. It implies that even if sales fall by the margin of safety percentage, the company still would be very safe in the sense that it will not be making losses. Net profit devided by contribution also gives this ratio. a Veranda Enterprise

J.K. SH

#### 10. General observations :

- (i) If sales and contribution at any given point of time are known then, by using the presumption that there is constant relationship between the two, we can get P/v ratio by dividing contribution by sales.
- (ii) If we have net profit of any two periods as also the sales of the same periods, the difference between two profit figures would be nothing but the amount of contribution, fixed cost remaining fixed, earned on sales which is the difference between two sales figures. When we divide contribution difference by sales difference, we get P/v ratio.
- (iii) Fixed cost is contribution on break even sales and therefore if any two of breakeven sales, P/v ratio and fixed cost are given to us, the third one we can calculate (e.g.. If we divide the fixed cost by the break even sales, we get the P/v ratio.).
- (iv) Margin of safety is sales above the break even point and the contribution earned above the break even point is net profit. In other words, net profit is contribution on margin of safety and therefore, if we divide net profit by margin of safety, we get the P/v ratio.
- (v) Given the sales, P/v ratio and fixed cost, we can easily calculate the expected net profit and likewise given the target net profit, fixed cost and P/v ratio, we can easily calculate the sales required to meet the profit target. Similarly given the sales, P/v ratio and the net profit, we can find out the expected fixed cost.
- (vi) All observations written above are subject to the vital presumptions written in note 5. Therefore, if the presumptions fails, then the calculations would have to be changed accordingly.

#### 11. Types of Break-Even Points :

- (i) The usual break-even point where normal fixed cost is considered.
- (ii) Cash Break-even point where only the cash fixed cost is considered.
- (iii) Shut down point where only the additional fixed charge is considered.
- (iv) Cost Break-even point.
- (v) Profit Break-even-point.

## 12. Determination of Profitable Mix:

(a) When there is NO limiting factor:

The total fixed cost to be incurred remaining constant, the product which offers more contribution per unit is more profitable product because it would maximise the total contribution and therefore the net profit. Accordingly, calculate



contribution per unit or the total contribution that each product makes and the product which offers highest contribution will be taken as most profitable one and so on. As long as the contribution per unit is positive, the product is profitable. The product priorities and withdrawal of a product should be decided on the basis of contribution that each product - offers and not the net profit. If the demand for various products is of complementary nature, then the total contribution based on various product combinations should be considered. Also, if the fixed cost changes, as the product mix changes, then, that should also be considered which means that the decision is based on net profit. However, absorption costing should be completely ignored for such decisions.

(b) When there is limiting factor:

Whenever some resources are required for products and are not adequately available, these resources become limiting factor. Likewise, if demand is not adequate, demand becomes limiting factor. If there are some limiting factors, then the product which gives more contribution per unit may not give more amount of total contribution because it may not make more profitable use of the limited resources.

In such cases, we can calculate contribution per unit of limiting factor and the product which offers more contribution per unit of limiting factor is to be treated as more profitable product and the product priority order is to be accordingly calculated. We divide the contribution per unit by the number of units of limiting factor required per unit of the product. If one limiting factor is on production side and the other on the sales side, then, we first calculate contribution per unit of limiting factor on production side and we decide on the product priority order. Keeping in mind that and the demand limitation of each product, we make the allocation of limited resources to get the most profitable product mix.

If there are two or more constraints on production side, then the most profitable mix can be developed either by graphical method (if there are only two products) or by simplex method (if we have three or more products).



# CLASSWORK SECTION

#### **Question 1**

XYZ Ltd. has a production capacity of 2,00,000 units per year. Normal capacity utilisation is reckoned as 90%. Standard variable production costs are ₹ 11 per unit. The fixed costs are ₹ 3,60,000 per year. Variable selling costs are ₹ 3 per unit and fixed selling costs are ₹ 2,70,000 per year. The unit selling price is ₹ 20. Actual fixed production cost ₹ 3,80,000. In the year just ended on 30th June, 20X4, the production was 1,60,000 units and sales were 1,50,000 units. The closing inventory on 30th June was 20,000 units. The actual variable production costs for the year were ₹ 35,000 higher than the standard.

- (i) Calculate the profit for the year
  - (a) by absorption costing method and
  - (b) by marginal costing method.
- (ii) Explain the difference in the profits

### Question 2

MNP Ltd sold 2,75,000 units of its product at ₹ 37.50 per unit. Variable costs are ₹ 17.50 per unit (manufacturing costs of ₹ 14 and selling cost ₹ 3.50 per unit). Fixed costs are incurred uniformly throughout the year and amount to ₹ 35,00,000 (including depreciation of ₹ 15,00,000). There is no beginning or ending inventories.

**Required:** 

Estimate breakeven sales level quantity and cash breakeven sales level quantity.

### **Question 3**

The ratio of variable cost to sales is 70%. The break-even point occurs at 60% of the capacity sales. Find the capacity sales when fixed costs are ₹ 90,000. Also compute profit at 75% of the capacity sales.

### Question 4

A single product company sells its product at ₹ 60 per unit. In 20X3, the company operated at a margin of safety of 40%. The fixed costs amounted to ₹ 3,60,000 and the variable cost ratio to sales was 80%. In 20X4, it is estimated that the variable cost will go up by 10% and the fixed cost will increase by 5%.

- (i) Find the selling price required to be fixed in 20X4 to earn the same P/V ratio as in 20X3.
- (ii) Assuming the same selling price of ₹ 60 per unit in 20X4, find the number of units required to be produced and sold to earn the same profit as in 20X3.



Question 5									
A company had incurred fixed expenses of ₹ 4,50,000, with sales of ₹ 15,00,000 and									
earned a profit of ₹ 3,00,000 during the first half year. In the second half, it suffered a									
loss of ₹ 1,50,000.									
Calculate:									
(i) The profit-volume ratio, break-	-even point and margin of	safety for t	he first half						
year.									
(ii) Expected sales volume for the se	econd half year assuming th	at selling pri	ice and fixed						
expenses remained unchanged o	during the second half year.	,							
(iii) The break-even point and marg	in of safety for the whole y	ear.							
Question 6									
The profit for the year of R.J. Ltd. wo	orks out to 12.5% of the co	apital emplo	yed and the						
relevant figures are as under:									
Sales	₹ 5,00,000								
Direct Materials	₹ 2,50,000								
Direct Labour	₹ 1,00,000	e							
Variable Overheads	₹ 40,000								
Capital Employed	₹4,00,000								
The new Sales Manager who has joir			-						
profit of about 23% on capital empl									
10% and simultaneously there is an	increase in Selling Price of	4% and an	overall cost						
reduction in all the elements of cost	by 2%.								
Required									
Find out by computing in detail the co	ost and profit for next year,	whether the	proposal of						
Sales Manager can be adopted.									
Question 7									
An automobile manufacturing compa	•	els of Cars. II	he budget in						
respect of model 007 for the month of	of March, 20X5 is as under:								
Budgeted Output 40,000 Units		₹ In lacs	₹ In lacs						
Variable Costs:									
Materials		264							
Labour		52							
			440						
Direct expenses		124	440						



Specific Fixed Costs	90		
Allocated Fixed Costs	112.50	202.50	
Total Costs		642.50	
Profit		57.50	
Sales		700.00	

#### Calculate:

- Profit with 10 percent increase in selling price with a 10 percent reduction in sales volume.
- (ii) Volume to be achieved to maintain the original profit after a 10 percent rise in material costs, at the originally budgeted selling price per unit.

#### Question 8

A company has a P/V ratio of 40%. By what percentage must sales be increased to offset: 20% reduction in selling price?

#### **Question 9**

An Indian soft drink company is planning to establish a subsidiary company in Bhutan to produce mineral water. Based on the estimated annual sales of 40,000 bottles of the mineral water, cost studies produced the following estimates for the Bhutanese subsidiary:

	Total annual	Percent of Total Annual		
	costs	Cost which is variable		
Material a	2,10,000	100%		
Labour	1,50,000	80%		
Factory Overheads	92,000	60%		
Administration Expenses	40,000	35%		

The Bhutanese production will be sold by manufacturer's representatives who will receive a commission of 8% of the sale price. No portion of the Indian office expenses is to be allocated to the Bhutanese subsidiary. You are required to

- (i) Compute the sale price per bottle to enable the management to realize an estimated
   10% profit on sale proceeds in Bhutan.
- (ii) Calculate the break-even point in rupee sales as also in number of bottles for the Bhutanese subsidiary on the assumption that the sale price is ₹ 14 per bottle.



#### **Question 10**

The product mix of a Gama Ltd. is as under:

		Prod		
		М	Ν	
	Units	54,000	18,000	
	Selling price	₹ 7.50	₹15.00	
	Variable cost	₹ 6.00	₹ 4.50	

Find the break-even points in units, if the company discontinues product 'M' and replace with product 'O'. The quantity of product 'O' is 9,000 units and its selling price and variable costs respectively are ₹ 18 and ₹ 9. Fixed Cost is ₹ 15,000.

#### **Question 11**

M.K. Ltd. manufactures and sells a single product X whose selling price is ₹ 40 per unit and the variable cost is ₹ 16 per unit.

If the Fixed Costs for this year are ₹ 4,80,000 and the annual sales are at 60% margin of safety, calculate the rate of net return on sales, assuming an income tax level of do Enterprise 40%

**Question 12** 

You are given the following data:

		Sales	Profit	
	Year 1	₹ 1,20,000	₹ 8,000	
	Year 2	₹ 1,40,000	₹ 13,000	

Find out -

- P/V ratio, (i)
- (ii) B.E. Point,
- (iii) Profit when sales are ₹ 1,80,000,
- (iv) Sales required earn a profit of ₹ 12,000,
- (v) Margin of safety.

#### **Question 13**

Tourus Ltd. produces three products A,B, and C, from the same manufacturing facilities.

The cost and other details of the three produce are as follows :

	Α	В	С	
Selling price / unit (₹)	200	160	100	
Variable cost / unit (₹)	120	120	40	



Maximum production per month (unit)	5,000 or	8,000 or	6,000	
Maximum demand per month (units)	2,000	4,000	2,400	

Processing hours cannot be increased beyond 200 hours per month. Fixed cost is ₹ 2,76,000/- p.m.

You are required to :

- (i) Compute the most profitable product mix
- (ii) Compute the overall break-even sales of the company for the month based on the mix calculated in (a) above.

### Question 14

X Ltd. supplies spare parts to an air craft company Y Ltd. The production capacity of X Ltd. facilitates production of any one spare part for a particular period of time. The following are the cost and other information for the production of the two different spare

1	parts A and B:			
	Per unit	Part A	Part B	
	Alloy usage	<b></b>	1.6 kgs.	
	Machine Time: Machine A	0.6 hrs.	0.25 hrs.	
	Machine Time: Machine B	0.5 hrs.	0.55 hrs.	
	Target Price (₹)	145	115	
				_

Total hours available

Machine A : 4,000 hours Machine B : 4,500 hours

Alloy available is 13,000 kgs. @ ₹ 12.50 per kg.

Variable overheads per machine hour Machine A: ₹ 80

Machine B: ₹ 100

#### **Required:**

- (i) Identify the spare part which will optimize contribution at the offered price.
- (ii) If Y Ltd. reduces target price by 10% and offers ₹ 60 per hour of unutilized machine hour, what will be the total contribution from the spare part identified above?

# Question 15

(	(a) You are given the following data for the coming year for a factory.						
	Budgeted output	8,00,000 units					
	Fixed expenses	40,00,000					



Variable expenses per unit	₹100
Selling price per unit	₹ 200

Draw a break-even chart showing the break-even point.

(b) If price is reduced to ₹ 180, what will be the new break-even point?

# **Question 16**

The following are cost data for three alternative ways of processing the clerical work for cases brought before the LC Court System:

			A Manual		B Se	emi-	C Full	y-	
			(₹	·)	Autom	natic (₹)	Automa	tic (₹)	
hly fixed o	costs:								
oancy				15,000		15,000	1	5,000	
tenance c	ontract				B	5,000	1	0,000	
ment lea	se					25,000	1,0	0,000	
variable c	osts (per report):								
lies				40	9	80		20	
ur			₹200	5 hrs x	₹ 60(	1 hr x ₹	₹ 20 (0.	.25 hr	
				₹ 40)	5	60)	×	:₹80)	
tenance co ment lea variable co lies	se	C		40 5 hrs x	16	5,000 25,000 80 1 hr x ₹	1 1,0 ₹ 20 (0.	0,000 0,000 20 .25 hr	

Required:

(i) Calculate cost indifference points. Interpret your results.

(ii) If the present case load is 600 cases and it is expected to go up to 850 cases in near future, which method is most appropriate on cost considerations?

Question 17

A company can make any one of the 3 products X, Y or Z in a year. It can exercise its option only at the beginning of each year.

Relevant information about the products for the next year is given below.

	×	Y	Z	
Selling Price (₹ / unit)	10	12	12	
Variable Costs (₹ / unit)	6	9	7	
Market Demand (unit)	3,000	2,000	1,000	
Production Capacity (unit)	2,000	3,000	900	

Total Fixed costs for all products: ₹ 30,000

**Required:** 

Compute the opportunity costs for each of the products.



#### Question 18

Two manufacturing companies A and B are planning to merge. The details are as follows:						
		А	В			
	Capacity utilisation (%)	90	60			
	Sales (₹)	63,00,000	48,00,000			
	Variable Cost (₹)	39,60,000	22,50,000			
	Fixed Cost (₹)	13,00,000	15,00,000			

Assuming that the proposal is implemented, calculate :

(i) Break-Even sales of the merged plant and the capacity utilization at that stage.

(ii) Profitability of the merged plant at 80% capacity utilization.

(iii) Sales Turnover of the merged plant to earn a profit of ₹ 60,00,000.

(iv) When the merged plant is working at a capacity to earn a profit of ₹ 60,00,000, what percentage of increase in selling price is required to sustain an increase of 5% in fixed overheads.

#### Question 19

PQR Ltd. manufactures medals for winners of athletic events and other contests. Its manufacturing plant has the capacity to produce 10,000 medals each month. The company has current production and sales level of 7,500 medals per month. The current domestic market price of the medal is ₹ 150.

The cost data for the month of August 2021 is as under:

		(₹)
	Variable costs:	
	- Direct materials	2,62,500
	- Direct labour cost	3,00,000
	- Overhead	75,000
I	Fixed manufacturing costs	2,75,000
	Fixed marketing costs	1,75,000
I		10,87,500

PQR Ltd. has received a special one-time only order for 2,500 medals at ₹ 120 per medal. **Required:** 

(i) Should PQR Ltd. accept the special order? Why? EXPLAIN briefly.

 Suppose the plant capacity was 9,000 medals instead of 10,000 medals each month. The special order must be taken either in full or rejected totally. ANALYSE whether PQR Ltd. should accept the special order or not.



#### Question 20

NN Ltd. manufactures automobiles accessories and parts. The following are the total

Direct materials cost	₹ 375 per unit
Direct labour cost	₹ 80 per unit
Variable factory overhead	₹16 per unit
Fixed factory overhead	₹ 500 lakhs

The purchase price of the component is ₹ 485. The fixed overhead would continue to be

incurred even when the component is bought from outside.

**Required:** 

- (a) Should the part be made or bought from outside considering that the present facility when released following a buying decision would remain idle?
- (b) In case the released capacity can be rented out to another manufacturer for ₹ 32,00,000 having good demand. What should be the decision?

# Question 21

Mr. X has ₹ 2,00,000 investments in his business firm. He wants a 15 per cent return on his money. From an analysis of recent cost figures, he finds that his variable cost of operating is 60 per cent of sales, his fixed costs are ₹ 80,000 per year. Show Computations to anwer the following questions:

(i) What sales volume must be obtained to break even?

(ii) What sales volume must be obtained to get 15 per cent return on investment?

(iii) Mr. X estimates that even if he closed the doors of his business, he would incur
 ₹25,000 as expenses per year. At what sales would he be better off by locking his

business up?



# HOMEWORK SECTION

#### **Question 1**

A company sells its product at ₹ 15 per unit. In a period, if it produces and sells 8,000 units, it incurs a loss of ₹ 5 per unit. If the volume is raised to 20,000 units, it earns a profit of ₹ 4 per unit. Calculate break-even point both in terms of Value as well as in units.

# **Question 2**

Refer Question 11 of Classwork Section. Now Solve following additional required parts. For the next year, it is proposed to add another product line Y whose selling price would be ₹ 50 per unit and the variable cost ₹ 10 per unit. The total fixed costs are estimated at ₹ 6,66,600. The sales mix of X : Y would be 7 : 3. At what level of sales next year, would M.K. Ltd. break even? Give separately for both X and Y the breakeven sales in rupee and quantities.

# **Question 3**

XY Ltd. makes two products X and Y, whose respective fixed costs are F1 and F2. You are given that the unit contribution of Y is one fifth less than the unit contribution of X, that the total of F1 and F2 is ₹ 1,50,000, that the BEP of X is 1,800 units (for BEP of X F2 is not considered) and that 3,000 units is the in difference point between X and Y. (i.e. X and Y make equal profits at 3,000 unit volume, considering their respective fixed costs). There is no inventory build up as whatever is produced is sold.

**Required:** 

Find out the values F1 and F2 and units contributions of X and Y.

213



# IMPORTANT THEORY QUESTIONS FOR EXAMINATION

#### **Question 1**

Distinguish between: Marginal Costing and Differential Costing

#### Answer

Marginal Costing and Differential Costing

Marginal Costing is defined as the 'Ascertainment of marginal costs and of the effect on profit of changes in volume or type of output by differentiating between fixed costs and variable costs'.

Differential Costing is defined as the technique of costing which uses differential costs and / or differential revenues for ascertaining the acceptability of an alternative. The technique may be termed as incremental costing when the difference is increase in costs and decremental costing when the difference is decrease in costs. The main points of distinction between marginal costing and differential costing are as below :

- (a) The technique of marginal costing requires a clear distinction between variable costs and fixed costs whereas no such distinction is made in the case of differential costing.
- (b) In marginal costing, margin of contribution and contribution ratio are the main yard sticks for performance evaluation and for decision making whereas under differential costs analysis, differential costs are compared with the incremental or decremental revenue (as the case may be) for arriving at a decision.
- (c) Differential cost analysis is possible in both absorption costing and marginal costing,
   where as marginal costing in itself is a distinct technique.
- (d) Marginal cost may be incorporated in the cost accounting system whereas differential costs are worked out separately.

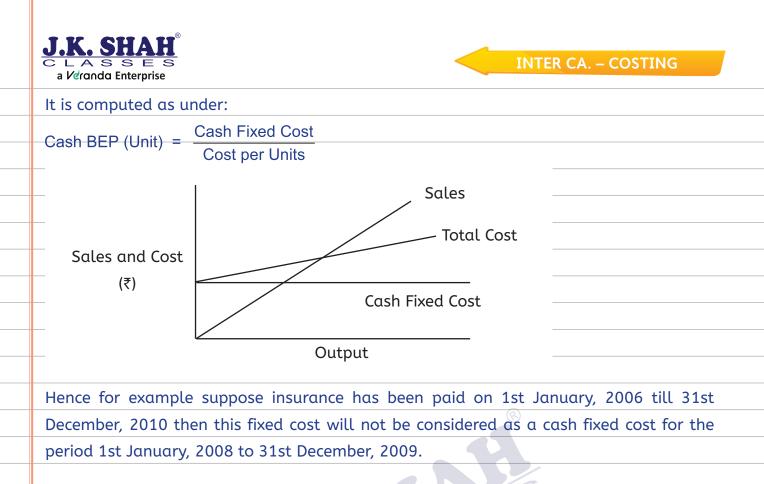
#### **Question 2**

Explain and illustrate cash break-even chart.

(3 Marks, May 2008)

#### Answer

In cash break-even chart, only cash fixed costs are considered. Non-cash items like depreciation etc. are excluded from the fixed cost for computation of break-even point. It depicts the level of output or sales at which the sales revenue will equal to total cash outflow.



# **Question 3**

Elaborate the practical application of Marginal Costing. Enterp

(4 Marks, November 2013)

# Answer

Practical applications of Marginal costing:

- Pricing Policy: Since marginal cost per unit is constant from period to period, firm (i) decisions on pricing policy can be taken particularly in short term.
- (ii) Decision Making: Marginal costing helps the management in taking a number of business decisions like make or buy, discontinuance of a particular product, replacement of machines, etc.
- (iii) Ascertaining Realistic Profit: Under the marginal costing technique, the stock of finished goods and work-in-progress are carried on marginal cost basis and the fixed expenses are written off to profit and loss account as period cost. This shows the true profit of the period.
- (iv) Determination of production level: Marginal costing helps in the preparation of break- even analysis which shows the effect of increasing or decreasing production activity on the profitability of the company.



# **Question 4**

What do you understand by Key factor? Give two examples of it.

(2 Marks, May 2010)

#### Answer

Key factor is a factor which at a particular time or over a period limits the activities of an undertaking. It may be the level of demand for the products or service or it may be the

shortage of one or more of the productive resources.

Examples of key factors are:

- (a) Shortage of raw material. (d) Sales capacity available.
- (b) Shortage of Labour. (e)
- (c) Plant capacity available.

# Question 5

What is the meaning of Margin of Safety (MOS)? State the relationship between Operating Leverage and Margin of Safety Ratio.(4 Marks, November 2013)

Cash availability

### Answer

Margin of Safety (MoS) is the excess of total sales over the Break even sales. MoS defines the amount upto which level sales can decline be fore occurring loss. Therefore

MoS = Total Sales - Break even sales and MoS ratio =  $\frac{\text{Sales - Break even Sales}}{\text{Sales}}$ 

Break even sales (BE sales) will depend on contribution margin (BE sales = Fixed Cost ÷ Contribution margin). Contribution margin is related to operating leverage also. Operating leverage is calculated as Contribution ÷ Operating profit and contribution margin plays an important role in it. If sales are expected to increase, higher operating leverage will result in higher profit. When sales are expected to decrease, lower operating leverage will result in higher profit. Higher variable cost and lower fixed cost will result into higher MoS and risk will be lower and vice versa.

So like Operating leverage, MoS is a measure of risk as to what extent an organisation is exposed to change in sales volume.





<

0

 $\triangleright$ 

# **APPLICATIONS**

# CLASSWORK SECTION

# Question 1

Following are the data pertaining to Infotech Pvt. Ltd, for the year 20X6-X7

Particulars	(₹)	
Salary to Software Engineers (5 persons)	15,00,000	
Salary to Project Leaders (2 persons)	9,00,000	
Salary to Project Manager	6,00,000	
Repairs & maintenance	3,00,000	
Administration overheads	12,00,000	
		,

The company executes a Project XYZ, the details of the same as are as follows:

Project duration - 6 months

One Project Leader and three Software Engineers were involved for the entire duration of the project, whereas Project Manager spends 2 months' efforts, during the execution of the project.

Travel expenses incurred for the project - ₹ 1,87,500

Two Laptops were purchased at a cost of ₹ 50,000 each, for use in the project and the life

of the same is estimated to be 2 years.

Prepare Project cost sheet.

### **Question 2**

The loan department of a bank performs several functions in addition to home loan application processing task. It is estimated that 25% of the overhead costs of loan department are applicable to the processing of home-loan application. The following information is given concerning the processing of a loan application:

	Particulars	(₹)	
	Direct professional labor		
	Loan processor monthly salary:	80,000	
	(4 employees @ ₹ 20,000 each)		



Loan department overhead costs (monthly)		
Chief loan officer's salary	5,000	
Telephone expenses	750	
Depreciation Building	2,800	
Legal advice	2,400	
Advertising	400	
Miscellaneous	650	
Total overhead costs	12,000	

You are required to compute the cost of processing home loan application on the assumption that one hundred home loan applications are processed each month.

# Question 3

A company is engaged in the manufacture of specialised sub-assemblies required for certain electronic equipment. The company envisages that in the month of December the sales will take a pattern in the ratio of 3: 4: 2 respectively of sub-assemblies, ACB, MCB and DP.

The following is the schedule of components required for manufacture:

				Lorpi			
Sub-assembly Selling Component requirements							
		Price	Base board	IC08	IC12	IC26	
	ACB	520	1	8	4	2	
	МСВ	3 500	1	2	10	6	
	DP	350	1	2	4	8	
	Purchase price (₹)		60	20	12	8	

The direct labour time and variable overheads required for each of the sub-assemblies are:

### Labour hours per sub – assembly

	Grade A	Grade B	Variable overheads	-
			per sub – assembly (₹)	
ACB	8	16	36	
МСВ	6	12	24	
DP	4	8	24	
Direct wage rate per hour (₹)	5	4		

The labourers work 8 hours a day for 25 days a month.

a Varanda Enterprise

**INTER CA. – COSTING** 

The opening stocks of sub-assemblies and components for December, 20X2 are as under:

Sub-assemblies	Units	Components	Units	
ACB	800	Base Board	1,600	
МСВ	1,200	IC08	1,200	
DP	2,800	IC12	6,000	
		IC26	4,000	

Fixed overheads amount to ₹ 7, 57,200 for the month and a monthly profit target of ₹ 12 lacs has been set.

The company is eager for a reduction of closing inventories for December of Sub assemblies and components by 10% of quantity as compared to the opening stock.

Prepare the following budgets for December :

- (a) Sales budget in quantity and value.
- (b) Production budget in quantity
- (c) Component usage budget in quantity.
- Component purchase budget in quantity and value. (d)
- (e) Manpower budget showing the number of workers and the amount of wages nterprise payable.

### **Ouestion 4**

TQM Ltd. has furnished the following information for the month ending 30th June

,,,,,,,,,,,,,,,,,,,,,,,,,,,,,,,,,,,,,,,				
	Master Budget	Actual	Variance	
Units produced and sold	80,000	72,000		
Sales (₹)	3,20,000	2,80,000	40,000 (A)	
Direct material (₹)	80,000	73,600	6,400 (F)	
Direct wages (₹)	1,20,000	1,04,800	15,200 (F)	
Variable overheads (₹)	40,000	37,600	2,400 (F)	
Fixed overhead (₹)	40,000	39,200	800 (F)	
Total Cost	2,80,000	2,55,200		

The Standard costs of the products are as follows:

	Per unit (₹)	
Direct materials (1 kg. at the rate of ₹ 1 per kg.)	1.00	
Direct wages (1 hour at the rate of ₹ 1.50)	1.50	
Variable overheads (1 hour at the rate of ₹ 0.50)	0.50	
Actual results for the month showed that 78,400 kg. of material were us	ed and 70,400	
labour hours were recorded		

# J.K. SH

a Veranda Enterprise

Dog	uirod	•
ney	uired	•

- (i) Prepare Flexible budget for the month and compare with actual results.
- (ii) Calculate Material, Labour, Sales Price, Variable Overhead and Fixed Overhead expenditure Variance and Sales Volume (Profit) Variance.

# **Question 5**

Following data is available for DKG and Co:

Standard working hours	8 hours per day of 5 days per	
	week	
Maximum capacity	50 employees	
Actual working	40 employees	
Actual hours expected to be worked per four week	6,400 hours	
Std. hours expected to be earned per four weeks	8,000 hours	
Actual hours worked in the four- week period	6,000 hours	
Standard hours earned in the four- week period	7,000 hours.	

The related period is of 4 weeks. In this period there was a one special day holiday due <u>Standa Enterr</u> to national event. Calculate the following ratios:

(1) Efficiency Ratio,

(2) Activity Ratio,

(3) Calendar Ratio,

(4) Standard Capacity Usage Ratio,

(5) Actual Capacity Usage Ratio.

(6) Actual Usage of Budgeted Capacity Ratio.

### **Question 6**

Your company uses a historical cost system and applies overheads on the basis of "predetermined" rates. The following are the figure from the Trial Balance as at 30th September:

Manufacturing overheads	₹ 4,26,544 Dr.
Manufacturing overheads applied	₹3,65,904 Cr.
Work-in-progress	₹ 1,41,480 Dr.
Finished goods stocks	₹2,30,732 Dr.
Cost of goods sold	₹ 8,40,588 Dr.

Give two methods for the disposal of the unabsorbed overheads and show the profit implications of each method.





# Solution to Q.1

Project Cost Sheet for Project XYZ					
	Total	Cost			
Particulars	Amt.	Amt.			
Salaries					
Software Engineers	4,50,000				
Project Leaders	2,25,000				
Project Manager	1,00,000	7,75,000			
Other Expenses [Repairs & Maintenance and Administration					
Overheads]		3,87,500			
Travel Expenses		1,87,500			
Depreciation of Laptop	B	25,000			
Total		13,75,000			
W.N. 1 Salaries					
Software Engineers	19				
3 Persons 6 Months	4,50,000				
15,00,000 X 5 Persons X 12 Months	n.				
15,00,000 X 5 Persons X 12 Months	,				
Project Leaders					
1 Persons 6 Months	2,25,000				
9,00,000 X 2 Persons 12 Months					
Project Manager					
6,00,000 X 1 Persons 2 Months	1,00,000				
1 Person 12 Months					
W.N. 2 Other Expenses					
Repairs and Maintenance 3,00,000					
Administration Overheads <u>12,00,000</u>	15,00,000				
<u>Salaries</u>					
Software Engineers 15,00,000					
Project Leaders 9,00,000					
Project Manager6,00,000	30,00,000				
Salaries Other Exp.					
30,00,000 15,00,000	3,87,500				
7,75,000 ???					



•				
W.N. 3 <u>Depreciation</u>	n of Laptop			
Total Cost of Laptops	50,000/Laptop X	2 Laptops 1	,00,000	
1,00,000 - 0	6		25,000	
2 Years	0 p.a. X 12			
Note: Since the projec	ct was undertaken by the	company, some p	art of othe	r expenses
must have been incur	red for the Project XYZ and	hence we have n	o choice but	t to charge
some amount of these	e expenses to Project XYZ o	is well. In the I.T. I	ndustry, sin	ce Salaries
are considered one of	the major component of e	expenditure, we he	ave apporti	oned other
expenses on the basis	of Salaries. Alternatively, o	any other suitable	basis could	have been
taken.				
Solution to Q.3				
Profit Required		12,00,00	0	
Fixed Cost		7,57,20	<u>0</u>	
Desired Contribution		19,57,20	0	
Calculation of Contrib	oution Per Unit	5/. 9		
Particulars		ACB	MCB	DP
Selling Price Per Unit	S	520	500	350
Variable Cost Per Unit		Enr		
Materials BB	J	60	60	60
	C Vera.	[1 X 60]	[1 X 60]	[1 X 60]
IC 08	- 3 -	160	40	40
		[8 X 20]	[2 X 20]	[2 X 20]
IC 12		48	120	48
		[4 X 12]	[10 X 12]	[4 X 12]
IC 26		16	48	64
		[2 X 8]	[6 X 8]	[8 X 8]
Labour Grade	Α	40	30	20
		[8 X 5]	[6 X 5]	[4 X 5]
Grade	В	64	48	32
		[16 X 4]	[12 X 4]	[8 X 4]
Variable Overheads		36	24	24
Total Variable Cost P	er Unit V	424	370	288
Contribution Per Unit	S - V	96	130	62

(222



a Veranda Entei	rprise				
Let the tota	l number of units to be sold be x.				
Sales Ratio	3:4:2				
Number of U	nits to be sold per product				
ACB	0.33x Units				
MCB	0.44x Units				
DP	0.22x Units				
Total Contrib	oution				
ACB	0.33x Units X 96 p.u. 32.00	x			
MCB	0.44x Units X 130 p.u. 57.78	x			
DP	0.22x Units X 62 p.u. <u>13.78</u>	<u>x_</u>			
	103.5	бх			
103.56x =	19,57,200				
x =	19,57,200 18,900	B			
	103.56				
Total Numb	er of Units to be sold = x =	18,900 Units	5		
		5	2		
			9		
	ACB	МСВ		DP	
	3	<u>4</u>		2	
	6,300 Units	8,400 Units	5	4,200 Units	
	C Lidran				
	Sales Budget				
Particulars		ACB	MCB	DP	
		6 2 2 2	0 / 00	1 2 2 2	

Budgeted Sales Quantity	6,300	8,400	4,200	
X Budgeted Selling Price Per Unit	X 520	X 500	X 350	
Budgeted Sales Amount	32,76,000	42,00,000	14,70,000	

 Production Budget								
Particulars	ACB	MCB	DP					
Budgeted Sales Quantity	6,300	8,400	4,200					
[+] Budgeted Closing Stock Quantity [Op. St 10%]	720	1,080	2,520					
[-] Budgeted Opening Stock Quantity	[800]	[1,200]	[2,800]					
Budgeted Production Quantity	6,220	8,280	3,920					

(223)



L	Component Usage Budget [Consumption Budget]								
	Particular	S	BB	IC 08	IC 12	IC 26			
	ACB	6,220 Units	6,220	49,760	24,880	12,440			
			[6,220 X 1]	[6,220 X 8]	[6,220 X 4]	[6,220 X 2]			
	МСВ	8,280 Units	8,280	16,560	82,800	49,680			
			[8,280 X 1]	[8,280 X 2]	[8,280 X 10]	[8,280 X 6]			
	DP	3,920 Units	3,920	7,840	15,680	31,360			
			[3,920 X 1]	[3,920 X 2]	[3,920 X 4]	[3,920 X 8]			
	Total		18,420	74,160	1,23,360	93,480			
1									

Component Purchase Budget								
Particulars	BB	IC 08	IC 12	IC 26				
Budgeted Consumption Quantity	18,420	74,160	1,23,360	93,480				
[+] Budgeted Closing Stock	1,440	1,080	5,400	3,600				
Quantity [Op. St 10%]								
[-] Budgeted Opening Stock	[1,600]	[1,200]	[6,000]	[4,000]				
Quantity			ise					
Budgeted Production Quantity	18,260	74,040	1,22,760	93,080				
X Budgeted Purchase Cost Per	X 60	X 20	X 12	X 8				
Unit	d	D.						
Budgeted Purchase Amount	10,95,600	14,80,800	14,73,120	7,44,640				
3	V							

Labour Budget								
Deutieuleure	Grade A	Grade B						
Particulars	Hours	Hours						
ACB 6,220 Units	49,760	99,520						
	[6,220 X 8]	[6,220 X 16]						
MCB 8,280 Units	49,680	99,630						
	[8,280 X 6]	[8,280 X 12]						
DP 3,920 Units	15,680	31,360						
	[3,920 X 4]	[3,920 X 8]						
Total Hours	1,15,120	2,30,240						
X Rate Per Hour	X 5	X 4						
Budgeted Labour Cost	5,75,600	9,20,960	14,96,560					

(224)



_		-							
	<u>Calculati</u>	on of Numbe	r of Workers						
	Grade A	Labour	Hours	Grade B	Labou	r F	lours		
		1	200		1		200		
		???	1,15,120		???	2,3	0,240		
		575.60 i.e	576 Labourers		1,151.20	i.e. 1,15	52 Labour	ers	
	Solution								
		ciency Ratio							
		tandard Ho	<u> </u>			7,000	X 100	116.67%	
		Actual Hou	ſS			6,000			
		ivity Ratio	IKC			7 000			
_		tandard Hou udgeted Hou	<u> </u>			7,000 ^{®)} 6,400	X 100	109.38%	
	DI		C IX			0,400			
	3. Cal	endar Ratio					3		
		vailable Wo	orking Days			19	0.		
		udgeted Wo		× 100	-6-	20	X 100	95.00%	
				9	Ente				
	4. Sta	ndard Capac	ity Usage Ratio	P 0	0				
		Budgeted I	Hours in Actual	Period		6,400		22.222	
	Po	ossible Hour	s in the Budget	ed Period	X 100 -	8,000	- X 100	80.00%	
	5. Act	ual Capacity	Usage Ratio						
		Actual Ho	ours in Actual P	eriod	X 100 -	6,000	- X 100	75.00%	
	Po	ossible Hour	s in the Budget	ed Period	X 100	8,000	X 100	13.0070	
	6. Act		Budgeted Capac						
			ours in Actual P		x 100 -	6,000	- X 100	93.75%	
		Budgeted I	Hours in Actual	Period		6,400			
	Solution	to 0.6							
	Solution	Overheads		4,26,544	4				
		ed Overhead	ls	3,65,904					
	Differen			60,640	T				
	Decisior				sorption				
_					1				
				(225)	)				



Method I : Carry Forward Underabsorption to next year

Under this method, Underabsorption will be carried forward to next year. There will be no effect on current year's profit.

Manufacturing Overheads Control Account								
Particulars	Amt.	Particulars	Amt.					
To G.L.A./C.L.C. A/C	4,26,544	By W.I.P.L.C. A/C	3,65,904					
		By Balance c/f	60,640					
		(Underabsorption, carry						
		forward)						
	4,26,544		4,26,544					

Method II : Adjust through Cost of Sales / Costing P & L Account

# Manufacturing Overheads Control Account

Particulars	Amt.	Particulars	Amt.				
To G.L.A./C.L.C. A/C	4,26,544	By W.I.P.L.C. A/C	3,65,904				
		By Costing P & L A/C	60,640				
		(Underabsorption, written off)	1				
	4,26,544	e lorphi	4,26,544				
Ente							

# Method III : Adjust through Supplementary Rate System

Under this method, Under/overabsorption is adjusted with that cost item due to which Under/over absorption has come into existence.

Particulars	Amount of Underabsorption to be allocated	
Work In Progress	7,074	
Finished Goods	11,537	
Cost Of Goods Sold	42,029	

Dr Manufacturing Overheads Control Account Cr							
Particulars	Amt.	Particulars	Amt.				
To G.L.A./C.L.C. A/C	4,26,544	By W.I.P.L.C. A/C	3,65,904				
		By W.I.P.L.C. A/C	7,074				
		BY F.G.L.C. A/C	11,537				
		BY C.O.S. A/C	42,029				
	4,26,544		4,26,544				



	SHAH SSES la Enterprise	® <u>-</u>			INTER CA. – COSTING
W.N.	W.I.P.	1,41,480	W.I.P.	12,12,800	60,640
	F.G.	2,30,732		1,41,480	???
	C.O.S.	8,40,588	F.G.	12,12,800	60,640
	Total	12,12,800		2,30,732	???
			C.O.S.	12,12,800	60,640
				8,40,588	???
Stock of	W.I.P wil	l increase by	7,074. Stock	k of Finished Goods	s will increase by 11,537.
Profit wi	ll reduce l	by 42,029.			
				,	
				(	8
					6
				5//	
				Scoterpri	<u>s</u> e
				G Lorph	
				Ente	
				du l	
		6	12101		
			3		





HOMEWORK SECTION

#### **Question 1**

A Ltd., manufactures two products A and B. The manufacturing division consists of two production departments P1 and P2 and two service departments S1 and S2.

Budgeted overhead rates are used in the production departments to absorb factory

overheads to the products. The rate of Department P1 is based on direct machine hours,

while the rate of Department P2 is based on direct labour hours. In applying overheads,

the pre-determined rates are multiplied by actual hours.

For allocating the service department costs to production departments, the basis adopted is as follows:

- (i) Cost of Department S1 to Department P1 and P2 equally, and
- (ii) Cost of Department S2 to Department P1 and P2 in the ratio of 2:1 respectively.

**S1** 

6,00,000

4, 50,000

The following budgeted and actual data are available:

Annual profit plan data:

Factory overheads budgeted for the year:

Departments P1

Janda Estite **P2** 21, 75,000

25, 50,000

Budgeted output in units:

Product A 50,000; B 30,000.

Budgeted raw-material cost per unit:

Product A ₹ 120; Product B ₹ 150.

Budgeted time required for production per unit:

Department P1	•	Product A : 1.5 machine hours
		Product B : 1.0 machine hour
Department P2	•	Product A : 2 Direct labour hours
		Product B : 2.5 Direct labour hours

Average wage rates budgeted in Department P2 are:

Product A - ₹ 72 per hour and Product B - ₹ 75 per hour.

All materials are used in Department P1 only.

Actual data: (for the month o	f July, 20X1)
Units actually produced:	Product A: 4,000 units
	Product B: 3,000 units



Actual direct machine hours worked in Department P1:

On product A 6,100 hours, Product B 4,150 hours.

Actual direct labour hours worked in Department P2:

On product A 8,200 hours, Product B 7,400 hours.

Costs actually incurred:

	₹	₹
	Product A	Product B
Raw materials	4, 89,000	4, 56,000
Wages	5, 91,900	5, 52,000
	₹	₹
Overheads: Department	P1 2, 31,000	S1 60,000
	P2 2,04,000	S2 48,000
New mereories datas	R	

You are required to:

(i) Compute the pre-determined overhead rate for each production department.

(ii) Prepare a performance report for July, 20X1 that will reflect the budgeted costs and actual costs.



 $\triangleleft$ 

Þ

# ADDITIONAL QUESTIONS FOR PRACTICE / PAST EXAMINATION QUESTIONS

# ABSORPTION COSTING & OVERHEADS

# Question 1

From the details furnished below you are required to compute	a comprehensive			
machine-hour rate:				
Original purchase price of the machine				
(subject to depreciation at 10% per annum on original cost)	₹ 3,24,000			
Normal working hours for the month				
(The machine works for only 75% of normal capacity)	200 hours			
Wages to Machine-man	₹125 per day			
erpine erpine	(of 8 hours)			
Wages to Helper (machine attendant)	₹ 75 per day			
A do	(of 8 hours)			
Power cost for the month for the time worked	₹ 15,000			
Supervision charges apportioned for the machine centre for the month	h ₹ 3,000			
Electricity & Lighting for the month	₹ 7,500			
Repairs & maintenance (machine) including Consumable stores p	oer ₹17,500			
month				
Insurance of Plant & Building (apportioned) for the year	₹ 16,250			
Other general expense per annum	₹ 27,500			
The workers are paid a fixed Dearness allowance of ₹ 1,575 per month.	Production bonus			
payable to workers in terms of an award is equal to 33.33% of basic wages and dearness				
allowance. Add 10% of the basic wage and dearness allowance against leave wages and				
holidays with pay to arrive at a comprehensive labour-wage for debit	to production.			

# Question 2

A machine costing ₹ 10 lakhs, was purchased on 1/4/2014. The expected life of the machine is 10 years. At the end of this period its scrap value is likely to be ₹ 10,000. The total cost of all the machines including new one was ₹ 90 lakhs.



a Veranda Enterprise

**INTER CA. – COSTING** 

The other information is given as follows:

Working hours of the machine for the year was 4,200 including 200 non-productive hours. (i)

(ii) Repairs and maintenance for the new machine during the year was ₹ 5,000.

(iii) Insurance Premium was paid for all the machine ₹ 9,000.

(iv) New machine consumes 8 units of electricity per hour, the rate per unit being ₹ 3.75

The new machine occupies 1/10th area of the department. Rent of the department (v) is ₹ 2,400 per month.

(vi) Depreciation is charged on straight line basis.

Compute machine hour rate for the new machine.

# **Question 3**

A company has three production departments (M1, M2 and A1) and three service department, one of which Engineering service department, servicing the M1 and M2 only. The relevant information are as follows:

	Product X	Product Y	
M1	10 Machine hours	6 Machine hours	
M2	4 Machine hours	14 Machine hours	
A1	14 Direct Labour hours	18 Direct Labour hours	

# The annual budgeted overhead costs for the year are

	Indirect Wages (₹)	Consumable Supplies(₹)	
M1	46,520	12,600	
M2	41,340	18,200	
A1	16,200	4,200	
Stores	8,200	2,800	
Engineering Service	5,340	4,200	
General Service	7,520	3,200	

- Depreciation on Machinery ₹ 39,600
- Insurance of Machinery ₹ 7,200 -
- Insurance of Building ₹ 3,240 (Total building insurance cost for M1 is one third of _ annual premium)

Power ₹ 6,480

_ Light ₹ 5,400

Rent ₹12,675 (The general service deptt. is located in a building owned by the company. It is valued at ₹ 6,000 and is charged into cost at notional value of 8% per annum. This cost is additional to the rent shown above)

231



The value of issues of materials to the production departments are in the same proportion

as shown above for the Consumable supplies.

# The following data are also available:

Department	Book value	Area	Effective	Production	Capacity	
	Machinery	(Sq. ft.)	H.P. hours	Direct	Machine	
	(₹)		%	Labour	hour	
				hour		
M1	1,20,000	5,000	50	2,00,000	40,000	
M2	90,000	6,000	35	1,50,000	50,000	
A1	30,000	8,000	05	3,00,000		
Stores	12,000	2,000				
Engineering Service	36,000	2,500	10			
General Service	12,000	1,500	<u>R</u>			

# **Required:**

- (i) Prepare an overhead analysis sheet, showing the bases of apportionment of overhead to departments.
- (ii) Allocate service department overheads to production department ignoring the apportionment of service department costs among service departments.
- (iii) Calculate suitable overhead absorption rate for the production departments.
- (iv) Calculate the overheads to be absorbed by two products, X and Y.

# Question 4

In a manufacturing company factory overheads are charged as fixed percentage basis on direct labour and office overheads are charged on the basis of percentage of factory cost. The following information are available related to the year ending 31st March, 2014:

	Product A	Product B	
Direct Materials	₹ 19,000	₹ 15,000	
Direct Labour	₹ 15,000	₹ 25,000	
Sales	₹ 60,000	₹ 80,000	
Profit	25% on cost	25% on sales price	

You are required to find out:

(i) The percentage of factory overheads on direct labour.

(ii) The percentage of office overheads on factory cost.



# COST ACCOUNTING SYSTEM

### Question 1

A Company operates separate cost accounting and financial accounting systems. The following is the list of opening balances as on 1.04.2013 in the Cost Ledger.

	Product A	Product B	
Stores Ledger Control Account	53,375		
WIP Control Account	1,04,595		
Finished Goods Control Account	30,780		
General Ledger Adjustment Account		1,88,750	

Transactions for the quarter ended 30.06.2013 are as under:

	(₹)			
Materials purchased	26,700			
Materials issued to production	40,000			
Materials issued to factory for repairs	900			
Factory wages paid (including indirect wages ₹ 23,000)	77,500			
Production overheads incurred	95,200			
Production overheads under-absorbed and written-off	3,200			
Sales	2,56,000			
C Vera.				

The Company's gross profit is 25% on Cost of Sales. At the end of the quarter, WIP stocks increased by ₹ 7,500.

Prepare the relevant Control Accounts, Costing Profit & Loss Account and General Ledger Adjustment Account to record the above transactions for the quarter ended 30.06.2013.

## Question 2

Following information have been extracted from the cost records of XYZ Pvt. Ltd Stores:

	(₹)	
Opening balance	54,000	
Purchases	2,88,000	
Transfer from WIP	1,44,000	
Issue to WIP	2,88,000	
Issue for repairs	36,000	
Deficiency found in stock	10,800	





a Veranda Enterprise

INTER CA. – COSTING

Work – in – Progress	(₹)	
Opening balance	54,000	
Opening balance	1,08,000	
Direct wages applied	1,08,000	
Overheads charged	4,32,000	
Closing Balance	72,000	
Finished Production	(₹)	
Entire production is sold at a profit of 15% on cost of WIP		
Wages paid	1,26,000	
Overheads incurred	4,50,000	

Draw the Stores Ledger Control Account, Work-in-Progress Control Account, Overheads Control Account and Costing Profit and Loss Account.

# **Question 3**

BPR Limited keeps books on integrated accounting system. The following balances appear in the books as on April 1, 2013. . . .

in the books as on April 1, 2015.			
	Debit (₹)	Credit (₹)	
Stores Control A/c	40,950		
Work-in-progress A/c	38,675		
Finished Goods A/c	52,325		
Bank A/c		22,750	
Trade Payables A/c		18,200	
Non-Current Assets A/c	1,47,875		
Trade Receivables A/c	27,300		
Share Capital A/c		1,82,000	
Provision for Depreciation A/c		11,375	
Provision for Doubtful Debts A/c		3,725	
Factory Overheads Outstanding A/c		6,250	
Pre-Paid Administration Overheads A/c	9,975		
Profit & Loss A/c*		72,800	
(*Reserve & Surplus)	3,17,100	3,17,100	



The transactions for the year ended March 31, 2014, were as given below:					
	(₹)	(₹)			
Direct Wages	1,97,925				
Indirect Wages	11,375	2,09,300			
Purchase of materials (on credit)		2,27,500			
Materials issued to production		2,50,250			
Material issued for repairs		4,550			
Goods finished during the year (at cost)		4,89,125			
Credit Sales		6,82,500			
Cost of Goods sold		5,00,500			
Production overheads absorbed		1,09,200			
Production overheads paid during the year		91,000			
Production overheads outstanding at the end of year	B	7,775			
Administration overheads paid during the year		27,300			
Selling overheads incurred		31,850			
Payment to Trade Payables	29	2,29,775			
Payment received from Trade Receivables	ise	6,59,750			
Depreciation of Machinery	Pri-	14,789			
Administration overheads outstanding at the end of year		2,225			
Provision for doubtful debts at the end of the year		4,590			
C Varan					
Required:					

# **Required:**

Write up accounts in the integrated ledger of BPR Limited and prepare a Trial balance.

# **Question 4**

The following figures have been extracted from the cost records of a manufacturing company:

			_
I	Stores:	(₹)	
	Opening Balance	63,000	
	Purchases	3,36,000	
	Transfer from Work-in-progress	1,68,000	
	Issues to Work-in-progress	3,36,000	
	Issues to Repairs and Maintenance	42,000	
	Deficiencies found in Stock taking	12,600	





Work-in-progress:	(₹)	
Opening Balance	1,26,000	
Direct Wages applied	1,26,000	
Overhead Applied	5,04,000	
Closing Balance	84,000	

**Finished Products:** 

Entire output is sold at a Profit of 10% on actual cost from work-in-progress.

Others: Wages incurred ₹ 1,47,000; Overhead incurred ₹ 5,25,000.

Income from investment ₹ 21,000; Loss on sale of Fixed Assets ₹ 42,000.

Draw the stores control account, work-in-progress control account, costing profit and

loss account, profit and loss account and reconciliation statement.

# **Question 5**

R Limited showed a net loss of ₹ 35,400 as per their cost accounts for the year ended 31st March, 2014. However, the financial accounts disclosed a net profit of ₹ 67,800 for the same period. The following information were revealed as a result of scrutiny of the figures of cost accounts and financial accounts:

		(₹)	
(i)	Administrative overhead under recovered	25,500	
(ii)	Factory overhead over recovered	1,35,000	
(iii)	Depreciation under charged in Cost Accounts	26,000	
(iv)	Dividend received	20,000	
(v)	Loss due to obsolescence charged in Financial Accounts	16,800	
(vi)	Income tax provided	43,600	
(vii)	Bank interest credited in Financial Accounts	13,600	
(viii)	Value of opening stock:		
	In Cost Accounts	1,65,000	
	In Financial Accounts	1,45,000	
(ix)	Value of closing stock:		
	In Cost Accounts	1,25,500	
	In Financial Accounts	1,32,000	
(x)	Goodwill written-off in Financial Accounts	25,000	
(xi)	Notional rent of own premises charged in Cost Accounts	60,000	
(xii)	Provision for doubtful debts in Financial Accounts	15,000	



PROCESS COSTING

### Question 1

A product passes through three processes 'X', 'Y' and 'Z'. The output of process 'X' and 'Y' is transferred to next process at cost plus 20 per cent each on transfer price and the output of process 'Z' is transferred to finished stock at a profit of 25 per cent on transfer price. The following information are available in respect of the year ending 31st March, 2014:

	Process-X	Process-Y	Process-Z	Finished	
	(₹)	(₹)	(₹)	Stock	
				(₹)	
Opening Stock	15,000	27,000	40,000	45,000	
Material	80,000	65,000	50,000		
Wages	1,25,000	1,08,000	92,000		
Manufacturing Over-heads	96,000	72,000	66,5000	50,000	
Closing Stock	20,000	32,000	39,000	50,000	
Inter process profit in-cluded in	NIL	4,000	10,000	20,000	
opening stock			e		

Stock in processes is valued at prime cost. The finished stock is valued at the price at which it is received from process 'Z'. Sales of the finished stock during the period was ₹ 14,00,000.

You are required to prepare:

(i) Process accounts and finished stock account showing profit element at each stage.

(ii) Costing Profit and Loss account.

(iii) Show the relevant items in the Balance Sheet.

### **Question 2**

A product passes through two processes A and B. During the year 2013, the input to process A of basic raw material was 8,000 units @ ₹ 9 per unit. Other information for the year is as follows:

	Process A	Process B	
Output units	7,500	4,800	
Normal loss (% to input)	5%	10%	
Scrap value per unit (₹)	2	10	
Direct wages (₹)	12,000	24,000	
Direct expenses (₹)	6,000	5,000	
Selling price per unit (₹)	15	25	





	Total overheads ₹ 17,400 were recovered as percentage of direct wages. Selling expenses
	were ₹ 5,000. These are not allocated to the processes. 2/3rd of the output of Process A
	was passed on to the next process and the balance was sold. The entire output of Process
	B was sold.
	Prepare Process A and B Accounts.
_	
_	
	8
_	
	SE
	s erprise
_	S Enterpris
	da
	id (di
	310
_	
	(238)



## JOINT PRODUCT & BY PRODUCT

#### Question 1

The Sunshine Oil Company purchases crude vegetables oil. It does refining of the same.

The refining process results in four products at the split off point: M, N, O and P.

Product O is fully processed at the split off point. Product M, N and P can be individually

further refined into 'Super M', 'Super N' and 'Super P'. In the most recent month (March,

2014), the output at split off point was:

Product M	3,00,000 gallons	
Product N	1,00,000 gallons	
Product O	50,000 gallons	
Product P	50,000 gallons	
R		

The joint cost of purchasing the crude vegetables oil and processing it were ₹ 40,00,000. Sunshine had no beginning or ending inventories. Sales of Product O in March, 2014 were ₹ 20,00,000. Total output of products M, N and P was further refined and then sold. Data related to March, 2014 are as follows:

	_	Further Processing Costs to Make Super Products	Sales	
I	Super M'	Ente ₹ 80,00,00	0 ₹ 1,20,00,000	
	Super N'	₹ 32,00,00	0 ₹ 40,00,000	
	Super P	₹ 36,00,00	0 ₹ 48,00,000	
t				

Sunshine had the option of selling products M, N and P at the split off point. This alternativewould have yielded the following sales for the March, 2014 production:Product M₹ 20,00,000Product N

 Product N
 ₹ 12,00,000

 Product P
 ₹ 28,00,000

You are required to answer:

- (i) How the joint cost of ₹ 40,00,000 would be allocated between each product under each of the following methods (a) sales value at split off; (b) physical output (gallons); and (c) estimated net realizable value?
- (ii) Could Sunshine have increased its March, 2014 operating profits by making different decisions about the further refining of product M, N or P? Show the effect of any change you recommend on operating profits.





# Question 2 Three joint products are produced by passing chemicals through two consecutive processes. Output from process 1 is transferred to process 2 from which the three joint products are produced and immediately sold. The data regarding the processes for April, 2014 is given below:

	Process 1	Process 2	
Direct material 2,500 kg. @ ₹ 4 per kg.	₹ 10,000		
Direct labour	₹ 6,250	₹ 6,900	
Overheads	₹ 4,500	₹ 6,900	
Normal Loss	10% of input		
Scrap value of loss	₹ 2 per kg.		
Output	2,300 kg.	Joint product	
	B	A – 900 kg.	
		B – 800 kg.	
		C – 600 kg.	
	19		

There were no opening or closing stocks in either process and the selling prices of the output from process 2 were:

Product A	₹ 24 per kg
Product B	₹ 18 per kg.
Product C	₹ 12 per kg.
Product P	50,000 gallons

# **Required:**

(i) Prepare an account for process 1 together with any Loss or Gain Accounts you consider necessary to record the month's activities.

- (ii) Calculate the profit attributable to each of the joint products by apportioning the total costs from process 2
  - (i) According to weight of output;
  - (ii) By the market value of production.



# Question 3

A company manufactures one main product (M1) and two by-products B1 and B2. For the

month of January 2013, following details are available:

Total Cost upto separation Point ₹ 2,12,400

	M1	B1	B2	
Cost after separation		₹35,000	₹24,000	
No. of units produced	4,000	1,800	3,000	
Selling price per unit	₹ 100	₹ 40	₹ 30	
Estimated net profit as percentage to sales value		20%	30%	
Estimated selling expenses as percentage to sales value	20%	15%	15%	

Veranda Enterprise

There are no beginning or closing inventories.

Prepare statement showing:

(i) Allocation of joint cost; and

(ii) Product-wise and overall profitability of the company for January 2013.





SERVICE COSTING:

# **Question 1**

A lorry starts with a load of 24 tonnes of goods from station A. It unloads 10 tonnes at station B and rest of goods at station C. It reaches back directly to station A after getting reloaded with 18 tonnes of goods at station C. The distance between A to B, B to C and then from C to A are 270 kms, 150 kms and 325 kms respectively. Compute 'Absolute tonnes km.' and 'Commercial tones-km'.

# Question 2

A transport company has 20 vehicles, which capacities are as follows:

No. of Vehicles	Capacity per vehicle	
5	9 tonne	
6	12 tonne	
7	15 tonne	
2	20 tonne	

The company provides the goods transport service between stations 'A' to station 'B'. Distance between these stations is 200 kilometres. Each vehicle makes one round trip per day on an average. Vehicles are loaded with an average of 90 per cent of capacity at the time of departure from station 'A' to station 'B' and at the time of return back loaded with 70 per cent of capacity. 10 per cent of vehicles are laid up for repairs every day.

The following information are related to the month of October, 2013:

Salary of Transport Manager	₹ 30,000		
Salary of 30 drivers	₹ 4,000 each driver		
Wages of 25 Helpers	₹ 2,000 each helper		
Wages of 20 Labourers	₹ 1,500 each labourer		
Consumable stores	₹ 45,000		
Insurance (Annual)	₹ 24,000		
Road Licence (Annual)	₹ 60,000		
Cost of Diesel per litre	₹ 35		
Kilometres run per litre each vehicle	5 Km.		
Lubricant, Oil etc.	₹ 23,500		
Cost of replacement of Tyres, Tubes, other parts etc.	₹ 1,25,000		
 Garage rent (Annual)	₹ 90,000		
Transport Technical Service Charges	₹ 10,000		
Electricity and Gas charges	₹5,000		
Depreciation of vehicles	₹ 2,00,000		





There is a workshop attached to transport department which repairs these vehicles				
and other vehicles also. 40 per cent of transport manager's salary is debited to the				
workshop. The transport department is charged ₹ 28,000 for the service rendered by				
the workshop during October, 2013. During the month of Octo	ber, 2013 operation was			
25 days.				
You are required:				
(i) Calculate per ton-km operating cost.				
(ii) Find out the freight to be charged per ton-km, if the cor	npany earned a profit of			
25 per cent on freight.				
Question 3				
The following information relates to a bus operator:				
Cost of the bus	[®] ₹ 18,00,000			
Insurance charges	3% p.a.			
Manager-cum accountant's salary	₹ 8,000 p.m.			
Annual Tax	₹ 50,000			
Garage Rent	<b>₹</b> 2,500 p.m.			
Annual repair & maintenance	₹1,50,000			
Expected life of the bus	15 years			
Scrap value at the end of 15 years	₹ 1,20,000			
Driver's salary	₹ 15,000 p.m.			
Conductor's salary	₹ 12,000 p.m.			
Stationery	₹500 p.m.			
Engine oil, lubricants (for 1200 km.)	₹ 2,500			
Diesel and oil (for 10 km.)	₹ 52			
Commission to driver and conductor (shared equally)	10% of collections			
Route distance 20 km long				
The bus will make 3 round trips for carrying on the average 40	) passengers in each trip.			
Assume 15% profit on collections. The bus will work on the aver	age 25 days in a month.			
Calculate fare per passenger-km.				
Question 4				
A mini-bus, having a capacity of 32 passengers, operates betw	ween two places - 'A' and			
'B'. The distance between the place 'A' and place 'B' is 30 km. The bus makes 10 round				
trips in a day for 25 days in a month. On an average, the occupancy ratio is 70% and				
is expected throughout the year.				



#### The details of other expenses are as under:

		Amount (₹)	
In	isurance	15,600 Per annum	
G	arage Rent	2,400 Per quarter	
R	oad Tax	5,000 Per annum	
R	epairs	4,800 Per quarter	
S	alary of operating staff	7,200 Per month	
Ту	yres and Tubes	3,600 Per quarter	
D	iesel: (one litre is consumed for every 5 km)	13 Per litre	
0	il and Sundries	22 Per 100 km run	
D	epreciation	68,000 Per annum	

Passenger tax @ 22% on total taking is to be levied and bus operator requires a profit

of 25% on total taking.

Prepare operating cost statement on the annual basis and find out the cost per passenger

kilometer and one way fare per passenger.





# JOB/ BATCH COSTING

### Question 1

A factory incurred the following expenditure during the year 2013:

	(₹)	(₹)	
Direct material consumed		12,00,000	
Manufacturing Wages		7,00,000	
Manufacturing overhead			
Fixed	3,60,000		
Variable	2,50,000	6,10,000	
		25,10,000	

In the year 2014, following changes are expected in production and cost of production.

- (i) Production will increase due to recruitment of 60% more workers in the factory.
- (ii) Overall efficiency will decline by 10% on account of recruitment of new workers.

9.000

- (iii) There will be an increase of 20% in Fixed overhead and 60% in Variable overhead.
- (iv) The cost of direct material will be decreased by 6%.
- (v) The company desire to earn a profit of 10% on selling price.

Ascertain the cost of production and selling price.

### **Question 2**

Arnav Motors Ltd. manufactures pistons used in car engines. As per the study conducted by the Auto Parts Manufacturers Association, there will be a demand of 80 million pistons in the coming year. Arnav Motors Ltd. is expected to have a market share of 1.15% of the total market demand of the pistons in the coming year. It is estimated that it costs ₹ 1.50 as inventory holding cost per piston per month and that the set-up cost per run of piston manufacture is ₹ 3,500.

- (i) What would be the optimum run size for piston manufacturing ?
- (ii) Assuming that the company has a policy of manufacturing 40,000 pistons per run, how much extra costs the company would be incurring as compared to the optimum run suggested in (i) above?



# MATERIAL COST CONTROL

# Question 1

A company has the option to procure a particular material from two sources:

Source I assures that defectives will not be more than 2% of supplied quantity.

Source II does not give any assurance, but on the basis of past experience of supplies

received from it, it is observed that defective percentage is 2.8%.

The material is supplied in lots of 1,000 units. Source II supplies the lot at a price, which

is lower by ₹ 100 as compared to Source I. The defective units of material can be rectified for use at a cost of ₹ 5 per unit.

You are required to find out which of the two sources is more economical.

# Question 2

A company manufactures 5,000 units of a product per month. The cost of placing an order is ₹ 100. The purchase price of the raw material is ₹ 10 per kg. The re-order period is 4 to 8 weeks. The consumption of raw materials varies from 100 kg to 450 kg per week, the average consumption being 275 kg. The carrying cost of inventory is 20% per annum. You are required to calculate

Minimum level

(iv)

(i) Re-order quantity (ii) Re-order level

(iii) Maximum level

(v) Average stock level

# **Question 3**

The quarterly production of a company's product which has a steady market is 20,000 units. Each unit of a product requires 0.5 kg. of raw material. The cost of placing one order for raw material is ₹ 100 and the inventory carrying cost is ₹ 2 per annum. The lead time for procurement of raw material is 36 days and a safety stock of 1,000 kg. of raw materials is maintained by the company. The company has been able to negotiate the following discount structure with the raw material supplier.

Order quantity (kg.)	Discount (₹)
Upto 6,000	NIL
6,001 - 8,000	400
8,001 - 16,000	2,000
16,001 - 30,000	3,200
30,001 - 45,000	4,000





You are required to:

- (i) Calculate the re-order point taking 30 days in a month.
- Prepare a statement showing the total cost of procurement and storage of raw material after considering the discount of the company elects to place one, two, four or six orders in the year.
- (iii) State the number of orders which the company should place to minimize the costs after taking EOQ also into consideration.

#### Question 4

PQR Ltd., manufactures a special product, which requires 'ZED'. The following particulars were collected for the year 2013-14:

(i) Monthly demand of Zed	3,000 units		
(ii) Cost of placing an order	₹ 500		
(iii) Re-order period	5 to 8 weeks		
(iv) Cost per unit	₹ 60		
(v) Carrying cost p.a.	10%		
(vi) Normal usage	500 units per week		
(vii) Minimum usage	250 units per week		
(viii) Maximum usage	750 units per week		
Required:			
(i) Re-order quantity.			
(ii) Re-order level.			
(iii) Minimum stock level.			
(iv) Maximum stock level.			
(v) Average stock level.			

### **Question 5**

The annual carrying cost of material 'X' is ₹ 3.6 per unit and its total carrying cost is

₹ 9,000 per annum.

What would be the Economic order quantity for material 'X', if there is no safety stock of material X?

## Question 6

Re-order quantity of material 'X' is 5,000 kg.; Maximum level 8,000 kg.; Minimum usage

50 kg. per hour; minimum re-order period 4 days; daily working hours in the factory is 8

hours. You are required to calculate the re-order level of material 'X'.



#### **Question 7**

Assume that the following quantity discount schedule for a particular bearing is available

#### to a retail store:

Order size (unit)	Discount
0 - 49	0 %
50 - 99	5%
100 - 199	10%
 200 and above	12%

The cost of a single bearing with no discount is ₹ 30. The annual demand is 250 units. Ordering cost is ₹ 20 per order and annual inventory carrying cost is ₹ 4 per unit. Determine the optimal order quantity and the associated minimal total cost of inventory and purchasing costs, if shortages are not allowed.

#### **Question 8**

Following details are related to a manufacturing concern:

Re-order Level	16,000 units	
Economic Order Quality	90,000	
Minimum Stock Level	100000 units	
Maximum Stock Level	190000 units	
Average Lead Time	6 days	
Difference between minimum lead time and		
Maximum lead time	4 days	

# Calculate:

- (i) Maximum consumption per day
- (ii) Minimum consumption per day



#### EMPLOYEE COST AND DIRECT EXPENSES

#### **Question 1**

Accountant of your company had computed labour turnover rates for the quarter ended 30th September, 2013 as 14%, 8% and 6% under Flux method, Replacement method and Separation method respectively. If the number of workers replaced during 2nd quarter of the financial year 2013-14 is 36, find the following:

(i) The number of workers recruited and joined; and

(ii) The number of workers left and discharged.

#### **Question 2**

Human Resources Department of A Ltd. computed labour turnover by replacement method at 3% for the guarter ended June 2015. During the guarter, fresh recruitment of 40 workers was made. The number of workers at the beginning and end of the guarter was 990 and 1,010 respectively.

You are required to calculate the labour turnover rate by Separation Method and Flux Enterprise Method.

#### **Ouestion 3**

Mr. Michael executes a piece of work in 120 hours as against 150 hours allowed to him. His hourly rate is ₹ 10 and he gets a dearness allowance @ ₹ 30 per day of 8 hours worked in addition to his wages. You are required to calculate total wages received by Mr. Michael under the Rowan Premium Plan.

#### **Question 4**

A skilled worker is paid a guaranteed wage rate of ₹ 120 per hour. The standard time allowed for a job is 6 hour. He took 5 hours to complete the job. He is paid wages under Rowan Incentive Plan.

Calculate his effective hourly rate of earnings under Rowan Incentive Plan. (i)

If the worker is placed under Halsey Incentive Scheme (50%) and he wants to (ii) maintain the same effective hourly rate of earnings, calculate the time in which he should complete the job.

#### **Question 5**

If the 'activity ratio' and 'capacity ratio' of a company is 104% and 96% respectively, find out its 'efficiency ratio'.



#### **BUDGETARY CONTROL**

#### **Question 1**

Calculate efficiency and activity ratio from the following data:					
Capacity ratio = 75%					
Budgeted output	=	6,000 units			
Actual output	=	5,000 units			
Standard Time per unit	=	4 hours			

#### **Question 2**

Pentax Limited has prepared its expense budget for 20,000 units in its factory for the year

2013 as detailed below:

	(₹ per unit)	
Direct Materials	50	
Direct Labour	20	
Variable Overhead	15	
Direct Expenses	6	
Selling Expenses (20% fixed)	15	
Factory Expenses (100% fixed)	7	
Administration expenses (100% fixed)	4	
Distribution expenses (85% variable)	12	
Total	129	

Prepare an expense budget for the production of 15,000 units and 18,000 units.

#### **Question 3**

M/s NNSG Ltd, specialized in manufacturing of piston rings for motor vehicle. It has prepared budget for 8,000 units per annum at budgeted cost of ₹ 21,64,400 as detailed below:

	(₹)	(₹)	
Fixed cost (Manufacturing)		2,28,000	
Variable costs:			
Power	18,000		
Repairs, etc.	16,000		
Other variable cost	6,400		
Direct material	6,16,000		
Direct labour	12,80,000	19,36,400	
Total		21,64,400	



Considering the possible impact on sales turnover by market trends, the company decides to prepare flexible budget with a production target of 4,000 and 6,000 units. On behalf of the company you are required to prepare a flexible budget for production levels at 50% and 75%.

Assuming the selling price per unit is maintained at ₹ 400 as at present, indicate the effect on net profit. Administration, selling and distribution overheads continue at ₹ 72,000.

#### Question 4

A Light Motor Vehicle manufacturer has prepared sales budget for the next few months, and the following draft figures are available:

Month	No. of vehicles	
October	4,000	
November	3,500	
December	4,500	
January	6,000	
February	6,500	5

To manufacture a vehicle a standard cost of ₹ 2,85,700 is incurred and sold through dealers at an uniform selling price of ₹ 3,95,600 to customers. Dealers are paid 12.5% commission on selling price on sale of a vehicle.

Apart from other materials four units of Part-X are required to manufacture a vehicle. It is a policy of the company to hold stocks of Part-X at the end of the each month to cover 40% of next month's production. 4,800 units of Part-X are in stock as on 1st October.

There are 950 nos. of completed vehicles are in stock as on 1st October and it is policy to

have stocks at the end of each month to cover 20% of the next month's sales.

You are required to

(i) Prepare Production budget (in nos.) for the month of October, November, December and January.

- (ii) Prepare a Purchase budget for Part-X (in units) for the months of October, November and December.
- (iii) Calculate the budgeted gross profit for the quarter October to December.



#### Question 5

G Ltd. manufactures two products called 'M' and 'N'. Both products use a common raw material Z. The raw material Z is purchased @ ₹ 36 per kg from the market. The company has decided to review inventory management policies for the forthcoming year. The following forecast information has been extracted from departmental estimates for the year ended 31st March 2016 (the budget period):

	Product M	Product N	
 Sales (units)	28,000	13,000	
Finished goods stock increase by year-end	320	160	
Post – production rejection rate (5)	4	6	
Material Z usage (per completed unit, net of wastage)	5 kg.	6 kg.	
Material Z wastage (%)	10	5	
Additional information.	B		

Additional information:

- Usage of raw material Z is expected to be at a constant rate over the period.

- Annual cost of holding one unit of raw material in stock is 11% of the material cost.
- The cost of placing an order is ₹ 320 per order.
- The management of G Ltd. has decided that there should not be more than 40 orders in a year for the raw material Z.

**Required:** 

- (i) Prepare functional budgets for the year ended 31st March 2016 under the following headings:
  - (i) Production budget for Products M and N (in units).
  - (ii) Purchases budget for Material Z (in kgs and value).
- (ii) Calculate the Economic Order Quantity for Material Z (in kgs).
- (iii) If there is a sole supplier for the raw material Z in the market and the supplier do not sale more than 4,000 kg. of material Z at a time, keeping the management purchase policy and production quantity mix into consideration, calculate the maximum number of units of Product M and N that could be produced.



STANDARD COSTING

#### Question 1

_					
	KPR Limited operates a system	of standard costin	g in respect of one of i	ts products which	
	is manufactured within a singl	le cost centre. The	Standard Cost Card	of a product is as	
	under:				
	Standard			Unit cost (₹)	
	Direct material	5 kg. @ ₹ 4.20		21.00	
	Direct labour	3 hours @ ₹ 3.00		9.00	
	Factory overhead	₹ 1.20 per labour	hour	3.60	
	Total manufacturing cost			33.60	
	The production schedule for t	he month of June	, 2013 required com	oletion of 40,000	
	units. However, 40,960 units	were completed d	uring the month with	out opening and	
	closing work-in process invente	ories.			
	Purchases during the month of	June, 2013, 2,25,0	000 kg. of material at	the rate of ₹ 4.50	
	per kg. Production and Sales re	ecords for the mon	th showed the followi	ng actual results.	
	Material used		2,05,600 kg.		
	Direct labour 1,21,200 hours; o	cost incurred	₹ 3,87,840		
	Total factory overhead cost inc	urred	₹ 1,00,000		
	Sales	<u> </u>	40,000 units		
	Selling price to be so fixed as t	o allow a mark-up	o of 20 per cent on sel	ling price.	
	Required:				
	(i) Calculate material varian		•		
	(ii) Calculate labour variance				
	(iii) Prepare Income statemen				
	(iv) An incentive scheme is in				
	a bonus of 50% of direct		ed at standard direct	labour hour rate	
	Calculate the Bonus amou	unt.			



#### **Question 2**

Gama Ltd. has furnished the following standard cost data per' unit of production: Material

10 kg @ ₹ 10 per kg.

Labour 6 hours @ ₹ 5.50 per hour

Variable overhead 6 hours @ ₹ 10 per hour.

Fixed overhead ₹ 4,50,000 per month (Based on a normal volume of 30,000 labour hours.)

The actual cost data for the month of August 2013 are as follows:

Material used 50,000 kg at a cost of ₹ 5,25,000.

Labour paid ₹ 1,55,000 for 31,000 hours worked

Variable overheads ₹ 2,93,000

Fixed overheads ₹ 4,70,000

Actual production 4,800 units.

Calculate:

(i) Material Cost Variance.

- (ii) Labour Cost Variance.
- (iii) Fixed Overhead Cost Variance.
- (iv) Variable Overhead Cost Variance.

**Question 3** 

Enterprise Following are the details of the product Phomex for the month of April 2013:

Standard quantity of material required per unit 5 kg

Actual output 1000 units

Actual cost of materials used ₹ 7,14,000

Material price variance ₹ 51,000 (Fav)

Actual price per kg of material is found to be less than standard price per kg of material

by ₹ 10.

You are required to calculate:

Actual quantity and Actual price of materials used. (i)

(ii) Material Usage Variance

(iii) Material Cost Variance.



#### MARGINAL COSTING

#### Question 1

A company produces single product which sells for ₹ 20 per unit. Variable cost is ₹ 15 per

unit and Fixed overhead for the year is ₹ 6,30,000.

#### **Required:**

- (i) Calculate sales value needed to earn a profit of 10% on sales.
- (ii) Calculate sales price per unit to bring BEP down to 1,20,000 units.
- (iii) Calculate margin of safety sales if profit is ₹ 60,000.

#### **Question 2**

A company has fixed cost of ₹ 90,000, Sales ₹ 3,00,000 and Profit of ₹ 60,000.

#### Required:

- (i) Sales volume if in the next period, the company suffered a loss of ₹ 30,000.
- (ii) What is the margin of safety for a profit of ₹ 90,000?

#### Question 3

PQ Ltd. reports the following cost structure at two capacity levels:

		(100% capacity)	(75% capacity)
		2,000 units	1,500 units
Production overhead I	100	•••₹ 3 per unit	₹4 per unit
Production overhead II	3	₹ 2 per unit	₹ 2 per unit

If the selling price, reduced by direct material and labour is ₹ 8 per unit, what would be its break-even point?

#### Question 4

The following figures are related to LM Limited for the year ending 31st March, 2014:

Sales - 24,000 units @ ₹ 200 per unit;

P/V Ratio 25% and Break-even Point 50% of sales.

You are required to calculate:

- (i) Fixed cost for the year
- (ii) Profit earned for the year
- (iii) Units to be sold to earn a target net profit of ₹ 11,00,000 for a year.
- (iv) Number of units to be sold to earn a net income of 25% on cost.
- (v) Selling price per unit if Break-even Point is to be brought down by 4,000 units.



#### **Question 5**

Arnav Ltd. manufacture and sales its product R-9. The following figures have been collected from cost records of last year for the product R-9:

Elements of Cost	Variable Cost portion	Fixed Cost
Direct Material	30% of Cost of Goods Sold	-
Direct Labour	15% of Cost of Goods Sold	-
Factory Overhead	10% of Cost of Goods Sold	₹ 2,30,000
General & Administration Overhead	2% of Cost of Goods Sold	₹ 71,000
Selling & Distribution Overhead	4% of Cost of Sales	₹ 68,000

Last Year 5,000 units were sold at ₹ 185 per unit. From the given data find the followings:

- (a) Break-even Sales (in rupees)
- (b) Profit earned during last year
- (c) Margin of safety (in %)
- Profit if the sales were 10% less than the actual sales. (d)

₹ 400 crores

#### **Question 6**

Maryanne Petrochemicals Ltd. is operating at 80 % capacity and presents the following lauga

information:

Break-even Sales

P/V Ratio 30 %

Margin of Safety ₹ 120 crores

Maryanne's management has decided to increase production to 95 % capacity level with

the following modifications:

The selling price will be reduced by 10%. (a)

(b) The variable cost will be increased by 2% on sales

(c) The fixed costs will increase by ₹ 50 crores, including depreciation on additions, but excluding interest on additional capital.

Additional capital of ₹ 100 crores will be needed for capital expenditure and working capital.

**Required:** 

(i) Indicate the sales figure, with the working, that will be needed to earn ₹ 20 crores over and above the present profit and also meet 15% interest on the additional capital.

(ii) What will be the revised

(a) Break-even Sales

P/V Ratio (c)

(b)

- Margin of Safety
- 256



#### **Question 7**

SK Ltd. is engaged in the manufacture of tyres. Analysis of income statement indicated a profit of ₹ 150 lakhs on a sales volume of 50,000 units. The fixed costs are ₹ 850 lakhs which appears to be high. Existing selling price is ₹3,400 per unit. The company is considering to revise the profit target to ₹ 350 lakhs. You are required to compute -

(i) Break- even point at existing levels in units and in rupees.

(ii) The number of units required to be sold to earn the target profit.

- (iii) Profit with 15% increase in selling price and drop in sales volume by 10%.
- (iv) Volume to be achieved to earn target profit at the revised selling price as calculated in (ii) above, if a reduction of 8% in the variable costs and ₹ 85 lakhs in the fixed cost is envisaged.

#### **Ouestion 8**

A company gives the following information:

Margin of Safety ₹ 3,75,000 Total Cost ₹ 3,87,500 Veranda Enterprise Margin of Safety (Qty.)

Break Even Sales in Units

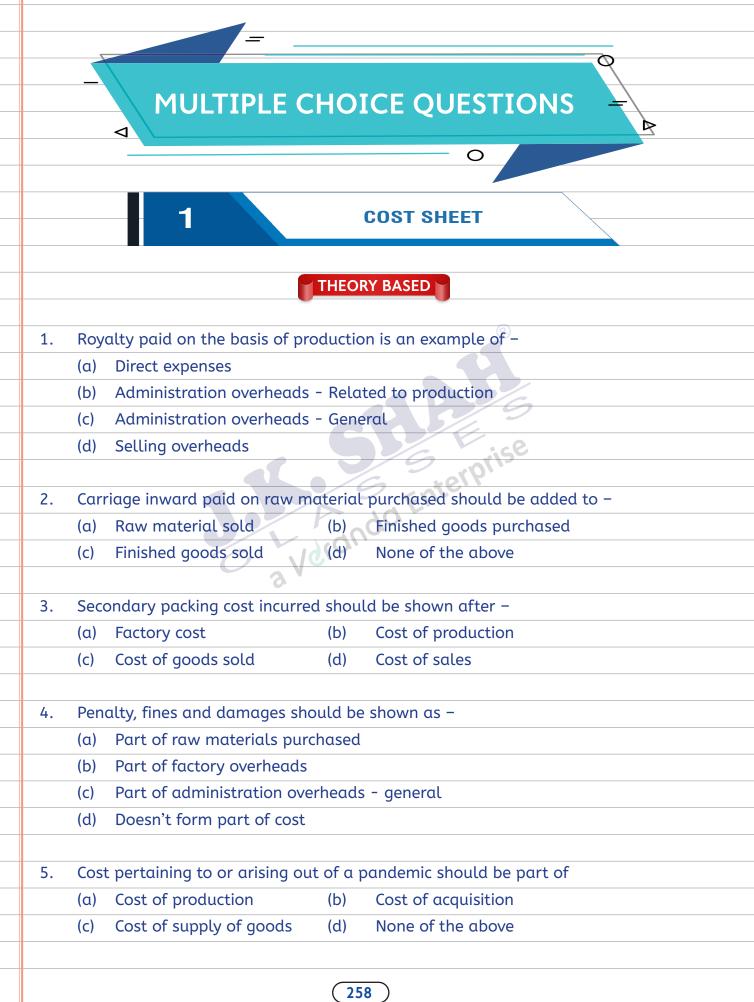
You are required to calculate:

Selling price per unit (i)

- Profit (ii)
- (iii) Profit/ Volume Ratio
- Break Even Sales (in Rupees) (iv)
- **Fixed Cost** (v)

# MULTIPLE CHOICE QUESTIONS





## **J.K. SHAH** C L A S S E S a Veranda Enterprise

INTER CA. – COSTING

6.	Job	charges paid to job workers is an e	examp	le of –
	(a)	Direct wages	(b)	Factory overheads
	(c)	Direct expenses	(d)	None of the above
7.	Cost	t sheet usually shows o	classifi	cation of costs.
	(a)	Direct	(b)	Indirect
	(c)	Functional	(d)	Variable
8.	Dep	reciation on plant and machinery i	is part	of –
	(a)	Factory overheads		
	(b)	Direct expenses		
	(c)	Administration overheads - Relat	ted to	production
	(d)	Selling expenses		8
9.	Hire	charges paid for special machine	require	ed for production should be part of
	(a)	Factory overheads		(b) Direct expenses
	(c)	Administration overheads - Gene	ral	(d) Distribution expenses
				terpli
10.	Cost	t of administration of factory work		d be classified as:
	(a)	Selling and distribution expenses	90	
	(b)	Administration overheads - Relat		production
	(c)	Administration overheads - Gene	ral	
	(d)	Factory overheads		
11.	Sun	n total of factory cost and office ar	nd adm	
	(a)	Prime cost	(b)	Work cost
	(c)	Cost of production	(d)	Cost of sale
12.	In co	ost sheet we record only incomes i.		e of goods and sale of –
	(a)	Services	(b)	Scrap
	(c)	Assets	(d)	Shares
13.		rheads consist of all the following		
	(a)	Indirect materials	(b)	Factory utilities
	(c)	Direct labour	(d)	Indirect labour

**J.K. SHAH** C L A S S E S a Veranda Enterprise

INTER CA. – COSTING

a Veranda Enterprise						
14.	Direct materials + Direct labour + Dire	ct exp	enses =			
	(a) Works costs	(b)	Cost of production			
	(c) Cost of sates	(d)	Prime cost			
15.	Variable cost per unit					
	(a) Remains constant	(b)	Varies			
	(c) decreases	(d)	Increase			
	NUMERI	CAL B	ASED			
1.	Opening stock of raw materials	₹10,	,000			
	Purchases of raw materials	₹1,0	00,000			
	Raw materials consumed	₹60	,000			
	Closing stock of raw materials	?				
	(a) ₹2,00,000	(b)	₹ 60,000			
	(c) ₹ 50,000	(d)	₹ 55,000			
			S Vise			
2.	Opening stock of finished goods	10,0	00 units			
	Closing stock of finished goods	20,0	00 units			
	No. of units produced	1,00	,000 units			
	No. of units sold		?			
	(a) 80,000 units 🔗 💊 🐂	(b)	90,000 units			
	(c) 1,00,000 units	(d)	70,000 units			
3.			what will be the closing stock on FIFO			
	basis, given that cost of production is	₹11,0	0,000?			
	(a) ₹2,25,000	(b)	₹ 1,25,000			
	(c) ₹1,20,000	(d)	₹ 2,20,000			
		4.0.0				
4.	Opening stock		00 units valued at ₹ 9.00 p.u.			
	No. of units produced in current year		,000 units			
	Current year's cost of production		,00,000			
	Closing stock		0 units			
	The value of closing stock under weigh					
	<ul> <li>(α) ₹ 90,000</li> <li>(a) ₹ 1,00,000</li> </ul>	(b)	₹ 95,000			
	(c) ₹1,00,000	(d)	₹80,000			
	26	0				



INTER CA. – COSTING

#### Consider the following details to answer questions 5 to 9

₽						
				₹		
	Op	ening	stock of raw materials	10	),000	
╞	Pur	chas	e of raw materials	3,00	,000	
	Clo	sing	stock of raw materials	20	),000	
	Car	riage	e inward	15	5,000	
	Scr	ap of	raw materials	2	2,000	
	Pur	chas	e return	4	F,000	
	Dire	ect w	ages	1,50	0,000	
	Cos	t of s	special module & dyes	30	0,000	
	Spe	cial	machine hire charges	15	5,000	ß
╞	Sto	res c	onsumed	20	),000	
	Fac	tory	rent, rates & taxes	7	7,000	
						7.9
	5.	Raw	r materials consumed will be -	50		Fise
ľ		(a)	₹ 3,00,000	(b)	₹ 2	,99,000
		(c)	₹ 2,99,900	(d)	₹3	,00,100
				- <u>0</u> 00		
	6.	Toto	al direct expense will be –			
		(a)	₹45,000	(b)		,95,000
		(c)	₹ 6,50,000	(d)	₹7	2,000
	7.		ne Cost will be -	(1.)	= /	(0.000
		(a)	₹ 2,99,000	(b)		,49,000
		(c)	₹ 3,03,000	(d)	₹ 4,	,94,000
	8.	Tota	al factory overheads will be –			
	0.	(a)	₹ 65,000	(b)	₹ 1	5,000
		(u) (c)	₹ 45,000	(d)		7,000
				(0)	× L	.,
	9.	Fact	ory Cost will be –			
		(a)	₹ 3,49,000	(b)	₹2	7,000
╞		(c)	₹ 5,21,000	(d)		ne of the above
╞						



**J.K. SHAH** C L A S S E S a Veranda Enterprise

a Vơ	randa I	Enterprise		
10.	lf op	ening stock of raw material is	s₹60,000, c	losing stock of raw material is ₹ 45,000
	and	raw materials consumed is	₹ 75,000; th	en the amount of material purchased
	will	be –		
	(a)	₹ 60,000	(b)	₹ 90,000
	(c)	₹ 30,000	(d)	None of the above
11.	Fror	n the following details calc	ulate Prime	Cost. Material consumed ₹ 1,00,000,
	Proc	luctive wages ₹ 50,000, Direc	t expenses a	t 50% of material used & direct wages.
	(a)	₹ 3,25,000	(b)	₹ 3,50,000
	(c)	₹ 2,30,000	(d)	₹ 2,25,000
12.		-		25% of prime cost and office overheads
	are	75% of factory overheads the	en Cost of Pr	oduction would be:
	(a)	₹ 3,000	(b)	₹ 15,000
	(c)	₹23,000	(d)	None of these
13.	Job A	BC was unfinished at the end	of the accou	inting period. The factory cost assigned
	to tł	ne job is ₹ 12,000 of which ₹ 3,	000 is direct	material. Factory overhead is allocated
	to jo	b at 150% of direct labour co	ost. What we	as the amount of direct labour charged
	to Jo	ob ABC?	2000	
	(a)	₹9,000	( <b>O</b> , (b)	₹ 3,600
	(c)	₹4,500 2	(d)	₹ 3,000
14.				What is the opening stock of finished
				the ending balance of finished goods
		-	·	),000 less than cost of goods sold.
	(a)	₹ 70,000	(b)	₹ 77,000
	(c)	₹ 57,000	(d)	₹ 1,27,000
15	lfur	its produced during the mont	h are 10 000	(out of which 2,000 units were unsold),
± <i>J</i> .				penses per unit are ₹ 1.80; the cost of
		s would be:	ia setting ex	
	(a)	₹ 64,000	(b)	₹ 67,600
	(u) (b)	₹ 92,400	(d)	None of these
	(0)	x J2,400	(u)	

(262)



#### **ABSORPTION COSTING AND OVERHEADS**

Selling Overhead

#### THEORY BASED

- Identify the overheads not covered by functional classification. 1.
  - Factory Overhead Administrative Overhead (a) (b)
  - (c) Fixed Overhead (d)

- Allotment of whole item of cost to a cost centre or cost unit is known as ____ 2.
  - Cost Apportionment (b) Cost Allocation (a)
    - **Cost Absorption** Machine hour rate (c) (d)
- A method of dealing with overheads involves spreading common costs over 3. departments on the basis of benefit received. This is known as:
  - (a) Overhead absorption
  - (b) Overhead apportionment
  - (c) Overhead identification
  - (d) Overhead analysis
- da Enterprise The process of 'allocation' and 'apportionment' of various costs to various department 4. of overheads. or cost centres is known as (a) Secondary distribution (b) Preliminary distribution
  - Primary distribution Equitable distribution (c) (d)
- Rent, rates and taxes paid for the building are apportioned on the basis of -5.
  - Capital value (a) Floor area (b)
  - Direct labour hours (c) No. of employees (d)
- It is not appropriate to apportion the following overheads on the basis of direct 6. labour?
  - (a) Executive Salaries (b) Fringe benefits to worker
  - (c) PF contribution Leave with pay (d)
- Statement-I: Departmentalisation of items of costs is known as primary distribution. 7. Statement-II: Redistribution of service department's costs is known as secondary distribution.
  - 263



INTER CA. – COSTING

Choose the correct option -

- (a) Statement-I is true but Statement-II is false
- (b) Both statements are true
- (c) Statement-I is false but Statement-II is true
- (d) Both statements are false

 When allocating service department costs to production departments, which one of the following is not a method of re-distribution –

- (a) Floor area based distribution
- (b) Direct distribution
- (c) Repeated distribution
- (d) Trial and error method of distribution
- Which one of the following is not a part of reciprocal method for re-distribution of service departments' overheads to production departments –
  - (a) Simultaneous equation method (b) Step method
  - (c) Repeated distribution method (d) Trial and error method
- 10. Which method of absorption of factory overheads would you suggest in a concern which produces only one uniform item of product
  - (a) Percentage of direct wage basis (b) Direct labour hour rate
  - (c) Machine-hour rate 🔿 🐂 (d) Rate per unit of output

11. Blanket overhead rate is ______.

- (a) One single overhead absorption rate for the whole factory
- (b) Rate which is blank or nil rate
- (c) Rate in which multiple overhead rates are calculated for each production department, service department etc.
- (d) Always a machine hour rate
- 12. Which of the following formula is used to calculate the overheads to be absorbed -
  - (a) Standard rate per hour x Standard hours produced
  - (b) Budgeted hours x Standard overheads rate per hour
  - (c) Actual hours x Standard rate per hour
  - (d) Actual output x Actual overheads rate per unit

J.K. SH

a Veranda Enterprise

INTER CA. – COSTING

- If the actual expenses fall short of the amount absorbed, it is known as -13.
  - Under absorption (b) Over absorption (a)
  - Allocation (c) (d) Apportionment
- 14. Which of the following methods is used to account for the under-absorption and over-absorption of overheads -
  - (a) Use of supplementary rates
  - (b) Carrying forward of overheads
  - Writing-off to costing profit and loss account (c)
  - (d) All of the above

### 15. Over-absorption of factory overheads due to inefficiency management should be treated by -

- Use of supplementary rate (a)
- Transfer to costing profit and loss account (b)
- Carry forward to next year (c)
- (d) Transfer to production account

16. The rate used in addition to the original rate of ascertaining the profit for adjusting the under or over absorption is known as -

<u>is</u>e

- (a) Pre-determined rate (b) Supplementary overheads rate (c) Blanket rate (d) Multiple overheads rate
- 17. Computation of overheads absorption rate should be based on -
  - Maximum capacity (b) Normal capacity (a)
    - Practical capacity (c) (d) Idle capacity

#### NUMERICAL BASED

1. The following data relates to	o two activity level of pro
Level	I Level II
No. of units: 4,000	0 5,500
Overheads (₹) 2,80,0	3,50,000
Variable cost per unit would	l be –
(a) ₹46.67	(b) ₹133.3
(c) ₹70	(d) ₹64

J.K. SHAH CLASSES a Veranda Enterprise

INTER CA. – COSTING

a Vo	randa Enterprise			
2.	The following data is available for Ak	hil Ltc	l. for the year en	ded 31st March 2015:
	Administrative overheads :	₹2,	50,000	
	Production overheads :	₹2,	74,200	
	Factory cost :	₹3,4	42,800	
	Work-in-progress :	₹74	,000	
	Machine hour :	4,00	0 hours	
	The absorption rate for production ov	verhea	ds is -	
	(a) ₹68.55	(b)	₹216.75	
	(c) ₹ 235.25	(d)	₹ 198.25	
3.	The following information relates to t	the pro	oduction departn	nent of a factory:
	Materials used ₹ 30,000			
	Direct labour ₹20,000		B	
	Overheads ₹ 5,000			
	On an order carried out in the depart	ment,	direct wages am	ounted to ₹ 3,000.
	Find out the overheads chargeable to	this o	rder on the basis	s of direct wages:
	(a) ₹700	(b)	₹ 650	
	(c) ₹800	(d)	₹ 750	
			Enc	
4.	The following particulars relate to pr	oducti	on department o	of a factory:
	Material used: ₹20,000			
	Direct labour: ₹ 10,000			
	Overheads: ₹7,500			
	On an order carried out in the depa		•	•
	direct wages paid amounted to ₹ 2,00			neads chargeable to this
	order on the basis of prime cost woul			
	(a) ₹1,500	(b)	₹ 1,510	
	(c) ₹1,700	(d)	₹ 1,710	
5.	You are given the following informati		doparticost	F00
	(i) Total number of workers workir	ig in a	aepartment	500
	(ii) Working days in a year			300
	(iii) Number of hours worked in a do	ay		8
	(iv) Total departmental overheads			₹ 68,400
	(v) Idle time @ 5% of the total mar	n-hour	s, to be deducted	d from total number
	of man-hours.			
	20	56		

### J.K. SH

a Veranda Enterprise

	Direct labour hour rate wil	ll be –		
	(a) 7 paise per labour ha	our	(b)	6 paise per labour hour
	(c) 8 paise per labour ho	our	(d)	9 paise per labour hour
6.	Total number of workers		100	
	Idle time		5%	
	Working days per year		300	
	Factory overheads		₹11,	400
	No. of hours worked per de	ay	8	
	Direct labour hour rate wil	ll be –		
	(a) 6 paise per hour		(b)	4 paise per hour
	(c) 8 paise per hour		(d)	5 paise per hour
				8
7.	A Company processes pro	duction thro	ugh I	Machining Department. Overhead rates
	are predetermined on the	basis of mac	hine	hours.
	Figures for the year based o	n which overl	head	rates were arrived at are furnished below:
		Machine De	ept.	ise
	Direct labour cost (₹)	10,80,00	0	Serprise
	Factory overhead (₹)	24,00,00	0	Ente
	Direct labour hours	7,20,000	0.0	-

Absorption rate will be - 🗞

Machine hours

(a)  $\mathbf{R}$  4 per machine hour (b) 222.22% of wages (c) ₹ 3.33 per machine hour (d) ₹ 3.33 per labour hour

6,00,000

8.	A Company processes proc	duction through Fini	shing Department. Overhead rates are
	predetermined on the bas	is of labour cost.	
	Figures for the year based o	on which overhead ra	tes were arrived at are furnished below:
		Finishing Dept.	
	Direct labour cost (₹)	8,00,000	
	Factory overhead (₹)	12,00,000	
	Direct labour hours	10,00,000	
	Machine hours	1,00,000	
	Absorption rate will be –		
	(a) ₹12 per machine hou	ır (b)	150% of Wages
	(c) ₹0.833 per macine h	our (d)	₹ 1.20 per labour hour

**J.K. SHAH** C L A S S E S a Veranda Enterprise

INTER CA. – COSTING

a Vo	randa Enterprise		
9.	A product whose direct material cost	s and	direct labour costs are ₹ 200 and ₹ 100
	would consume 3 hours 4 hours and	5 hour	s in department A, B and C respectively.
	Overheads absorption rate is - A: ₹ 4	4.5 per	hour, B: ₹ 5 per hour and C: ₹ 10.5 per
	hour. The total cost of product is -		
	(a) ₹486	(b)	₹ 386
	(c) ₹214	(d)	₹ 500
10.	The budgeted fixed overheads amou	unted	to ₹ 75,000. The budgeted and actual
	production amounted to 15,000 units	and 2	0,000 units respectively. This means that
	there will be an -		
	(a) Under – absorption of ₹ 25,000	(b)	Under – absorption of ₹ 18,750
	(c) Over – absorption of ₹ 25,000	(d)	Over –absorption of ₹ 18,750
			<u>N</u>
11.	Given below are the costing records o	of a fac	tory:
	Cost of machine	₹1,0	00,000
	Scrap value	₹5,0	000
	Freight and installation charges	₹ 5,0	100 sise
	Repairs and maintenance cost		000 per month
	Wages of operator	$\rightarrow$	000 per month
	Estimated life	<b>1</b> 0 y	ears
	Factory operates 2,000 hours per year	r. Powe	er: 10 units per hour @ 50 paise per unit.
	The machine hour rate will be –		
	(a) ₹27 per hour	(b)	₹ 10.5 per hour
	(c) ₹56 per hour	(d)	₹46 per hour
12.	What is the machine hour rate on the		5
			ion: ₹ 2,000, Scrap value after 10 years:
	•		e:₹120 per annum, Estimated repair:
	•	units p	er hour @₹150 per 100 units, Estimated
	working hours: 2,000 per annum.		
	(a) ₹4.06	(b)	₹ 10.46
	(c) ₹13.26	(d)	₹ 14.56
13.	Calculate machine hour rate from the	e follov	ving:
			ip value : ₹ 1,200, Average repair and
	maintenance charges per month : ₹	150, 9	Standing charges allocated to machine



		month + 7 EQ. Effective working life	of	achina + 10,000 hours Bunning time nor
	-			achine : 10,000 hours Running time per
			cnine	5 units per hour @ : 19 paise per unit.
		ose the correct option –		
	(a)	₹ 4.00	(b)	₹ 3.95
	(c)	₹ 5.95	(d)	₹ 3.50
14.	Bud	geted working hours are 2,592 bo	ased c	on 8 hours per day for 324 days. This
	inclu	udes 300 hours for plant maintend	ance a	Ind 92 hours for setting up of plant. If
	set-	up time is to be taken as unprodu	uctive,	and total overheads per machine per
	yea	r is ₹ 2,72,116. Machine hour rate i	s: -	
	(a)	₹ 123.69	(b)	₹ 118.72
	(c)	₹ 104.98	(d)	₹ 108.84
				®
				0/9
		C		
				Sinvisc
			5	Enterpris
			20	
			0.0	
		CVere		
		3.		
		269		



**ACTIVITY BASED COSTING** 

#### THEORY BASED

- 1. Cost attribution to cost units on the basis of benefit received from indirect activities, such as ordering, setting-up, assuring quality is known as -

  - (a) Allocation (b) Activity based costing
  - (c) Always better control (d) Absorption

#### 2. Activity Based Costing is -

- (a) a method of accounting for material, labour and overhead costs related to products
- (b) a method of allocating indirect costs
- (c) another name for benchmarking

- (d) a cost object
- 3. What is one aspect of activity based costing that differs from traditional costing?
  - (a) Under activity based costing, allocation is based on the activities which generate the respective expenses
  - (b) Under activity based costing, overhead costs are equally divided between products, jobs, or departments
  - (c) Under activity based costing, direct and indirect costs are allocated based on a cause and effect relationship
  - (d) Under activity based costing, allocation is based on the units produced which is a more accurate allocation of costs
- 4. Which of the following is not a benefit of activity based costing?
  - (a) More accurate product costing (b) Enhanced control over overhead costs
  - (c) Better management decisions (d) Less costly to use
- 5. In activity based costing, indirect costs are allocated to the products based on:
  - (a) types of activities used by the product
  - (b) the extent to which the activities are used
  - (c) both (a) and (b)
  - (d) none of the above
- 270

**J.K. SHAH** C L A S S E S a Veranda Enterprise

INTER CA. – COSTING

		·		
6.	In a	ctivity based costing, an item for v	which o	cost measurement is required is called –
	(a)	Cost driver	(b)	Cost object
	(c)	Allocation	(d)	Cost pool
7.	In a	ctivity based costing, costs are ac	cumulo	ated by:
	(a)	Cost driver	(b)	Cost centre
	(c)	Cost pool	(d)	Cost object
8.	In a	n activity-based cost system, to v	vhat do	oes 'pooling costs' refer?
	(a)	Assigning various overhead costs	s to pro	oducts
	(b)	Collecting various types of costs	that re	elate to an activity
	(c)	Determining how much direct m	aterial	ls and labour should be allocated to a
		specific product or service		8
	(d)	Comparing the actual performar	nce of I	managers against the budget
9.	In a	ctivity based costing, the allocation	on bas	is used for applying costs to services or
	pro	ducts is called –		sise
	(a)	Cost driver	(b)	Cost object
	(c)	Allocation	(d)	Applicator
			90	
10.	The	term cost driver refers to -		
	(a)	any activity that can be used to	predict	t cost changes
	(b)	the attempt to control expenditu	ires at	a reasonable level
	(c)	the person who gathers and deli	vers co	ost data to the management accountant
	(d)	a factor that causes a change in	the co	ost of an activity
11.	A co	ost driver is:		
	(a)	An example of work overheads		
	(b)	A joint cost which is common over	er cost	centres
	(c)	Any cost relating to conveyance		
	(d)	An action which generates costs		
12.	A co	ost driver:		
	(a)	Is a transaction that is a major f	actor b	pehind cost
	(b)	Is a reason behind the overhead	cost	
	(c)	Is an allocation base	(d)	All of the above
		(27	/1	



13.	Mat	ch the following			
		COLUMN A		COLUMN B	
	1.	Machine set-up costs	(i)	Number of machine hours	
	2.	Machine operating costs	(ii)	Number of orders executed	
	3.	Materials handling and dispatch	(iii)	Number of set-ups	
	(a)	(1) - (iii), (2) - (i), (3) - (ii) (	b)	(1) - (ii), (2) - (iii), (3) -(i)	
	(c)	(1) - (iii), (2) - (i), (3) - (iii) (	d)	None of the above	
14.	Acti	vity cost driver rate:			
	(a)		b)	Total unit of level cost	
		Activity cost driver		Activity cost driver	
	(c)		d)	None of the above	
		Activity cost driver			
			4	6	
15.	Acti	vity rates are determined by –			
	(a)	dividing the actual cost for each o	lctivi	ty pool by the actual activity	base for
		that pool		erpi	
	(b)	dividing the cost budgeted for each	activ	vity pool by the estimated activ	vity base
		for that pool			
	(c)	dividing the actual cost for each act	tivity	pool by the estimated activity	base for
		that pool			
	(d)	dividing the cost budgeted for each	n acti	vity pool by the actual activity	/ base in
		that pool			
4.0	1.64			Sent due bane de la de la de	
16.		at is the proper sequence of events in			-
	(i)	Calculation of overheads application	on ra	tes.	
	(ii) (iii)	Identification of cost drivers Identification of cost pools			
	(iii) (iv)		rodur	+~	
	(iv)	Assignment of overheads cost to pr			
	(a)	ect the correct answer from the optic	nis gi		
	(b)	(i), (iii), (i $\vee$ ), (ii) (ii) (iii) (i) (i $\vee$ )			
	(D) (C)	(ii), (iii), (i), (i∨) (iii), (ii), (i), (i∨)			
	(c) (d)	(ii), (ii), (iv), (i)			
	(0)	\\\ \\\ \\\ \\\ \\\ \\\			



### NUMERICAL BASED

		-
1.	Company B uses activity-based	d costing and has the following activity cost pools
	and estimated overhead cost fo	or each pool:
	Machine related	₹ 3,50,000
	Handling material	₹ 2,40,000
	Processing purchase orders	₹7,20,000
	General factory	₹ 5,00,000.
	Material movements are	24,000.
	There were 36,000 orders	
	Total machine hours worked du	ring the period is 10,000.
	The amount of absorption rate	under traditional absorption costing is:
	(a) ₹10	(b) ₹20
	(c) ₹ 30	(d) ₹181
2.	Company X uses activity-based	costing for its two products: Product B and Product D.
	One of the activity cost pools is	parts administration. The total estimated overhead
	cost for that pool was ₹ 5,50,00	00 and the expected activity was 2,000 part types. If
	Product D requires 1,200 part t	ypes, the amount of overhead allocated to it would
	be:	r andu
	(α) ₹2,75,000	(b) ₹ 3,00,000
	(c) ₹ 3,30,000	(d) ₹ 3,45,000

3. A company manufactures two products using common handling facility. The total budgeted material handling cost is ₹ 1.20.000. The other details are:

ParticularsProduct AProduct BNumber of units produced6060Material moves per product line1030Direct labour hours per unit400400			
Material moves per product line1030	Particulars	Product A	Product B
	Number of units produced	60	60
Direct Jabour bours per unit 400 400	Material moves per product line	10	30
	 Direct labour hours per unit	400	400

Under activity based costing system, the material handling costs to be allocated to Product A (per unit) would be:

(a)	₹ 2,000	(b)	₹ 500
(c)	₹ 2,500	(d)	₹ 3,500

**J.K. SHAH** C L A S S E S a Veranda Enterprise

INTER CA. – COSTING

4.	Stor	es receiving	cost is ₹ 1,20	,000.			
	Pro	duct			Р	Q	R
	Cus	stomers' ord	ers executed (	(in numbers)	1,250	1,000	1,500
	Nu	mber of requ	uisitions raise	d	40	30	50
	The	cost driver r	rate for the st	ore receiving c	ost is:		
	(a)	₹1,000		(b)	₹32		
	(c)	₹31		(d)	None of	the above	
5.				ree products A			
			luced in produ	uction runs [bo	tches] of 1	00 units. S	etup costs
		80,000.				1	1
		duct			A	B	C
		ts produced			15,000	12,000	18,000
			rate for the se				
	(a)	₹4		(b)	₹0.25	16	
	(c)	₹ 400		(d)	₹ 0.0025		
					6	rise	
				Arando	Enterp		
			3	-			





### 4

**COST ACCOUNTING SYSTEMS (INTEGRATED** & NON – INTEGRATED ACCOUNTS)

#### THEORY BASED

- When is the following entry passed in non-integrated system -1.
  - Store ledger A/c

- Dr.
- To General ledger adjustment A/c
- (a) Material returned to supplier.
- (b) Materials purchased
- Materials returned from production department (c)
- (d) Job completed
- Under non-integrated accounts, if materials worth ₹ 5,000 are purchased for a 2. special job, then which account will be debited:
  - Special job account or Work in Process account (a) do Enterprise
  - (b) Material Control account
  - (c) Cost Control account
  - (d) None of the above
- If purchases of ₹ 500 are made for special job and directly received for job from the 3. supplier, then which of the following entry will be correct if accounts are maintained under non-integrated system?

(a)	WIP Control A/c	Dr.	500	
	To Cost Ledger Control A/c			500
(b)	Store Ledger Control A/c	Dr.	500	
	To Cost Ledger Control A/c			500
(c)	Cost Ledger Control A/c	Dr.	500	
	To Stores Ledger Control A/c			500
(d)	Cost Ledger Control A/c	Dr.	500	
	To WIP Ledger Control A/c			500

- When stores are issued for maintenance, the accounting entry is to 4. production overheads and _____ stores ledger control account. (a) debit; credit credit; debit (b) (c) deduct; add (d) divide; multiply
  - 275

### J.K. SH

a Veranda Enterprise



- 5. Abnormal losses in material are
  - Credited to Costing Profit & Loss A/c (a)
  - (b) Debited to Production Overhead Control A/c
  - (c) Credited to Store Ledger Control A/c
  - (d) Debited to Store Ledger Control A/c
- ____ account is debited for charging of indirect factory wages of ₹ 58,000. 6.
  - (a) Work-in-progress ledger control A/c
  - Stores ledger control A/c (b)
  - (c) Work overhead control A/c
  - (d) Cost ledger control A/c
- For charging depreciation of machinery which of the following entry is passed if 7. books are kept under non-integrated accounting system?

Dr. CC

Dr.

- (a) Depreciation A/c Dr. To Fixed Assets A/c
  - (b) Depreciation A/c
    - To General Ledger Control A/c
    - General Ledger Control A/c (c)
      - To Production Overhead Control A/c
    - (d) Production Overhead Control A/c Dr.
      - To General Ledger Control A/c
- When production overhead is over absorbed, then in Production Overhead Control 8. A/c
  - (a) There will be difference on debit side to Production Overhead Control A/c
  - (b) There will be difference on credit side to Production Overhead Control A/c
  - (c) Production Overhead Control A/c will get tally
  - (d) None of the above
- What journal entry is to be passed, at cost value, in non-integrated accounting 9. system when finished goods are sold -
  - (a) Debit General ledger adjustment account and Credit Costing profit and loss account
  - (b) Debit General ledger adjustment account and Credit Finished goods stock ledger account



- (c) Debit Cost of sales account and Credit Costing profit and loss account
- (d) Debit Cost of sales account and Credit Finished goods ledger control account
- 10. If the finished product is transferred to stores, a credit entry is made in _
  - and a corresponding debit entry is made in _
  - (a) Finished Goods Control A/c, Cost of Sales A/c
  - (b) WIP Control A/c, Finished Goods Control A/c
  - (c) Finished Goods Control A/c, WIP Control A/c
  - (d) Cost of Sales A/c, Finished Goods Control A/c
- 11. _____ account is credited for transfer of finished goods worth ₹ 1,26,000 is manufactured.
  - (a) Work-in-progress ledger control A/c
  - (b) Cost Ledger control A/c
  - (c) Finished goods ledger control A/c
  - (d) Cost of Sales A/c
- 12. Which of the following statement is correct in relation to Cost Ledger Control Account?
  - (a) This account is made to complete double entry
  - (b) All items of expenditure are credited to this account
  - (c) Balance in this account represents the net total of all the balances of the impersonal accounts
  - (d) All of the above
- 13.
  - account is debited for charging of indirect office staff wages of ₹ 5,58,000.
    - (a) Work-in-progress ledger control A/c
    - (b) Selling and distribution overheads control A/c
    - (c) Work overhead control A/c
    - (d) Administration overhead control A/c
- 14. _____ account is debited for issue of indirect material of ₹ 2,38,000 to sales department.

- (a) Work-in-progress ledger control A/c
- (b) Selling and distribution overhead control A/c
- (c) Work overhead control A/c
- (d) Administration overhead control A/c

**J.K. SHAH** C L A S S E S a Véranda Enterprise

15.	5 account is credited for return of direct material of ₹ 8,000, from production								
	department.								
	(a)	Work-in-progress ledger control A/c	(b)	Stores ledger control A/c					
	(c)	Work overhead control A/c	(d)	Cost ledger control A/c					
16.	Nor	ninal Ledger Control A/c invariably has _		·					
	(a)	Debit balance	(b)	Credit balance					
	(c)	No balance	(d)	None of the above					
17.	Cos	ting Profit & Loss A/c does not record							
	(a) Sales value of the goods								
	(b)	Balance of Production Overhead Contro	ol A/c						
	(c)	Balance of Cost of Sales A/c		®					
	(d)	Balance of Raw Material Control A/c							
18.	Which of the following account will be debited under the integrated accounting								
	system when materials are purchased on credit –								
	(a)	Purchases account	(b)	Stores ledger control account					
	(c)	Cost ledger control account	(d)	None of the above					
19.		account is credited for sale realized	zation	from debtors ₹ 32,00,000, under					
	integral system.								
	(a)	Work-in-progress ledger control A/c	(b)	Cost ledger control A/c					
	(c)	Debtors A/c	(d)	Costing Profit and Loss A/c					
20.	Rer	nt of the premises owned -							
	(a)	May be included in Integrated accounts	;						
	(b) May be included in Non-Integrated accounts								
	(c) Cannot be included in Non-integrated accounts								
	(d)	None of the above							
21.	. Which of the following is not considered in financial account –								
	(a) Interest received on bank deposits								
	(b) Transfer fees received								
	(c) Profit made on sale of investments, fixed assets, etc.								
	(d) Salary of the proprietor								



a Veranda Enterprise

- 22. Which of the following items are purely financial incomes _
  - Discount on issue of shares (a)
  - (b) Interest on bank loan
  - (c) Transfer fees received
  - (d) Notional interest on capital employed
- 23. Which of the following items is to be included both in cost accounts and financial accounts -
  - (a) Salary of the proprietor
  - (b) Rent on owned premises
  - (c) Notional interest on capital employed
  - (d) Salary to staff

24. If the closing stock figures are more in cost books as compared to those in financial books for reconciliation starting with the profit as per cost accounting, the difference due to stock valuation is -

- (a) Deducted from costing profit (b) Added to costing profit
- (d) None of the above (c) Ignored

25. Under-valuation of closing stock in cost accounts is _____ and undervaluation of opening stock in cost accounts is ______ while reconciling costing profits with financial profits.

(a) deducted, added added, deducted (b) (c) multiplied, divided (d) divided, multiplied





		UMERICAL B	ASED
1.	Balance as on 1st April 2023	₹1,240	
	Materials purchases	₹4,801	
	Materials issued to:		
	- Jobs	₹4,774	
	- Maintenance works	₹412	
	- Administration offices	₹34	
	- Selling department	₹72	
	What will be the closing balance	e of materic	al control account?
	(a) ₹749	(b)	₹ 794
	(c) ₹855	(d)	₹ 889
			ß
2.	Find out the material purchase	d during the	e year that will appear to Stores Ledger
	Control Account form the follow	ving data?	
	Stores Ledger Control Account		₹ 9,450
	(on 1st April, 2022)	5	ise
	Stores issued to production		₹45,370
	Material purchased for direct is	sue to produ	action ₹ 1,135
	Stores issued for capital WIP	- <u>do</u>	₹ 1,500
	Stores issued for factory repairs	0,	₹ 2,000
	Stores lost due to fire in stores		₹ 150
	Stores Ledger Control Account		₹ 12,830
	(on 31st March, 2023)		
	(a) ₹52,400	(b)	₹ 51,265
	(c) ₹ 53,535	(d)	₹ 50,130
3.	Finished Stock balance on 1.4.2	022 = ₹ 30,7	780.
	Finished goods transferred to w	arehouse du	uring the year = ₹ 2,02,900
	Sales = ₹ 2,56,000.		
	The company's gross profit is 2	5% on cost.	
	Finished Stock balance on 31.3.	2023 =?	
	(α) ₹28,880	(b)	₹83,880
	(c) ₹41,680	(d)	₹ 19,880

a Veranda Enterprise

4.	On 31st March, 2023, profit as per financial accounts was ₹ 50,000. A comparison					
	of cost and financial accounts revealed the following:					
	Works overheads over-absorbed		₹ 8,500			
	Excess depreciation charged in cost acco	unts	₹ 3,000			
	Interest on investments included in finan	cial accounts only	₹ 2,500			
	From the above information, the profit as per cost accounts will be –					
	(a) ₹47,000	(b) ₹36,00	00			
	(c) ₹ 41,000	(d) ₹53,00	00			

- 5. The financial records of a company showed a net profit of ₹ 6,70,000 for the period ended 31st March, 2015. On further examination of cost and financial records, the following facts were discovered: Works overheads under-recovered in cost ₹ 16,240, Office overheads over-recorded in cost ₹ 4,000, Interest on investments not included in cost ₹ 16,000 The profit as per cost records is -
  - (a) ₹ 6,66,250
     (b) ₹ 6,66,240

     (c) ₹ 6,67,270
     (d) ₹ 6,68,250
- 6. The profit as per financial accounts are ₹ 84,700. The values of opening and closing stock as shown in cost accounts and financial accounts are as under:

	Details	Financial Accounts ₹	Cost Accounts ₹					
	Raw materials							
	Opening	54,000	52,000					
	Closing	60,000	59,400					
	Work – in – progress							
	Opening	26,000	29,600					
	Closing	20,000	17,500					
From the above information, the profit as per costing records is –								
	(a) ₹83,400	(b)	) ₹82,000					
	(c) ₹80,000	(d)	) ₹79,400					

- 7. During the year ended 31st March, 2023, the profit of the company is ₹ 63,450 as per financial records. The following details are given:
  Opening stock overstated in cost accounts
  Closing stock understated in cost accounts
  ₹ 7,600
  Factory overheads under recovered in cost accounts
  ₹ 4,500



INTER CA. – COSTING

	The profit as per cost accounts will be -					
	(a)	₹ 69,950	(b)	₹ 65,950		
	(c)	₹ 51,850	(d)	₹ 56,950		
8	\\/h	on costing loss is ₹ 48 000	work o	werhead under-absorbed being ₹ 2,000, the		

0.	when costing toss is x 40,		overheud under-absorbed being < 2,000, the	
	loss as per financial accour	nts should	be	
	(a) ₹ 50,000	(b)	₹ 46,000	

a Veranda Enterprise

<b>V</b> = 17		<b>V</b> = <b>V</b>	
(c)	₹ 2,000	(d)	None of the above.





#### PROCESS & OPERATION COSTING

#### THEORY BASED

 Clean Labs develops film using a three-step process that moves progressively through three departments. Currently direct materials, direct labour and overheads are accumulated by departments.

The cost accumulation system that best describes the system that Clean Labs is using is:

- (a) Job-order Costing (b) Activity-based Costing
- (c) Service Costing (d) Process Costing
- 2. In process, conversion cost means -

- (a) Direct materials, direct labour, direct expenses
- (b) Direct labour, direct expenses, indirect material, indirect labour, indirect expenses
- (c) Prime cost plus factory overheads
- (d) All costs up to the product reaching the consumer, less direct material costs
- 3. The spoilage that occurs due to inefficient operating conditions and is ordinarily controllable is called:
  - (a) Normal spoilage(b) Abnormal spoilage(c) Normal defectives(d) None of these
- 4. The type of loss that should not be allowed to affect the cost of good units is:
  - (a) Normal loss
    (b) Abnormal loss
    (c) Standard loss
    (d) None of these
- 5. In process costing, abnormal gain would arise if -
  - (a) Actual units lost during the process were more than the normal loss
  - (b) Closing stock at end of the period was higher than opening stock
  - (c) Actual units lost during the process were less than the normal loss
  - (d) Estimate of cost per unit was below the actual cost per unit of output

## J.K. SHAH

a Veranda Enterprise

(a)

INTER CA. – COSTING

- 6. Process Account is credited by ____
  - Cost of normal loss
  - (c) Cost of abnormal loss (d)

(b) Scrap value of normal loss

- (d) Both (b) and (c)
- 7. The cost of normal process loss is:
  - (a) Absorbed by good units produced
  - (b) Debited to Costing P&L account
  - (c) Absorbed by good units produced and amount realized by the sale of loss units should be debited to process account
  - (d) Debited to Costing P&L account amount realized by the sale of loss units should be credited to process account
- 8. Balance in abnormal loss account is transferred to -
  - (a) Process account
  - (b) Costing profit and loss account
  - (c) Partly to the process account and partly to costing profit and loss account
  - (d) None of the above

9. When an abnormal gain in a process occurs, the accounting entry is to be made:

- (a) Process account debit and Abnormal gain account credit
- (b) Abnormal gain account debit and P & L account credit
- (c) Abnormal gain account debit and Normal wastage account credit
- (d) Normal wastage account debit and abnormal gain account credit
- 10. In process costing, if an abnormal gain arises, the process account is generally:
  - (a) Debited with the scrap value of the abnormal gain units
  - (b) Debited with the full production cost of the abnormal gain units
  - (c) Debited with the production cost minus scrap value of the abnormal gain units
  - (d) Credited with the full production cost of the abnormal gain units
- 11. The two main methods of calculating equivalent production are -
  - (a) FIFO method and average cost method
  - (b) LIFO method and standard cost method
  - (c) LIFO method and market price method
  - (d) FIFO method and market price method

INTER CA. – COSTING

	a r 😮		chterprise		
1	12.		is valued in terms of equivalent pr	roductio	on units.
		(a)	Stock of raw material	(b)	Stock of work-in-progress
		(c)	Stock of finished goods	(d)	All the above three stocks
1	13.	Und	er Weighted Average Method –		
		(a)	The cost to complete opening work-in-	-progre	ess is ignored
		(b)	The cost to complete opening work-in-	- progre	ess and other completed units are
			calculated separately		
		(c)	The cost of opening work-in-progress	and cos	st of the current period are added
			and the aggregate cost is then divide	d by th	ne output in terms of completed
			units		
		(d)	None of these		
1	4.	Whe	en average method is used in process	costing	g, the opening work-in-progress
		cost	s are:		
		(a)	Subtracted from the new costs	(b)	Added to the new costs
		(c)	Kept separate from the new costs	(d)	Ignored
				20	rpris
1	15.	The	situation of unrealized profit in the clos	ing sto	ck arises in the case of:
		(a)	Process losses	(b)	Equivalent production
		(c)	By-products and joint products	(d)	Inter process profits
			2		
			NUMERICAL B	ASED	
			•		
1	L.	An i	nput of 60,000 kgs. of material is introd	duced in	nto the process and the expected
		loss	is 5%. If the actual output from the proc	ess is 5	5,000 kgs., the abnormal loss is –
		(a)	3,000 kgs.	(b)	1,500 kgs.
		(c)	2,000 kgs.	(d)	2,750 kgs.
2	2.	The	input in a process is 8,600 units and no	rmal lo	oss is considered at 5% of input. If
		the	actual output is 8,200 units, then there	will be	:
		(a)	Abnormal loss of 30 units		
		(b)	Abnormal loss of 400 units		
		(c)	Abnormal gain of 400 units		
		(d)	Abnormal gain of 30 units		
			$\frown$		

	3. In Ruby Ltd. 10,000 units of raw material were introduced in Process-I. The actual						
		output and	normal loss of respective	proces	sses are as follows:		
		Process	Output (units)	No	ormal loss on input units		
		I	9,000		10%		
		II	6,800		20%		
		III	5,400		25%		
		Abnormal g	ain in Process III is –				
		(a) 400 un	its	(b)	500 units		
		(c) 450 un	its	(d)	300 units		
	4.	In Process A,	100 units of raw material w	ere intr	oduced at a cost of₹1,000.	Manufacturing	
		wages were	₹ 500 and factory overhed	ads ₹ 1	02. Out of the units introd	luced, 10% are	
		normally los	t during manufacture and	they ho	ave scrap value of ₹ 3 each	. The output of	
		Process A wo	as 75 units. The value of al	onormo	al loss in Process A is –		
		(a) ₹45		(b)	₹ 168		
		(c) ₹262		(d)	₹ 270		
					G rise		
	5.	The followin	ng information is given:		erpin		
		Input of rav	w material @ ₹ 50 per un	it	1,000 units		
		Direct Mate	erial	190	₹ 15,000		
		Direct Wage			₹ 9,000		
		Production	overheads 🔗 💙		₹ 12,000		
		Actual outp	out transferred to next pro	ocess	900 units		
		Normal Los	SS		5%		
_		Value of Sc	rap		₹ 20 per unit		
				e trans	sferred to costing profit an	id loss account	
			to the nearest rupee):	/1.5			
_		(a) ₹3,474		(b)	₹ 4,474		
		(c) ₹4,300	)	(d)	₹ 4,250		
_							
_							
_							
			2	86			



6.	Following information is available:			
	Input of raw material		1,000 units @ ₹ 25 per un	it
	Direct material		₹ 7,50	0
	Direct wages		₹ 4,50	0
	Production overheads		₹ 6,00	0
	Actual output transferred to next pro	cess	900 unit	S
	Normal loss		59	%
	Value of scrap		₹ 10 per un	it
	The cost of output transferred to next	proces	ss will be –	
	(a) ₹38,700	(b)	₹ 40,263	
	(c) ₹ 38,250	(d)	₹ 43,500	

## 7. A product is completed in three consecutive processes. Details of normal and abnormal losses are as follows:

 Process	I	II	III
 Normal loss units	250	470	215
Abnormal loss units	50	-	35
Abnormal loss value (₹)	300	-	770
Abnormal gain units	_	70	-
 Abnormal gain value (₹)	_	840	_

Realisable scrap value per unit of process I, II and III are  $\gtrless$  1,  $\gtrless$  5 and  $\gtrless$  6 respectively. Indicate from out of the following, what will be the abnormal gain to be transferred to Costing P & L Account?

to costing r a Ericcount.		
(a) ₹490	(b)	₹ 810
(c) ₹890	(d)	₹ 840

8. Following information is available as regards Process I:

		,
Units introduced	14,100 units at ₹ 42,300	
Additional material	₹ 1,560	
Direct wages	₹ 3,500	
Production overheads	₹ 5,250	
Scrap value of normal loss	₹ 2 per unit	

The output of Process I was transferred to Process II at ₹ 4 per unit. The percentage

of wastage in Process I will be:

(a)	13.44%	(b)	12.95%
(c)	14.83%	(d)	11.88%

a Ve	randa Enterprise						
9.	In a process 8,000 units are introduced	d durir	ig a period. 5% of input is normal loss.				
	Closing work in progress 60% complete is 1,000 units. 6,600 completed units are						
	transferred to next process. Equivalent production for the period is:						
	(a) 9,000 units	(b)	7,440 units				
	(c) 5,400 units	(d)	7,200 units				
10.	Input material :	10,00	00 units				
	Normal loss of total input :	8%					
	Closing work-in-progress :	900 u	units				
	Degree of completion for closing stock	of wo	rk-in-progress and abnormal loss:				
	Material - 100%						
	Labour - 70%						
	Output transferred to next process 7,9	00 uni	ts.				
	From the above information, equivale	ent pro	oduction units for material and labour				
	are:						
	(a) 9,200 and 8,930 respectively	(b)	9,200 and 8,810 respectively				
	(c) 8,800 and 8,930 respectively	(d)	8,800 and 8,810 respectively				
			terpine				
11.	During the month July, 2023, 15,000 un	its wer	e completed in process I and transferred				
	to the process II. Opening stock as or	n 1st J	uly, 2023 was 5,000 units and closing				
	stock as on 31st July, 2023 was 10,000	0 units					
	Degree of completion for both openi	ng and	l closing stock:				
	Material 100%						
	Labour and overhead 40%						
	Equivalent production units for labour	and o	verheads using FIFO method are:				
	(a) 18,000 units	(b)	17,000 units				
	(c) 20,000 units	(d)	25,000 units				
12.	In process A, 20,000 units are introduce	ed duri	ng a particular month. The normal loss				
	is estimated to be 4% of the input. At	the er	nd of the month 2,400 units were lying				
	as incomplete. The stagewise complet	ion of	the inventory was given as under:				
	Materials : 80% complete, Labour : 60	)% con	nplete and Overheads : 50% complete.				
	16,600 units were transferred to fin	ished	stores. Equivalent units in respect of				
	material =?						
	(a) 20,000 units	(b)	18,000 units				
	(c) 18,240 units	(d)	18,720 units				



_								
	Consider the following details to answer questions 13 and 14:							
	Ope	ening	J WIP		1,000 units			
	Cost incurred on opening WIP				₹ 1,10,000			
	Cost incurred in the process				₹ 19,30,000			
Units introduced during the month			roduced during the m	onth	10,000 units			
	Tra	nsfer	red to next process		9,000 units			
	Clo	sing	WIP (75% complete)		800 units			
	Nor	mal	loss		10% of total input			
	Scr	ap vo	alue		₹ 10 per unit			
	13.	Equ	ivalent units for the m	onth will be:				
		(a)	10,000 units	(b)	9,700 units			
		(c)	9,600 units	(d)	9,800 units			
	14.	Cos	t per equivalent produ	action unit is:				
		(a)	₹ 210.31	(b)	₹ 198.97			
		(c)	₹ 209.18	(d)	₹ 211.35			
					erpine			
	15.	In a	company adopting pr	ocess costing, the	output of a process is transferred to next			
		-			od, the total cost and profit of the process			
					ively. The total value of closing stock was			
		₹6,		unrealized profit	in closing stock of the process is:			
		(a)	₹712	(b)	₹ 768			
		(c)	₹816	(d)	None of the above			
				(289)				



6

#### JOINT PRODUCTS AND BY PRODUCTS

#### THEORY BASED

- Individual products, each of a significant sales value, produced simultaneously from 1. the identical raw materials are called: (a) Joint Product (b) **Common Product** (c) **By-Product** (d) Main Product 2. Gasoline, diesel, paraffin and asphalt which are obtained from Crude Oil are: Joint Products (b) **Co-Products** (a) **Unique Products** (c) **By-Products** (d) 3. Which of the following is used as a method for apportioning total joint cost over the joint products? (a) Average unit cost method (b) Contribution margin method Market value method All of these (c) (d) relate to two or more products from a common production process or 4. element-material, labour and overhead or any combination thereof or so locked together that one cannot be produced without producing the other. (a) Sunk cost (b) Imputed cost (c) Joint cost (d) **Replacement cost** 5. The stage of production at which separate products are identified is known as -(a) Split-off point Break-even point (b) (c) Re-order point (d) Cost indifference point costs incurred upto the point where individual products can be identified 6.
  - are called

(a)	Mixed	(b)	Joint
(c)	Separate	(d)	None of the above

INTER CA. – COSTING

dre					
7.	Cos	ts that are incurred after the split	-off p	oint a	of joint products in a production
	pro	cess are referred to as:			
	(a)	Joint costs		(b)	Post Separation costs
	(c)	By-product costs		(d)	Manufacturing costs
8.	The	e main purpose of accounting of joint	t prod	lucts (	and by-products is to –
	(a)	determine the profit/loss on each	produ	ict line	е
	(b)	determine the selling price			
	(c)	comply with the statutory requirer	nents	·	
	(d)	identify the cost and load it on the	e mair	n prod	luct
9.	Met	thod of apportioning joint costs on t	he ba	sis of	output of each joint product is:
	(a)	Sales value at split off point meth	od	(b)	Average cost method
	(c)	Physical unit method		(d)	Contribution method
10.	Unc	der net realizable value method of a	ipport	ioning	g joint costs to joint products, the
	furt	ther processing cost is:			ise
	(a)	Added to joint cost	~ ~	(b)	Deducted from joint cost
	(c)	Deducted from sales value	2.5	(d)	Ignored
			70	-	
11.	For	the purpose of allocating joint costs	s to jo	int pr	oducts, the sales price at point of
	sale	e, reduced by cost to complete after	split	-off, is	s assumed to be equal to the:
	(a)	Joint costs	(b)	Sale	price less a normal profit margin
	(c)	Net sales value at split off	(d)	Tota	l Costs
12.		are defined as "any saleable	e or l	Jsable	e value incidentally produced in
	add	lition to the main product."			
	(a)	By-products		(b)	Joint products
	(c)	Common products		(d)	Secondary products
13.	An	outcome of a production process	consi	dered	as relatively less important as
	con	npared to the main product is called	1 –		
	(a)	By-product		(b)	Co-product
	(c)	Joint product		(d)	Core product

a Veranda Enterprise

J.K. SH

**INTER CA. – COSTING** 

- 14. In sugar manufacturing industries, molasses is also produced along with sugar. Molasses may be of smaller value as compared with the value of sugar and is known as -(a)
  - **By-product** (b) Common product (c) Joint product (d) None of these

#### 15. When a by-product does not have any realizable value, the cost of by-product is:

- Transferred to Costing Profit & Loss A/c (a)
- (b) By-product cost is borne by the good units
- By-product cost is ignored (c)
- (d) By-product cost is determined taking value of similar goods

#### NUMERICAL BASED

- 1. A company produces three joint products A, B and C. The company has chosen 'physical quantity method. Up to the point of split off, the total production of A, B and C is 80,000 kgs. The quantity of A, B and C produced is 25,000 kgs., 35,000 kgs. and 20,000 kgs. respectively. Total joint cost is ₹ 5,00,000. Joint cost allocated to product 'A' is -(a) ₹1,25,000 (b) ₹ 2,18,750
  - ₹1,56,250 (c)

(d) ₹ 1,66,666

tgrauga Consider the following details to answer questions 2 and 3

A company manufactures two products, Product P and Product Q, out of a joint process. The joint costs incurred are ₹ 6,30,000 that generated 18,000 kgs. of P and 12,000 kgs. of Q. Further processing costs beyond split-off point are ₹ 14 per unit for Product P and ₹ 9 per unit for Product Q. After further processing Product P sells for ₹ 24 per unit and Product Q sells for ₹ 39 per unit.

The amount of joint cost allocated to Product P using physical-quantity basis would be: 2.

(a)	₹ 3,15,000	(b)	₹ 3,78,000
(c)	₹ 2,32,000	(d)	₹ 3,02,400

3. The amount of joint cost allocated to Product Q using net realizable value method would be:

292

(a) ₹2,10,000 (b) ₹ 3,78,000 (c) ₹4,20,000 (d) ₹ 3,02,400

a Veranda Enterprise

4.	A company's plant processes 6,750 units of a raw material at a cost of ₹ 80 per unit						
	to produce two products X and Y.						
	The process yield is as under:						
	Product X 80%						
	Product Y 12%						
	Process loss 8%						
	Processing cost is ₹ 2,25,000 of which labour cost is accounted for 66%. Labour is						
	chargeable to products X and Y in the ratio of 100 : 80. Joint cost apportioned to						
	Product Y will be:						
	(a) ₹ 99,783 (b) ₹ 1,46,413						
	(c) ₹ 80,413 (d) None of these						
5.	JK Ltd. manufactures two products from a joint manufacturing process. The two						
	products developed are Product J and Product K. A standard production run incurs						
	joint costs of ₹ 1,00,000 and results in 6,000 units of J and 9,000 units of K. Each						
	unit of J sells for ₹ 200 per unit and each unit of K sells for ₹ 450 per unit. Assuming						
	no further processing work is done after the split-off point, the amount of joint cost						
	all a sectod to Draduct K using a slag calls, at write aff and has						

allocated to Product K using sales value at split off would be:

(a) ₹60,000

(c) ₹ 50,000 (b) ₹77,142 (d) ₹22,857

1910Ugo 6. A company buys a particular raw material and processes it in Department I which splits-off into products X, Y and Z. Product X is sold at the split-off point, with no further processing. Products Y and Z require further processing before they can be sold. Product Y is processed in Department II and Product Z is processed in Department III. Following data is available for 2022-23:

Details for the three products are as follows:

		Product				
 Particulars	X Y Z					
 Sales (units)	10,000	15,000	22,500			
 Closing stock (units)	5,000	-	7,500			
 Sale price per unit (₹)	30	64	50			



If the company uses Net Realizable Value method for allocating joint costs, the net realizable values of the three products will be:

- realizable values of the three products will be
- (a) ₹ 3,00,000, ₹ 9,60,000 and ₹ 11,25,000
- (b) ₹ 3,00,000, ₹ 3,00,000 and ₹ 25,000
- (c) ₹ 4,50,000, ₹ 3,00,000 and ₹ 4,00,000
- (d) None of the above
- 7. A company produces two joint products, P and V. In a year, further processing costs beyond split-off point spent were ₹ 8,000 and ₹ 12,000 for 800 units of P and 400 units of V respectively. P sells at ₹ 25 and V sells at ₹ 50 per unit. A sum of ₹ 9,000 of joint costs were allocated to Product P based on net realizable value method. What were the total joint costs in a year?
  - (a) ₹ 15,000(b) ₹ 22,500(c) ₹ 27,000(d) ₹ 36,000
- 8. In an oil mill, four products emerge from a refining process. The joint cost of purchasing the crude oil and processing is ₹ 40,000. The other details as under:

	Sales at	Further processing	Sales after further	
Product	split-off point (₹)	costs (₹)	processing (₹)	
А	20,000	80,000	1,20,000	
В	12,000	32,000	40,000	
С	28,000	36,000	48,000	
D	20,000	-	-	

Which of the products should be further processed for maximising profits?

- (a) Only Product A (b) Product B and C
- (c) All the products (d) None of the products
- 9. A company produces three joint products P, Q and R. The products are processed further. Pre-separation costs are apportioned on the basis of weight of output of each joint product. The following data are provided for the month of May, 2023
  Cost incurred up to separation point: ₹ 10,000



_	Dentionland		Product				
	Particulars	Р	Q	R			
	Output (in kgs.)	100 ₹	70 ₹	80 ₹			
	Costs incurred after separation point Sale price per kg.	2,000	1,200	800			
	After further processing	50	80	60			
	At pre-separation point (estimated)	25	70	45			

Which is the best course of action for the company?

(a) All the three products should be further processed

- (b) Product P and Q should be further processed and Product R should be sold at split-off point
- (c) Product P and R should be further processed and Product Q should be sold at split-off point
- (d) Product Q should be further processed and Product P and R should be sold at split-off point
- 10. A factory producing article A also produces a by-product B which is further processed into finished product, the joint cost of manufacture is ₹ 10,000. The subsequent cost incurred on A is ₹ 5,000 and on B is ₹ 3,000.

Selling Prices are: A - ₹ 16,000

B – ₹ 8,000

Estimated profit on selling prices is 25% for A and 20% for B. Assume that selling expenses are in proportion of sales prices. Joint costs apportioned to A and B will be:

(a)	₹ 5,000 and ₹ 5,000	(b)	₹ 6,800 and ₹ 3,200
(c)	₹ 6,733 and ₹ 3,267	(d)	None of these

11.	11. Two products P and Q are obtained in crude form and require further processing at						
	a cost of ₹ 5 for P and ₹ 4 for Q per unit before sale. Assuming a net margin of 25%						
	on cost, their sale prices are fixed at ₹ 13.75 and ₹ 8.75 per unit respectively. During						
	the period, the joint cost was ₹ 88,000	) and t	he output were P – 8,000 units and				
	Q – 6,000 units. Joint cost per unit will be:						
	(a) ₹8 and ₹4	(b)	₹ 6 and ₹ 3				
	(c) $\mathcal{F}$ 7 22 and $\mathcal{F}$ / 20	(d)	None of these				

INTER CA. – COSTING

a Ve	a Veranda Enterprise							
12.	12. A manufacturing concern produced two joint products A and B whose sales values							
	were ₹ 1,52,000 and ₹ 1,68,000 respectively and selling expenses were ₹ 20,000 and							
	₹ 80,000 respectively. The joint cost was ₹ 1,67,600. If the joint cost was apportioned							
	on cost of sales basis, it is:							
	(a) ₹ 33,520 and ₹ 1,34,080 (b) ₹ 79,610 and ₹ 87,990							
	(c) ₹ 1,00,560 and ₹ 67,040 (d) ₹ 83,800 and ₹ 83,800							
13.	In a manufacturing concern, the joint expenses of products X, Y and Z are ₹ 25,000.							
	Subsequent expenses of products X, Y and Z are ₹ 5,900, ₹ 4,000 and ₹ 4,450							
	respectively. Sales values are : X ₹ 30,000, Y ₹ 20,000 and Z ₹ 15,000. Estimated							
	profit on sales are : X 40%, Y 30% and Z 25%. What is the amount of share in the							
	joint expenses of product X, Y and Z respectively if the selling expenses are 6% on							
	sales value?							
	(a) ₹ 12,100, ₹ 10,000 and ₹ 6,800							
	(b) ₹ 10,300, ₹ 8,800 and ₹ 5,900							
	(c) ₹ 11,538, ₹ 7,692 and ₹ 5,769							
	(d) ₹ 10,405, ₹ 8,092 and ₹ 6,503							
	erp''							
14.	A factory produces two products, A and B from a single joint process. The joint							
	manufacturing costs during a particular month are:							
	Direct Material ₹ 30,000							
	Direct Labour ∂₹9,600							
	Variable Overheads ₹12,000							
	Fixed Overheads ₹ 32,000							
	Sales: A – 100 units @ ₹ 600 per unit							
	B – 120 units @ ₹ 200 per unit							
	Joint costs apportioned on the basis of Contribution Margin Method to each product							
	will be:							
	(a) ₹ 38,000 and ₹ 45,600       (b) ₹ 41,800 and ₹ 41,800							
	(c) ₹71,745 and ₹11,855 (d) ₹55,455 and ₹28,145							
4 5								
15.	JK Ltd. produces Product J and gets a by-product K out of a joint process. The net							
	realizable value of the by-product is used to reduce the joint production costs before							
	the joint cost are allocated to the main product. The company incurred joint production							
	costs of ₹ 4,00,000. The main product J is not marketable at split off point. Thus, it has							
	to be further processed. Details of company's operation are as under:							



Destite Less	Developed at 1	Described K	
Particulars	Product J	By-product K	
 Production (units)	10,000	200	
Sale price per kg.	₹ 45	₹5	
Further processing cost	₹ 1,01,000	-	
	earn profit of ₹ 1,00,000,	then what should be sell	ing price
per kg. of Product J:			
(a) ₹60.10 per kg.		per kg.	
(c) ₹60 per kg.	(d) ₹45	per kg.	
		8	
		1,9	
		ise	
		rpriv	
	Entr		
	S S Entr		
6	Verance		
	3		
	(297)		



7

#### SERVICE OR OPERATING COSTING

### THEORY BASED

		•			
1.	Ser	vice costing is applicable to:			
	(a)	Hotels & Lodges	(b)	Power generation	
	(c)	Transport undertaking	(d)	All of the above	
2.	The	e method of costing used both in	ι a cinem	a and a hospital is costing.	
	(a)	service	(b)	marginal	
	(c)	job	(d)	process	
3.	Ser	vice costing is not used in the w	hich one	of the following:	
	(a)	electricity	(b)	transport	
	(c)	hospitals	(d)	electronics	
				G vise	
4.			not used l	by the organisation engaged in providing	
	ser	vices?		EUre	
	(a)	Per Metre	(b)	Tonne-Km	
	(c)	Passenger-Km	(d)	Kilowatt-Hour	
		- 3 -			
5.	In t	ransport service costing, costs a	ıre classif	īed as:	
	(a)	Standing charges, running cha	irges & m	aintenance costs	
	(b)	Fixed cost, normal cost & stan	idard cos	t	
	(c)	Variable cost, fixed cost & ma	rginal co	st	
	(d)	Standard cost, marginal cost	& fixed co	ost	
6.	Cos	t of diesel and lubricants is:			
	(a)	Operating Cost	(b)	Fixed charges	
	(c)	Semi-variable cost	(d)	None of the above	
7.	Wh	ich of the following is not an ite	m of star	nding charges in transport costing?	
	(a)	Garage rent	(b)	Road license and other taxes	
	(c)	Repairs and maintenance	(d)	Supervisor's salary	

INTER CA. – COSTING

dVC	ranaa i	Enterprise					
8. Depreciation is treated as fixed cost if it is related to -							
	(a)	Activity level	(b)	Related with machine hours			
	(c)	Efflux of time	(d)	None of the above			
9.	Abs	olute tonne-km. is an example of:					
	(a)	Composite unit in power sector	(b)	Composite unit for oil and natural gas			
	(c)	Composite unit for bus operation	(d)	Composite unit of transport sector			
10.	Cost	t Unit of Hospital Industry is:					
	(a)	Tonne	(b)	Student per year			
	(c)	Kilowatt Hour	(d)	Patient Day			
11.	Com	posite Unit of Hotel Industry is:		Ø			
	(a)	Per room	(b)	Per bed			
	(c)	Per day	(d)	Per room-day			
12.	Jobs	s undertaken by Information Techr	nology	and Information Technology Enabled			
	Serv	vices organisations are considered o	ıs:	terpi			
	(a)	Project	(b)	Batch work			
	(c)	Both (a) & (b)	(d)	None of these			
		C Vara.					
13.	Cost	t units used in power sector is calle	ed:				
	(a)	Number of hours	(b)	Kilo meter (KM)			
	(c)	Number of electric points	(d)	Kilowatt-hour (KWH)			
14.	BOT	approach means:					
	(a)	Buy, Operate and Transfer	(b)	Build, Operate and Trash			
	(c)	Build, Own and Trash	(d)	Build, Operate and Transfer			
15.		product development activities in i		•			
	(a)	Processing of claim	(b)	Selling of policy			
	(c)	Provision of conditions	(d)	Policy application processing			
	-		•				
16.		t-product development activities in		·			
	(a)	Selling of policy	(b)	Processing of claim			
	(c)	Both (a) and (b)	(d)	Neither (a) or (b)			
		(299					



#### NUMERICAL BASED

- A transport company is running 4 buses between two cities, which are 60 kms. apart. 1. Seating capacity of each bus is 45 passengers. Actual passengers carried by each bus is 80% of seating capacity. All buses run on all days of the month. Each bus makes one round trip per day. Assuming 30 days in a month, the passenger-kms. are -
  - (a) 5,62,500 (b) 5,18,400 (c) 6,40,000 (d) 2,59,200
- 2. From the following information, the total passenger kilometers for the month of May, 2023 will be: Number of Buses 4 5

60 km

All days

45 passengers

90% of capacity

- Round trips made by each bus per day
- Distance of route
- Capacity of bus

Normal passenger travelling

Days operated in the month

- (b) 30,13,200 Passenger-kms.
  (c) 7,29.000 Passenger-kms.
- 14,58,000 Passenger-kms. (d)
- Prakash automobiles distributes its goods to a regional dealer using a single lorry. 3. The dealer's premises are 40 kilometers away by road. The lorry has a capacity of 10 tonnes. The lorry makes the journey twice a day fully loaded on the outward journeys and empty on return journeys. The lorry operates on a five-day week. Total effective tonne-kms. for four week period will be : 0 000 1 000

(c) 32,000 (d) 16,000	(a)	8,000	(D)	4,000
	(c)	32,000	(d)	16,000

Vipul travels provided mini buses to an IT company for carrying its employees from 4. home to office and dropping back after office hours. It runs a fleet of 8 mini buses for this purpose. The buses are parked in a garage adjoining the company's premises. Company is operating in two shifts (one shift in the morning and one shift in the

INTER CA. – COSTING

afternoon). The distance travelled by each mini bus one way is 30 kms. The companyworks for 20 days in a month. The total distance travelled in a year by each bus will be:(a) 28,800 kms.(b) 4,800 kms.

- (c) 57,600 kms. (d) 2,400 kms.
- 5. Total passenger-km. run by ABC Ltd. was 21,60,000 for the year between town Z and town A. The bus made 3 round trips per day. Seating capacity of the bus was 50 passengers and average daily occupancy was 80% and the bus runs on an average 25 days in a month. Calculate the distance between towns Z and A.
  (a) 30 kms.
  (b) 25 kms.
  (c) 45 kms.
  (d) 40 kms.
- 6. A transport service company incurred a total operating cost of ₹ 1,40,625 in June, 2023 to operate five buses between two places which are 50 kms. apart. Each bus is having a seating capacity of 50 passengers and all buses run on all days with one round trip only. If the operating cost per passenger-km., is ₹ 0.25, then the capacity occupied in each bus is:
  (a) 60%
  - (c) 80% (d) 100%
- 7. A hotel has 200 rooms accommodation. The normal occupancy in summer is 90% and winter 40%. The period of summer and winter is taken 8 months and 4 months respectively. Assume 30 days in each month. The total rooms occupancy in a year will be –

  (a) 38,400 room-days
  (b) 52,800 room-days
  - (a)
     30,400 room-days
     (b)
     32,000 room-days

     (c)
     9,600 room-days
     (d)
     72,000 room-days
- Calculate the cost to be charged per day per room for a multinational hotel company 8. using the following information: Total Rooms in hotel 100 Occupied in summer 80% 30% Occupied in winter Period of summer and winter six months each and normal days in a month are 30. Total cost incurred ₹8,88,800 ₹24.68 ₹ 44.89 (a) (b) ₹34.68 ₹ 25.68 (c) (d)
  - 301



- 9. A hotel has a capacity of 100 single bed-rooms and 40 double bed-rooms. The average occupancy for single bed-room is 80% and for double bed-rooms is 60% throughout the year of 365 days. The rent for double bed-room has been fixed 1.50 times of rent of single bed-room. Total operational cost of the year is ₹1,96,45,760 and hotel wants to earn profit of 20% on chargeable price. Chargeable room rent per day for single and double bed-room will be:
  - (a) ₹556.80 and ₹835.20
  - (b) ₹ 580 and ₹ 870
  - (c) ₹646.90 and ₹970.40
  - (d) ₹517.50 and ₹776.30

Consider the following details to answer questions 10 and 11

A hotel has a capacity of 100 single rooms and 20 double rooms. The average occupancy of both single and double rooms is expected to be 80% throughout the year of 365 days. The rent for double room has been fixed at 125% of a single room. The costs are as under: Variable costs: Single room ₹ 220 each per day; Double rooms ₹ 350 each per day Fixed costs: Single room ₹ 120 each per day; Double rooms ₹ 250 each per day

10. If the hotel wants to earn profit of 20% on room rent, the total room rent for the year will be:

(a)	₹ 2,09,87,500	$\mathcal{O}$		10
			V	

- (c) ₹ 1,67,90,000 🔗 🕻
- (b) ₹ 1,61,18,400
   (d) None of these
- 11. Rent chargeable for single and double room per day will be:
  (a) ₹ 575 and ₹ 718.75
  (b) ₹ 580 and ₹ 870
  (c) ₹ 646.90 and ₹ 970.40
  (d) ₹ 460 and ₹ 575
- 12. A group of Health care services has decided to establish an Intensive Care Unit (ICU). The unit's capacity shall be of 50 beds and 10 more beds, if required, can be added. It was reported that for 200 days in a year 50 beds were occupied, for 105 days 30 beds were occupied and for 60 days 20 beds were occupied. The hospital hired 250 beds accommodate the flow of patients. However, this never exceeded the normal capacity of 50 beds on any day. The total bed-days for the year will be:
  (a) 14,350
  (b) 14,600
  - (c) 26,850 (d) None of these



Consider the following details to answer questions 13 and 14

SLS infrastructure built and operate 110 kms. highway on the basis of Built-Operate-

Transfer (BOT) for a period of 25 years. A traffic assessment has been carried out to

estimate the traffic flow per day shows the following figures:

Sl. No.	Type of Vehicle	Daily traffic volume	
1.	Two wheelers	44,500	
2.	Cars and SUVs	3,450	
3.	Bus and LCV	1,800	
4.	Heavy commercial vehicles	816	

The estimated cost of the project is ₹ 1,15,615.25 Lakhs.

On the basis of the vehicle specifications (i.e. weight, size time saving etc.), the following

weights has been assigned to the passing vehicles:

	Sl. No.	Type of Vehicle				
	1.	Two wheelers	5%			
	2.	Cars and SUVs	20%			
	3.	Bus and LCV	30%			
	4.	Heavy commercial vehicles	45%			
_						

13. The total project cost per day of concession period will be:

(a)	₹ 3,16,75,000	3	(b)	₹ 12,67,000
(c)	₹ 12,85,000		(d)	None of these

14. If the company wants to earn a profit of 15% on total cost, the toll fee to be charged for per vehicle of each type will be:

	Two wheelers	Cars and SUVs	Bus and LCV	Heavy commercial vehicles
(a)	₹ 1.64	₹84.47	₹242.84	₹ 803.52
(b)	₹ 28.81	₹28.81	₹28.81	₹ 28.81
(c)	₹ 19.06	₹76.24	₹114.36	₹ 171.54
(d)	None of these			
() ()	b) c)	b) ₹28.81 c) ₹19.06	b)₹ 28.81₹ 28.81c)₹ 19.06₹ 76.24	b)₹ 28.81₹ 28.81₹ 28.81c)₹ 19.06₹ 76.24₹ 114.36



#### MATERIAL COST CONTROL, STOCK VALUATION AND STOCK CONTROL

#### THEORY BASED

1. Direct material can be classified as -

8

- (a) Fixed cost(b) Variable cost(c) Semi-variable cost(d) None of these
- 2. _____ is the optimum order quantity of material to be ordered every time an order is placed.
  - (a) Standard Ordered Quantity (SOQ) (b) Special Order Quantity (SOQ)
  - (c) Economic Order Quantity (EOQ) (d) None of these
- 3. At the economic ordering quantity level, the following is true:
  - (a) The ordering cost is minimum
  - (b) The carrying cost is minimum
  - (c) The total ordering cost is equal to the total carrying cost
  - (d) The purchase price is minimum
- 4. A store ledger is a record of receipts, issues and closing balances of material by entering
  - (a) Quantity only (b) Quantity and value
  - (c) Value only (d) None of these

5. Under which of the following methods, the materials in stock are valued at the price of the latest purchases:

- (a) Base stock method (b) First in first out method
- (c) Last in first out method (d) Highest in first out method
- During the time of inflation, the method of pricing material issues which leads to a lower material costs for a job is:
  - (a) FIFO(b) LIFO(c) HIFO(d) Standard Pricing Method
    - 304



7.	In case of rising prices, FIFO method will provide –					
	(a)	Lowest value of closing stock and	d profi	t		
	(b)	Highest value of closing stock an	id prof	ït		
	(c)	Highest value of closing stock bu	t lowe	est value of profit		
	(d) Lowest value of closing stock but highest value of profit					
8.	In a	situation of rising prices, profit ar	nd tax	liability would be lower under		
	met	thod than under method	of ma	terial issue pricing.		
	(a)	FIFO; LIFO	(b)	LIFO; FIFO		
	(c)	LIFO; Average	(d)	FIFO; Average.		
9.	lssu	e of materials during a period of	f time	are priced at the latest purchase cost		
	und	ler:				
	(a)	LIFO	(b)	FIFO		
	(c)	Simple average	(d)	Weighted average		
				5/1.5		
10.	Wh	en prices fluctuate widely, which of	f the fo	ollowing method will even out the effect		
	of f	luctuations?		terpin		
	(a)	Weighted average	(b)	FIFO		
	(c)	LIFO	(d)	Simple average		
		- Vero.				
11.	Diff	erences in stock of material due t	.0	are written off to Profit and Loss		
	Acc	ount and do not form part of man	ufactu	uring cost.		
	(a)	Normal causes	(b)	Abnormal causes		
	(c)	Unavoidable causes	(d)	All of the above		
12.	ABC	Canalysis is				
	(a)	a system of profit planning	(b)	a technique of financial analysis		
	(c)	a technique of inventory control	(d)	a technique of profit determination		
13.				entory control, in which materials are		
			that c	costly and more valuable materials are		
	give	en greater attention.				
	(a)	MAX-MIN plan	(b)	Review of slow and non-moving items		
	(c)	ABC Analysis	(d)	Order cycling system		



- 14. Which one of the following statements is true in ABC classification of materials-
  - (a) 'C' items of material have moderate % of cost and high % of quantity
  - (b) 'A' items of material have high % of cost and low % of quantity
  - (c) 'A' items of material have high % of cost and high % of quantity
  - (d) 'B' items of material have moderate % of cost and low % of quantity

#### 15. In ABC analysis, 'C' class items require -

(a) tight control(b) loose control(c) moderate control(d) high safety stock

#### NUMERICAL BASED

- A firm requires 12,800 units of a certain component which it buys @ ₹ 60 each. The cost of placing an order and following it up is ₹ 150 and annual storage charges work out to 10% of the cost of items. Number of units to be ordered to get maximum benefit to the firm are -
  - (a) 1,000 units
     (b) 900 units

     (c) 800 units
     (d) 320 units
- A company requires 1,500 units of an item per month. The cost of each unit is ₹30.
   The cost of placing an order is ₹ 200 and the material carrying charges work out to be 20% of the average material. The economic order quantity (EOQ) is -

(a)	1,096 units	(b)	316 units
(c)	490 units	(d)	33 units

- 3. S limited produces 4,000 litres of paints on a quarterly basis. Each litre requires 2 kgs. of raw material. The cost of placing one order for raw material is ₹ 40 and the purchasing price of raw material is ₹ 50 per kg. the storage cost and interest cost is 2% and 6% per annum respectively. Economic Order Quantity will be:
  (a) 283 kgs.
  (b) 566 kgs.
  - (c) 400 kgs. (d) 800 kgs.
- 4. If annual total carrying cost, per unit carrying cost and cost per order are ₹15,000,
   ₹ 10 and ₹ 150 respectively, then Economic Order Quantity will be :
  - (a) 1,500 units
     (b) 3,000 units

     (c) 100 units
     (d) 200 units
    - 306

INTER CA. – COSTING

a Veranda Enterprise							
5.	A company purchases 2,000 units of a particular item per year at a unit cost of ₹20.						
	The ordering cost is $\rell$ 50 per order and the inventory carrying cost is 25% on unit						
	cost. What will be the total cost, if company decides to buy on the basis of EOQ?						
	(a) ₹41,325	(b)	₹ 41,000				
	(c) ₹41,500	(d)	₹ 41,525				
6.	EOQ is 200 units, ordering cost ₹ 20 p	per ord	er and total purchases 4,000 units. The				
	carrying cost per unit will be –						
	(a) ₹2	(b)	₹ 6				
	(c) ₹4	(d)	None of the above				
7.	If the annual carrying cost of materic	al Z is ₹	t 4 per unit and its total carrying cost is				
	₹ 12,000 p.a., the economic order que	antity o	of the material is:				
	(a) 3,000 units	(b)	4,000 units				
	(c) 5,000 units	(d)	6,000 units				
			5/1.5				
8.	Quarterly consumption of materials		00 kgs.				
	Cost of placing an order	:₹5	o terpin				
	Cost per unit	:₹4	once				
	Storage and other carrying costs		of average inventory				
	The economic order quantity and nur	nber o	f orders to be placed per quarter of the				
	year will be - 3						
	(a) 400 kgs. and 5 orders						
	(b) 500 kgs. and 4 orders						
	(c) 500 kgs. and 12 orders						
	(d) 400 kgs. and 6 orders						
9.							
			) units				
	Normal consumption per week		0 units				
	Re-order period	: 2 to	o 4 weeks				
	· · ·	(b)	600 units				
	(c) 1,200 units	(d)	800 units				
	5. 6. 7.	<ul> <li>5. A company purchases 2,000 units of a The ordering cost is ₹ 50 per order a cost. What will be the total cost, if company and the total cost of the total cost of total cost of total cost, the economic order and total cost, the economic order and total cost per unit.</li> <li>8. Quarterly consumption of materials cost of placing an order cost per unit.</li> <li>8. Quarterly consumption of materials cost of placing an order.</li> <li>8. Quarterly consumption of an and total cost per unit.</li> <li>9. For a product X, following information.</li> <li>9. The re-order level will be -</li> <li>(a) 400 units.</li> </ul>	<ul> <li>A company purchases 2,000 units of a partial The ordering cost is ₹ 50 per order and the cost. What will be the total cost, if company (a) ₹ 41,325 (b) (c) ₹ 41,500 (d)</li> <li>EOQ is 200 units, ordering cost ₹ 20 per order carrying cost per unit will be - <ul> <li>(a) ₹ 2</li> <li>(b) (c) ₹ 4</li> <li>(c) ₹ 4</li> <li>(c) ₹ 4</li> <li>(c) ₹ 4</li> </ul> </li> <li>16 the annual carrying cost of material Z is ₹ ₹ 12,000 p.a., the economic order quantity of (a) 3,000 units (b) (c) 5,000 units (c)</li></ul>				

	10.	10. The maximum and minimum lead time is 4 weeks and 3 weeks respectively. If the						
		maximum and minimum weekly consumption is 25 units and 20 units respectively,						
		the re-ordering level will be -						
		(a)	100 units		(b)	110 units		
		(c)	120 units		(d)	140 units		
	11.	In a	company, weekly mi	nimum and m	naximu	m consumption of Material A is 25 and		
		75 ι	inits respectively. The	re-order qua	ntity a	s fixed by the company is 300 units. The		
		mat	erial is received with	in 4 to 6 wee	ks fror	n issue of supply order. Maximum level		
		of M	Iaterial A is –					
		(a)	640 Units		(b)	650 Units		
_		(c)	175 units		(d)	560 units		
	12.		owing information is	<u> </u>				
		Nor	mal usage 50 units p	er week, maxi	imum I	usage 75 units per week, reorder period		
		4 to	6 weeks. The minimu	um level of st	ock wi	ll be -		
		(a)	250 units		(b)	150 units		
		(c)	450 units		(d)	200 units.		
						Euc		
	13.		order quantity	: 300 kgs.	00			
			mum usage	: 20 kgs. pe	r day			
			mum lead time	c 5 days				
			imum stock level	: 400 kgs.				
		Re-order level will be -						
_		(a)	350 kgs.		(b)	200 kgs.		
		(c)	375 kgs.		(d)	150 kgs.		
	14.				•	mal Consumption is 150 units, Maximum		
		Re-order Period is 10 days and Normal Re-order Period is 8 days, then Re-order						
			el will be:					
		(a)	1,500 units		(b)	4,000 units		
		(c)	1,200 units		(d)	3,700 units		
	15.	V Ltd. is the manufacturer of picture tubes for TV. The following are details of their						
				-	-	veek, Maximum usages 200 tubes per		
		wee	k; Normal usages 10	0 tubes per w	/eek; le	ead time to supply 4-6 weeks; and Re-		
				(30)	8)			



order quantity 400 tubes. What would be the maximum and minimum level of stock?

- (a) 1,400 units and 700 units (b) 1,200 units and 700 units
- (c) 1,300 units and 600 units (d) 1,100 units and 600 units
- 16. A company produces a single product for which following data is available: Average production per week : 200 units Usage per unit : 10 kgs. Re-order level : 8,000 kgs. Delivery time required : 2 weeks The minimum level of stock required will be -(a) 3,000 kgs. (b) 5,000 kgs. (c) 4,000 kgs. (d) 2,500 kgs.
- 17. If minimum stock level and average stock level of a raw material are 4,000 and9,000 units respectively, then its reorder quantity will be
  - (a) 8,000 units
     (b) 10,000 units

     (c) 11,000 units
     (d) 9,000 units
- 18. 4,000 kgs. of material is purchased @ ₹ 2 per kg. Normal wastage is estimated at the rate of 10%. The wastage has recovery value of ₹ 1.10 per kg. Calculate cost of material of work order of 600 units, if each unit requires 1.5 kg. of material (a) ₹ 1,260
  (b) ₹ 1,800
  (c) ₹ 1,620
  (d) ₹ 1,890
- 19. Following information is available regarding a Component X:

 		· · · · · · · · · · · · · · · · · · ·
1st January, 2023 :		
Opening balance	50 units @ ₹ 4	
Receipts :		
5th January, 2023	100 units @ ₹ 5	
12th January, 2023	200 units @₹5.50	
Issues :		
2nd January, 2023	30 units	
18th January, 2023	170 units	
The value of closing stoc	k according to FIFO metho	od is –
(a) ₹ 660	(b) ₹77	0
(c) ₹825	(d) ₹1,1	.00

INTER CA. – COSTING

20.	Amo	aze Ltd. had an openin	inventory o	of 5,000	0ι	units costing ₹ 5 per unit on 1st April,
	202	3. Following receipts o	and issues to	ok plac	ce	in April, 2023:
	5th	April, 2023	Purchased &	300 uni	its	a@₹8 per unit
	12t	n April, 2023	Purchased 2	200 uni	its	a@₹8 per unit
	15t	n April, 2023	Issued 3,00	0 units	5	
	25t	n April, 2023	Purchased 1	1,000 u	Juli	its @ ₹ 9 per unit
	Cost		)th April, 202	23 unde		weighted average basis will be -
	(a)	₹ 25,500		(b)		27,000
	(c)	₹ 20,000		(d)	₹	23,500
						(8)
 				_		
 					Y	
 						terprise
						+erp'
 				201	21	
			1000	0.0		
 			0			
				_		
			31	0_)		



9

#### INTER CA. – COSTING

#### EMPLOYEE COST AND DIRECT EXPENSES

#### THEORY BASED

- 1. Employee cost includes -(a) Wages and Salaries (b) Allowances and incentives All of the above (c) Payment for overtime (d) Which of the following is a situation in which the bonus under Halsey Plan (50%) as 2. well as under Rowan Plan will be same? (a) When time saved is less than time taken (b) When time saved is more than time taken (c) When time saved is equal to time taken (d) No such situation is possible 3. If the time saved is less than 50% of the standard time, then wages under Rowan and Halsey premium plan on comparison gives -More wages under Rowan plan than Halsey plan (a) (b) More wages under Halsey plan than Rowan plan Equal wages under both plans (c) (d) None of the above Idle time is the time under which -4. Full wages are paid to workers No productivity is given by the workers (a) (b) Both (a) and (b) None of the above (c) (d) The abnormal idle time is due to: 5. (a) (b) tea break rest pauses strikes or lockout (d) (c) tool setting 6. Cost of idle time due to abnormal causes should be : (a) Charged to overhead costs (b) Charged to respective jobs
  - (c) Charged to costing profit and loss account
  - (d) None of the above
- 311



- 7. Cost of idle time due to non-availability of raw material is -
  - (a) Charged to costing profit and loss
  - (b) Charged to overheads
  - (c) Charged to respective jobs
  - (d) None of the above
- 8. What will be the treatment of overtime premium in cost accounting, if it is due to circumstances beyond control
  - (a) Charged to general overheads
  - (b) Charged to the job directly
  - (c) Charged to the concerned department
  - (d) Charged to costing profit and loss account
- 9. If the overtime arises for completing a job within a specified time as requested by the customer, then the entire amount of overtime including overtime premium should be charged:

(b)

To general overheads

- (a) To that customer
- (c) To costing profit and loss account (d) To a particular department
- 10. If the overtime is done irregularly to meet the requirements of production, then the overtime premium is charged to:
  - (a) The specific job directly (b) Factory overheads
  - (c) Costing profit and loss account (d) Any of the above
- 11. The rate of change of labour force in an organisation during a specified period is called
  - (a) Labour efficiency (b) Labour turnover
  - (c) Labour productivity (d) Labour planning
- 12. Which one of the following, does not account for increasing labour productivity:
  - (a) Job satisfaction(b) Motivating labour(c) Proper supervision and control(d) High labour turnover
- 13. Which of the following are the methods of measurement of labour turnover?
  - (a) Separation rate method and Replacement method
  - (b) Replacement method and Labour flux rate method
    - 312

J.K. SH/ **INTER CA. – COSTING** a Verondo Enterprise Separation rate method and Labour flux rate method (c) Separation rate method; Replacement method and Labour flux rate method (d) Labour turnover is measured by -14. Number of workers replaced / average number of workers (a) Number of workers left / number in the beginning plus number at the end (b) Number of workers joining / number in the beginning of the period (c) (d) All of these 15. Example of Direct Expenses is Rent (a) (b) Royalty charged on production None of these (c) Bonus to employee (d) NUMERICAL BASED A worker is allowed 2 hours to produce 5 units of a product. Wages are paid to the 1. worker @ ₹ 20 per hour. In a 48 hours week, the worker produced 150 units. The earnings and effective rate per hour of the worker as per Rowan plan will be -(a) ₹1,940 and ₹40.42 (b) ₹ 1,450 and ₹ 30.21 ₹ 1,152 and ₹ 19.20 🧞 (d) ₹ 1,152 and ₹ 24.00 (c) 2. Wage rate : ₹ 1.50 per hour Time allowed for job : 20 hours : 15 hours Time taken The total earnings and effective rate per hour of the worker under Halsey plan is -(a) ₹ 26.25 and ₹ 1.31 ₹ 26.55 and ₹ 1.77 (b) ₹ 26.25 and ₹ 1.75 ₹ 27.55 and ₹ 1.84 (c) (d) 3. If standard time is 72 hours, then what would be time saved to getting same bonus under Halsey Plan and Rowan Plan? (a) 24 hours (b) 36 hours 48 hours (d) 18 hours (c)

INTER CA. – COSTING

a Veranda Enterprise						
4. During the third week of March, Mr. R. produce	4. During the third week of March, Mr. R. produced 420 units. The standard time allowed to					
produce one unit is 10 minutes. If he received	produce one unit is 10 minutes. If he received wages for a guaranteed 48 hours per week					
at the rate of ₹ 5 per hour and bonus accordin	g to Hasley Plan, the total earning was:					
(a) ₹295 (b)	₹ 350					
(c) ₹ 240 (d)	₹ 276.67					
Consider the following details to answer questions 5	and 6					
A worker takes 15 hours to complete a partic	ular work for which time allowed is 20					
hours. His wage rate is ₹ 5 per hour. Following a	dditional information is available:					
Material cost of the work₹ 50						
Factory Overheads 100% of wages						
5. Factory cost of the work if the worker is pai	id bonus as per Halsey Plan					
(a) ₹87.50 (b)	₹ 137.50					
(c) ₹225 (d)	₹ 75					
	5/, 9					
6. Factory cost of the work if the worker is pai	id bonus as per Rowan Plan					
(a) ₹ 93.75 (b)	₹ 143.75					
(c) ₹ 75 (d)	€₹237.50					
7. A skilled worker is paid a guaranteed wage	rate of ₹ 150 per hour. The standard time					
allowed for a job is 10 hours. He took 8 hou	irs to complete the job. He has been paid					
wages under Rowan Incentive Plan and ear	ned an effective hourly rate of ₹ 180 per					
hour. The time in which he should complet						
Halsey Incentive Scheme (50%), and he war	nts to maintain the same effective hourly					
rate of earnings, will be:						
(a) 8 hours (b)	10 hours					
(c) 7.14 hours (d)	None of these					
8. A worker in PQR Ltd., is paid a guaranteed v	· ·					
	per unit for a particular product is 4 hours. X, a machine man, has been paid wages					
under the Rowan incentive plan and he ha						
on the manufacture of that particular prod						
scheme, his effective hourly rate would be:						
(a) ₹67.50 (b)	₹ 52.50					
(c) ₹ 70.00 (d)	₹ 65.00					

(314)

d V C	ranaa Enterprise				
9.	A skilled worker is paid a guaranteed wage rate of ₹ 15 per hour in a 48-hour				
	week. The standard time to produce a unit is 18 minutes. During a week, a skilled				
	worker has produced 200 units of the product. Wages of worker under piece-rate				
	with guaranteed weekly wage will	be:			
	(a) ₹720	(b)	₹ 240		
	(c) ₹ 3,000	(d)	₹ 900		
10.	Relevant data regarding number of	workers	on roll is given below for June, 2023:		
	At the beginning of the month 75	0			
	At the end of the month 85	0			
	During June, 2023, 10 workers left	:, 30 wor	kers were discharged and 100 workers		
	were recruited. Of these, 15 workers	s were rec	cruited in the vacancies of those leaving,		
	while the rest were engaged for an	expansic	on scheme.		
	The labour turnover rate according	to replac	cement method for June, 2023 is -		
	(a) 1.875 %	(b)	1.647 %		
	(c) 1.750 %	(d)	5.00 %		
			- relipine		
11.	The cost accountant of Zed Ltd. ha	s compu	ted the following labour turnover rates		
	for the quarter ended 31st March, 2	2023:			
	Under Flux Method	6%			
	Under Replacement Method 10	)%			
	Under Separation Method 6	5%			
	If the number of workers replaced	during th	e quarter is 75, find out the number of		
	workers left and discharged:				
	(a) 48	(b)	45		
	(c) 30	(d)	64		
12.	Labour turnover rate for the quarter	ended 3	1st Dec. 2018 as 16%, 8% and 6% under		
	flux, replacement and separation methods respectively. If the number of workers				
	replaced during the quarter is 60. V	Vhat nun	nber of workers recruited and joined?		
	(a) 112	(b)	75		
	(c) 15	(d)	100		



Consider the following details to answer questions 13 to 15

Following data have been extracted from the books of PQR limited:

(i) Salary (each employee, per month)	₹ 30,000 25% of salary
	25% of salary
(ii) Bonus	2370 OF Satary
(iii) Employer's contribution to PF, ESI etc	15% of salary
(iv) Total cost for employees' welfare activities	₹ 6,61,500 per annum
(v) No. of employees	175
(vi) Normal idle time	70 hours per annum
(vii) Abnormal idle time (due to power failure)	50 hours
(viii) Working days per annum	310 days of 8 hours

#### 13. Annual cost of each employee

(a)	₹ 3,60,000	(b)	₹ 5,04,000
(c)	₹ 11,65,500	(d)	₹ 5,07,780

#### 14. Employee cost per hour

(a)	₹204.75	(b) ₹215.16	
(c)	₹234	(d) ₹210.70	
		Ente	

# 15. Cost of abnormal idle time, per employee (a) ₹ 10,535 (b) ₹ 10,758 (c) ₹ 11,700 (d) ₹ 10,237.50

#### 16. Royalty paid on sales ₹ 89,000 and Software development charges related to product

is ₹ 22,000. Direct Expenses will be:

(a)	₹ 1,11,100	(b)	₹ 1,11,000
(c)	₹ 1,11,110	(d)	₹ 1,10,000



#### **UNIT & BATCH COSTING**

#### **THEORY BASED**

Unit Costing is applicable where: 1.

10

- (a) Products produced are unique and no two products are same
- (b) Dissimilar articles are produced as per customer specification
- Homogeneous articles are produced on a large scale (c)
- (d) Products made require different raw materials

#### 2. Batch Costing is similar to job costing except that a:

- (a) Job becomes a cost unit
- (b) Batch becomes the cost unit instead of a job
- Process becomes a cost unit (c)
- (d) None of the above

#### Batch production is suitable for: 3.

- (a) Mass production in batches
- do Enterprise Production of homogeneous articles in batches (b)
- (c) Production of articles in mass scale
- (d) Mass production in jobs
- In batch costing, at the level of production of economical lot size: 4.
  - (a) Carrying cost is minimum
  - (b) Setup cost is minimum
  - (c) Total set-up cost and carrying cost is minimum
  - (d) Computation of cost of production is easy
- 5. In Batch Costing, with increase in batch size:
  - (a) There is an increase in carrying cost and set-up cost
  - (b) There is a decrease in carrying cost and set-up cost
  - There is an increase in carrying cost and set-up cost is reduced (c)
  - (d) There is a decrease in carrying cost but the set-up cost is increased



## NUMERICAL BASED

Amaze Ltd. manufactures ring binders which are embossed with customer's own logo. 1. A customer has ordered a batch of 500 binders. The following information gives the cost for a typical batch of 100 binders: Direct material ₹ 50 Direct labour ₹ 20 Machine set-up ₹5 Design and art work ₹15 Prime cost ₹90 Amaze Ltd. absorbs production overheads @ 10% of direct wages. 5% is added to the total production cost of each batch to allow for selling and distribution expenses. Profit margin is 20% of sales value. Selling price of 500 binders will be -₹ 120.75 (a) ₹605 (b) ₹603.75 (d) ₹386 (c) A company manufactures several components in batches. The following data relates 2. to one component: : 32,000 units Annual demand :₹120 Set-up cost per batch Annual rate of interest 2:12% Cost of production per unit : ₹ 16 The optimum batch size is (a) 4,000 units 3,000 units (b) (c) 2,500 units (d) 2,000 units Monthly demand for a product 3. 500 units Setting-up cost per batch ₹60 Cost of manufacturing per unit ₹20 Rate of interest 10% p.a. The economic batch quantity is -(a) 400 units (b) 600 units

(d)

318

200 units

(c) 500 units

a Veranda Enterprise

J.K. SH

A company manufactures a component in a process. Material cost is ₹ 6 per component, 4. Wages of the operator ₹ 7.20 per hour, Machine hour rate ₹ 1.50 per hour, setting up time of machine (productive) 5 hours, manufacturing time 10 minutes per component. Company producing 50 batches consist of 100 components in each batch. What will be the cost per batch and total setting up cost? ₹740.00 and 43.50 ₹745.00 and 43.50 (a) (b) ₹745.00 and 36 (d) ₹74.00 and 36 (c) 5. G ltd. manufactures 'S' that is used by hospitals for surgery. As per the estimates provided by Pharmaceutical Industry Bureau, there will be demand of 40 million units of 'S' in the coming year. G ltd. is expected to have a market share of 2.5% of the total market demand of 'S' in the coming year. It is estimated that it costs ₹ 1.5 as inventory holding costs per unit per month and that the set-up cost per run of manufacture is ₹ 225. The optimum run size for 'S' will be: (a) 1,09,545 units (b) 17,320 units (d) 5,000 units (c) 31,623 units Veranda Enterprise 319



11

**JOB COSTING** 

#### **THEORY BASED**

- Which of the following costing methods is most suitable for the industries, where the 1. production is not on continuous basis, rather it is only when order from customers is received and that too as per the specifications of the customers? Process costing (b) Job costing (a)
  - (c) **Batch costing** (d) Service costing
- In case work undertaken or products produced are of diverse nature, the system of 2. costing to be used should be:
- Service Costing (a) (b) Job Costing None of these
  - (d) (c) **Process Costing**

3. Job costing is used in

- Furniture making **Repair shops** (a) (b) (Ch Cid) All of the above (c) Printing press
- Suitable costing system for repair shops is: 4.
  - (a) Unit costing (b) **Operation costing** Operating costing (d) Job costing (c)
- 5. Which of the following method of costing is suitable for Interior Decoration? Service costing (a) Job costing (b)
  - **Batch costing** (c) (d) **Process Costing**
- The most suitable cost system where the products differ in type of material and 6. work performed is (a) Service Costing (b) Job costing
  - Process costing All of these. (c) (d)

 J.K. SHAH C LASSES a Véranda Enterprise
 INTER CA. – COSTING

 7. In a job cost system, costs are accumulated
 (a) On a monthly basis
 (b) By specific job

 (a) On a monthly basis
 (b) By specific job
 (c) By department or process
 (d) By kind of material used

8. The production planning department prepares a list of materials and stores required for the completion of a specific job order, this list is known as:

- (a) Bin card (b) Bill of material
- (c) Material requisition slip (d) Purchase requisition

9. In job costing to record the issue of direct materials to a job which of the following document is used?

- (a) Purchase order(b) Goods receipt note(c) Material requisition(d) Purchase requisition
- 10. Which of the following is not a part of job order cost sheet (a) Direct material
  (b) Direct labour
  - (c) Actual factory overheads (d) Applied factory overheads.

NUMERICAL BASED

<u>, e</u>l

1. From the following particulars relating to Job No. 555:

		₹		
Direct	: materials	16,000		
Direct	: labour	8,000		
Direct	expenses	1,600		
Works	s overheads are	recovered on the b	oasis o	f 50% on prime cost and administrative
overh	eads at 10% of	works cost. The to	tal cos	t of Job No. 555 is
(a)	₹ 45,000		(b)	₹ 45,240
(c)	₹ 42,240		(d)	₹ 43,000

The following information is extracted from the job ledger in respect of Job No. 404:
 Material :₹ 3,400

- Wages : 80 hours @ ₹ 2.50 per hour
- Variable overheads incurred for all jobs :₹ 5,000 for 4,000 labour hours

**INTER CA. – COSTING** 

If the job is billed for ₹ 4,200, the profit will be -

(a)	₹ 600	(b)	₹ 500
(c)	₹ 700	(d)	₹ 650

A company calculates the prices of jobs by adding overheads to the prime cost and adding 30% to total costs as a profit margin. Job number Y256 was sold for ₹ 1,690 and incurred overheads of ₹ 694. What was the prime cost of the job?

(a)	₹ 489	(b)	₹ 606
(c)	₹ 996	(d)	₹ 1,300

4. A company has been asked to quote for a job. The company aims to make a net profit of 30% on sales. The estimated cost for the job is as follows:

Direct materials 10 kgs. @ ₹ 10 per kg.

Direct labour 20 hours @ ₹ 5 per hour

Variable production overheads are recovered at the rate of  $\gtrless$  2 per labour hour.

Fixed production overheads for the company are budgeted to be ₹ 1,00,000 each year

and are recovered on the basis of labour hours.

There are 10,000 budgeted labour hours each year. Other costs in relation to selling,

distribution and administration are recovered at the rate of  $\stackrel{>}{<}$  50 per job.

The sales value of the job will be:

- (a) ₹700
- (c) ₹490

5.

(b) ₹ 637(d) None of these

A factory uses job costing system. The following is the cost sheet for the year 2019-20:

		<b>, , , , , , , , , ,</b>
Particulars	Amt. (₹)	
Direct Materials	18,00,000	
Direct Wages	15,00,000	
Prime Cost	33,00,000	
Add : Factory Overheads	9,00,000	
Cost of Production	42,00,000	
Add : Administration Overheads (General)	8,40,000	
Add : Selling and Distribution Overheads	10,50,000	
Cost of Sales	60,90,000	
Add : Profit	12,18,000	
Sales	73,08,000	
	Direct Materials Direct Wages Prime Cost Add : Factory Overheads Cost of Production Add : Administration Overheads (General) Add : Selling and Distribution Overheads Cost of Sales Add : Profit	Direct Materials18,00,000Direct Wages15,00,000Prime Cost33,00,000Add : Factory Overheads9,00,000Cost of Production42,00,000Add : Administration Overheads (General)8,40,000Add : Selling and Distribution Overheads10,50,000Cost of Sales60,90,000Add : Profit12,18,000



INTER CA. – COSTING

In 2019-20, the factory has received an order for a job. It is estimated that direct materials required will be ₹4,80,000 and direct labour will cost ₹3,00,000. The factory overheads are recovered as percentage of wages, whereas, other overheads are recovered as percentage of cost of production. Assuming the selling and distribution overheads have gone up by 15%, the price of for the job if factory intends to earn the same rate of profit on sales will be: (b)

Veranda Enterprise

(a) ₹17,13,600

₹ 14,28,000 (d) None of these

(c) ₹16,66,000

	K. SHAH ASSES Veranda Enterprise		INTER CA. – COSTING	
	12	BU	IDGET	
		HEORY BAS	ED	
1	From the following, which one is	- functione	-l hudaat	
1.	From the following, which one is (a) Master budget	a functiona	Fixed budget	
	(c) Sales budget	(d)	Current budget	
2.		to change	in relation to level of activity actu	ıally
	attained is known as -			
	(a) Fixed budgeting	(b)	Flexible budgeting	
	(c) Performance budgeting	(d)	Functional budgeting	
3.	The fixed-variable cost classification	tion has a s	special significance in the preparatic	n of
э.			special significance in the preparatio	
	(a) Flexible budget	(b)	Master budget	
	(c) Cash budget	(d)	Capital budget	
		19	EUL	
4.	If actual output is lower than bu	dgeted outp	put which of the following costs we	ould
	you expect to be lower than the	original buc	dget?	
	(a) Total variable costs 🔗	(b)	Total fixed costs	
	(c) Fixed costs per unit	(d)	Variable costs per unit	
5.	If a company plans to sell 16	000 units c	of product but sells 20,000, the r	nost
J.			associated with the sales will be I	
	budget based on			Jy u
	(a) The original planned level o	of activity	(b) 18,000 units of activity	
	(c) 20,000 units of activity	<u> </u>	(d) 16,000 units of activity	
6.	If a company wishes to establish a	l factory ove	erhead budget system in which estime	ated
	costs can be derived directly from	n estimates	s of activity levels, it should prepare	a:
	(a) Master budget	(b)	Cash budget	
	(c) Flexible budget	(d)	Fixed budget	

7.	Bud	lget which remains unchange	d rego	ardless	of the actual level of activity is known		
	as						
	(a)	Fixed budget		(b)	Functional budget		
	(c)	Flexible budget		(d)	Cash budget		
8.	The	basic difference between a s	tatic t	oudget	and a flexible budget is –		
	(a)	A static budget is based on a	one sp	ecific l	evel of production and a flexible budget		
		can be prepared for any pro	oducti	on leve	el within a relevant range		
	(b)	A static budget is for an en	itire p	roduct	ion, but a flexible budget is applicable		
		only to a single departmen	t				
	(c)	Flexible budget allows man	nagem	ent lib	erty in meeting goals, whereas a static		
		budget is based on a fixed s	stando	ard.			
	(d)	A flexible budget considers	only v	ariable	e costs, but a static budget considers all		
		costs					
9.	Abı	udget that gives a summary o	f all th	ne func	tional budgets and budgeted statement		
	of p	of profit and loss is called –					
	(a)	Flexible budget		(b)	Master budget		
	(c)	Performance budget		(d)	Zero base budget		
			-0	90			
10.	Whi	ich one of the following woul	d not	form p	part of master budget –		
	(a)	Cash budget		(b)	Statement of profit and loss		
	(c)	Statement of financial posi	tion	(d)	None of the above.		
11.	Sale	es budget is a					
	(a)	Expenditure budget		(b)	Functional budget		
	(c)	Master budget		(d)	None of the above		
12.	A Li	td. is a manufacturing compo	any th	at has	no production resource limitations for		
	the foreseeable future. The Managing Director has asked the company managers to						
	C00	rdinate the preparation of the	eir buo	dgets f	or the next financial year. In what order		
	sho	uld the following budgets be	prepo	ared?			
	(1)	Sales budget	(2)	Raw-	-material consumption	-	
	(3)	Production budget	(4)	Purch	nase budget		
	(a)	(1), (4), (3), (2)	(b)	(1), (3	3), (2), (4)	-	
	(c)	(1), (4), (2), (3)	(d)	(4), (2	2), (3), (1)		
			_	_			

J.K. SH/

a Vergoda Enterprise

**INTER CA. – COSTING** 

- 13. Purchases budget and materials budget are same:
  - Purchases budget is a budget which includes only the details of all materials (a) purchased
  - Purchases budget is a wider concept and thus includes not only purchases of (b) materials but also other item's as well
  - (c) Purchases budget is different from materials budget; it includes purchases of other items only
  - None of the above (d)
- 14. Individual budget schedules are prepared to develop an annual comprehensive or master budget. The budget schedule that would provide the necessary input data for the direct labour budget would be the:
  - (a) Sales forecast
  - (b) Raw materials purchases budget
  - (c) Schedule of cash receipts and disbursements
  - (d) Production budget
- "A favourable budget variance is always an indication of efficient performance." Do 15. you agree, give reason?
  - (a) A favourable variance indicates, saving on the part of the organization hence it indicates efficient performance of the organization
  - Under all situations, a favourable variance of an organization speaks about its (b) efficient performance
  - A favourable variance does not necessarily indicate efficient performance, (c) because such a variance might have been arrived at by not carrying out the expenses mentioned in the budget
  - None of the above (d)
- 16. A factor which limits the activities of an undertaking which is taken into account while preparing budget is known as -

- (a) Budget manual
- (b) Budget controller
- (c) Budget key factor
- (d) **Budget centre**



17. Efficiency ratio is:

- The extent of actual working days avoided during the budget period (a)
- (b) Activity ratio / capacity ratio
- (c) Whether the actual activity is more or less than budgeted activity
- (d) None of the above

#### 18. Activity ratio depicts:

- (a) Whether actual capacity utilized exceeds or falls short of the budgeted capacity
- (b) Whether the actual hours used for actual production were more or less than the standard hours
- Whether actual activity was more or less than the budgeted capacity (c)
- (d) None of the above

#### The budget control organization is usually headed by a top executive who is known 19.

- as:
- (a) General manager

- 20. On the basis of the budget reports (a) Management analyzes diff (b) Managem (a) Management analyzes differences between actual and planned results

  - (c) Management may modify the future plans
  - (d) All of these

21. A budget report is prepared on the principle of exception and thus -

- Only unfavourable variances should be shown (a)
- (b) Only favourable variance should be shown
- Both favourable and unfavourable variances should be shown (c)
- (d) None of the above

## 22. Under which of the following method of budgeting, all activities are re-evaluated each time a budget is set -

(d)

**Overheads** budget

- (a) Materials budget Zero base budgeting (b)
  - (c) Sales budget



#### **INTER CA. – COSTING**

23. A budget in which a responsibility centre manager must justify each planned activity and its budgeted total cost is called -Traditional budget (a) (b) Zero based budget

(c) Master budget (d) Functional budget

#### 24. Match the following:

	List-I		List-II	
P.	Performance budgeting	1.	Fixed budget	
Q.	Zero base budgeting	2.	Production oriented	
R.	Summary of all functional budgets	3.	Each expense be justified for new	
			period	
S.	Remains unchanged irrespective of	4.	Master budget	
	level of activity actually attained.			

Select the correct answer from the options given below:

Select the correct diswer from the options given below.								
	Р	Q	R	S	5/,9			
(a)	3	4	1	2	ise			
(b)	3	4	2	1	rollo			
(c)	2	4	1	3	Ente			
 (d)	2	3	4	1	do			
(didini								
2								
NUMERICAL BASED								

- A factory which expects to operate 6,000 hours, i.e., at 60% level of activity, Semi-1. variable expenses at this level is ₹ 900. The semi-variable expenses go up by 10% between 85% and 95% activity and by 20% above 95% activity. The semi-variable expenses at 100 per cent activity is
  - (a) ₹900 ₹ 1,080 (b) ₹1,000 (d) ₹ 1,755 (c)
- Budgeted sales (in units) is 3,840, in the budgeted period of 1 month having 20 2. working days. The anticipated closing stocks for budget period is 4 days' sales. Opening stock is 808 units. The production units are:

(a)	3,544 units	(b)	1,080 units
(c)	3,800 units	(d)	2,520 units

	randa Enterprise				INTER CA. – COSTING		
3.	3. ABC Ltd. produces and sells a single product. Sales budget to the calendar year						
	2022 for each quarter is as under:						
	No. of units to be sold:						
	Quarter-I : 12	,000					
	Quarter-II : 15	,000					
	Quarter-III : 16	500					
	Quarter-IV : 18	5,000					
	The year 2022 is e	xpected to open w	ith an inv	entory of	f 4,000 units of finished product		
	and close with ar	n inventory of 6,50	00 units.	Producti	on is customarily scheduled to		
	provide for two-th	hird of the current	quarter's	demand	plus one-third of the following		
	quarter's demand	l. Production for C	arter-N	V would	be -		
	(a) 13,500 units		(b)	15,500	units		
	(c) 17,000 units		(d)	18,500	units		
4.	Crown Ltd. has fo	recast its sales fo	r the next	t three m	onths as follows:		
	April : 12,000 un	its, May : 15,000	units, Ju	ne: 17,0	00 units. Opening stock as on		
	1st April is expect	ed to be 3,500 ur	nits. Closi	ng stock	should be equal to 20% of the		
	coming month's so	ales needs. The nu	Imber of I	units req	uired to be produced in May is –		
	(a) 14,600 units		(b)	11,500	units		
	(c) 15,400 units		(d)	13,600	units		
		<u> </u>					
5.					its respectively. The production		
	•				of the current month and 20%		
			-		for the month of April is: -		
	(a) 25,200 units		(b)	28,800			
	(c) 25,800 units		(d)	28,500	units		
		<u></u>		21			
6. T					X and 3 kgs. of Y are required:		
	Stock levels	Opening	Clos				
	A (Units)	5,000	8,0				
	X (Kgs.)	11,000	14,0				
	Y (Kgs.)18,00021,000What will be the quantity of consumption of ingredients X and Y, if 20,000 units of						
		quantity of consu	mption o	T ingredi	ents X and Y, If 20,000 units of		
	A are sold-						
		and 69,000 Kgs. r					
	(b) 49,000 Kgs. and 72,000 Kgs. respectively						



INTER CA. – COSTING

(c)	40,000 k	Kgs. and	60,000 Kqs.	respectively
v - /				

(d) 43,000 Kgs. and 63,000 Kgs. respectively.

7. Product A requires 5 kg. of material per unit. Budgeted Production is 2,480 units.
Budget period is April 2023, with no holiday. The anticipated closing stocks for
budget period is 15 days' consumption. Opening stock is 3,600 kgs. The purchase
quantity will be:

(a)	120 kgs.	(b)	4,840 kgs.
(c)	9,800 kgs.	(d)	15,000 kgs.

8. Budgeted Production is 2,480 units. Standard labour hours allowed per unit of product is 3 hours. Rate of wages is 40 per hour. The budgeted labour cost is:
 (a) ₹ 99,200
 (b) ₹ 2,97,600[®]

Veranda Enterprise

(a)	₹ 99,200	(D)	₹ 2,97,600
(c)	₹ 33,067	(d)	₹ 186



13

**STANDARD COSTING** 

## THEORY BASED

-														
	1.	The	control technique which compare	es star	ndard costs and revenues with actual									
		results to obtain variances is known as – (a) Marginal costing (b) Standard costing												
		(a)	Marginal costing	(b)	Standard costing									
		(c)	Process costing	(d)	Budgetary control									
	2.	Exce	ess of actual cost over standard co	st is a										
		(a)	Favourable variance	(b)	Un favourable variance									
		(c)	Abnormal gain	(d)	None of the above									
	3.	The	standard which is attainable unde	r favo	urable conditions is:									
		(a)	Theoretical standard	(b)	Expected standard									
		(c)	Normal standard	(d)	Basic standard									
					erpri									
	4.	The	standard most suitable from cost	contro	l point of view is:									
		(a)	Normal standard	(b)	Theoretical standard									
		(c)	Expected standard	(d)	Basic standard									
			3											
	5.	Con	trollable variances are best dispos	ed-off	by transferring to:									
		(a)	Cost of goods sold											
		(b) Cost of goods sold and inventories												
		(c)	Inventories of work-in-progress of	ind fin	ished goods									
		(d)	Costing profit and loss account											
	6.	Bas	ic standards are:											
		(a)	· · · · · · · · · · · · · · · · · · ·		gree of efficiency and performance.									
		(b)	Average standards and are useful	l in lor	ng term planning.									
		(c)	Standards, which can be attained	or ac	hieved									
		(d)	Assuming to remain unchanged for	or a lo	ng time.									
1														



- Material usage variable can be calculated using the formula-7.
  - (Standard quantity for actual output- Actual quantity) x Actual price (a)
  - (b) (Standard quantity for actual output- Actual quantity) x Standard price
  - (Standard price Actual price) × Actual quantity (c)
  - (d) (Standard price - Actual price) × Standard quantity

#### Match the following: 8.

	List-I		List-II	
Ρ.	Material cost variance	1.	SP (Actual Q in standard proportion - AQ)	
Q.	Material price variance	2.	SP (SQ - AQ)	
R.	Material usage variance	3.	AQ (SP - AP)	
S.	Material mix variance	4.	SC - AC	
			R	

#### Select the correct answer from the options given below:

	Р	Q	R	S				
(a)	4	3	2	1	5/19			
(b)	2	1	4	3	ise			
(c)	4	1	2	3	- sorpris			
(d)	3	4	2	1	Enter			
 and a management								
Mato	h the fo							

#### 9. Match the following:

	List-I			List-II				
	Ρ.	Labour cost variance	1.	Actual hours paid × (Standard rate - Actual				
				rate)				
	Q.	Labour rate variance	2.	Standard cost – Actual cost				
	R.	Efficiency variance	3.	Idle hours × Standard rate per hour				
	S.	Idle time variance	4.	Standard rate × (Standard hours – Actual				
				hours worked)				

#### Select the correct answer from the options given below:

		Р	Q	R	S
	(a)	4	3	2	1
	(b)	2	3	4	1
	(c)	4	1	2	3
-[	(d)	2	1	4	3



a Veranda Enterprise

10. Idle time variance is always

- Favourable (a) (b) Unfavourable
- Controllable None of the above (c) (d)
- 11. Overhead cost variances is:
  - (a) The difference between overheads recovered on actual output actual overhead incurred.
  - (b) The difference between budgeted overhead cost and actual overhead cost.
  - Obtained by multiplying standard overhead absorption rate with the difference (c) between standard hours for actual output and actual hours worked.
  - (d) None of the above

12. Fixed overheads volume variance is sub-divided into -

- Efficiency variance and Capacity variance (a)
- Efficiency variance, Capacity variance and Calendar variance (b)
- Expenditure variance and Efficiency variance (c)
- Expenditure variance, Capacity variance and Calendar variance (d)

#### 13. Match the following:

-					
		List-I		List-II	
		(Variances)		(Causes)	
	Р.	Overheads efficiency variance	1.	Power failure	
	Q.	Overheads volume variance	2.	General price rise in the economy.	
	R.	Labour idle time variance	3.	Poor working conditions	
	S.	Labour rate variance	4.	Working days being more or less than	
	-			budgets	

Select the correct answer from the options given below -

	Р	Q	R	S
(a)	4	3	2	1
(b)	3	4	1	2
(c)	3	1	4	2
 (d)	2	1	4	3



#### NUMERICAL BASED

 A chemical is manufactured by combining two standard items. Input-X (Standard price ₹ 60/ kg.) and Input-Y (₹ 45/ kg) in the ratio 60% : 40%. Ten percentage of input is lost during processing. If during a month 1,200 kgs. of chemical is produced incurring a total cost of ₹ 69,600, the total material cost variance will be (a) 2,000(F)
 (b) 2,400 (A)

(d)

3,000 (A)

- (c) 2,400 (F)
- 2. Shine Furniture House uses sunmica tops for table making, the following information is available:

Standard quantity of sunmica per table	: 4 sq. ft.
Standard price per sq. ft. of sunmica	:₹5 🛞
Actual number of tables manufactured	: 1,000
Sunmica actually used	: 4,300 sq. ft.
Actual price of sunmica per sq. ft.	:₹7
Material cost variance is –	ise
(a) 10,100 (A) (b)	10,500 (A)
(c) 11,000 (A) (d)	11,500 (A)

- 3. The standard material required to manufacture one unit of Product-A is 5 kgs. and the standard price per kg. of material is ₹ 3. The cost accountant's records, however, reveal that 16,000 kgs. of material costing ₹ 52,000 were used for producing 3,000 units of Product-A. Material price variance will be 
  (a) 4,000 (A)
  (b) 4,000 (F)
  (c) 4,300 (A)
  (d) 4,300 (F)
- 4. If material price variance is ₹ 400 (A), material cost variance is ₹ 600 (F), then material usage variance is (a) 1,000 (F)
  (b) 200 (A)
  (c) 200 (F)
  (d) 1,000 (A)
- 5. If material mix variance us ₹ 500 (F), material yield variance is ₹ 800 (A), then materials
  usage variance is (a) 1,300 (A)
  (b) 1,300 (F)

(d)

300 (F)

- (c) 300 (A)
- 334

ave	randa Enterprise										
6.	6. Standard rate of wages ₹ 0.90 per hour; standard output 20 units per hour; actual										
	wages paid ₹ 76 for 80 hours (idle time 10 hours). Output produced 1,640 units. Direct										
	labour rate variance is –										
	(a) 4.00 (A)	(b)	4.00 (F)								
	(c) 4.20 (F)	(d)	4.20 (A)								
7.	Standard hourly rate is ₹ 5 p	per hour and act	ual rate ₹ 4.50 per hour. The labour rate								
	variance is ₹ 1,500 (F). The a	ctual labour hou	rs worked is –								
	(a) 1,500 Hours	(b)	7,500 Hours								
	(c) 3,000 Hours	(d)	6,750 Hours								
8.	Find the labour efficiency val	riance from the fo	ollowing information:								
	Actual hours worked	: 5,600									
	Actual wages paid	:₹7,840									
	Standard rate @₹ per hour	: 2									
	Standard hours produced	: 4,000	5/10								
	(a) 3,200 (A)	(b)	3,200 (F)								
	(c) 3,360 (F)	(d)	3,360 (A)								
			Enco								
9.	The following information is										
		Budget	Actual								
	Fixed overheads cost (₹) 👌	1,00,000	1,20,000								
	Hours	10,000	11,500								
	The fixed overheads cost var	iance is:									
	(a) 20,000 (F)	(b)	20,000 (A)								
	(c) 5,000 (A)	(d)	5,000 (F)								
10.	Actual fixed overhead: ₹ 22,4	5	•								
		10. Budgeted hou	urs: 40,000. Fixed overhead expenditure								
	variance is –		2 ( 00 ( 1)								
	(a) 2,800 (A)	(b)	2,400 (A)								
	(c) 2,400 (F)	(d)	2,800 (F)								
11.	5	5	d production of 10,000 units is ₹ 20,000.								
		· ·	vas 11,000 units and actual expenditure								
	₹ 24,000. The volume varian	ce is –									
		335									



(a) 2,000 (F) (b) 4,000 (A)

(c) 2,000 (A)

4,000(F)

12. Calculate fixed overheads volume variance from the following data:

	Standard	Actual
Output (in units)	8,000	10,000
Working hours	5,000	4,800
Fixed overheads	₹ 40,000	₹ 60,000
Correct answer option is –		
(a) 9,000 (F)	(b) 10,0	00 (F)
(c) 11,000 (F)	(d) 8,00	0 (F)

(d)

13. If capacity variance is ₹ 48,000 (F) and efficiency variance is ₹ 23,040 (A), the fixed overheads volume variance is -

(a)	24,960 (F)	(b)	71,040 (F)	
(c)	24,960 (A)	(d)	71,040 (A)	

14. Following information is given: Standard fixed overheads rate per hour: ₹ 5 Budgeted hours: 12,500, Standard number of working days: 25, Actual hours: 11,500, Actual number of working days: 22. Calendar Variance will be -

 (a)
 2,840 (A)
 (b)
 5,000 (A)

 (c)
 2,500 (A)
 (d)
 7,500 (A)



14

**MARGINAL COSTING** 

#### THEORY BASED

- Marginal costing provides required information to ______for enabling them to take decisions.
   (a) Creditors
   (b) Management
   (c) Bankers
   (d) None of the above
- 2. Match the following:

List-I	List-II
P. Marginal cost	1 = Contribution ÷ Sales
Q. P/V ratio	2. Contribution = Selling price
R. Profit	3 = Sales × (1 - P/V ratio)
S. Variable cost	4. Margin of safety = ÷ P/V Ratio

### Select the correct answer from the options given below:

	Р	Q	R	S	nte
(a)	4	3	2		
(b)	3	1	4	2	
(c)	2	1	34	3	
(d)	2	3	4	1	

### 3. At break-even point, total of the contribution is just enough to cover_

costs.

(a)	Variable cost	(b)	Fixed cost
(c)	Both (a) and (b)	(d)	None of the above

- 4. Margin of safety can be calculated using the formula -
  - (a) Total sale break even sales
    (b) Fixed cost ÷ P/V Ratio
    (c) P/v ratio ÷ Profit
    (d) Fixed cost ÷ Contribution
- 5. P/V ratio will ______ at different levels of production.
  (a) Decrease
  (b) Increase
  (c) Remain Constant
  (d) None of the above
  - 337



Which of the following formula cannot be used for calculating P/V ratio -6. (Sales value minus variable cost) / Sales value (a) (b) (Fixed cost plus profit) / Sales value (c) Change in profits / Change in sales (d) Profit / Sales value 7. An increase in variable costs: (a) Reduces the contribution (b) Increase the P/V ratio (c) Increase the margin of safety (d) Increase the profit 8. Factors which can change the break-even point: Change in total amount of fixed costs or change in variable cost per unit. (a) (b) Change in the selling price. (c) None of the above (d) (a) & (b) above. ___ costing both variable and fixed cost are charged to products. 9. In ___ (a) Absorption Marginal (b) Both (a) and (b) None of the above (c) (d) 10. The costing method in which fixed factory overheads are added to inventory is: (a) Activity based costing (b) Marginal costing (c) Direct costing (d) Absorption costing 11. Product cost under marginal costing include ____ (a) Prime cost only (b) Prime cost and fixed overheads (c) Prime cost and variable overheads (d) Materials cost and variable overheads 12. Reporting under marginal costing is accomplished by: (a) Matching variable costs against revenue and treating fixed costs as period costs. (b) Eliminating all types of stock account. Treating all costs as period costs. (c) Counting only marginal costs in income statement. (d)



**INTER CA. – COSTING** 

#### 13. Match the following:

List-I	List-II
P. Classification of costs into fixed and variable costs	1. Contribution
Q. Difference between sales and variable costs	2. P/V ratio
R. Both fixed and variable costs are charged to product	3. Marginal costing
S. Contribution ÷ Sales	4. Absorption
Select the correct answer from the following options	

	Р	Q	R	S	
(a)	4	3	1	2	
(b)	3	4	1	2	
(c)	3	1	4	2	
(d)	4	3	2	1	

- 14. When a business is faced with a limiting factor (one which limits the activity of an entity) and there is a choice to be made between options to follow, which of the following statements describes the optimal course of action?
  - Choose the option which gives the highest unit profit (a)
  - Choose the option which gives the highest unit contribution (b)
  - (c) Aim to achieve a balance of activities covering all of the options
  - Choose the option which gives highest contribution per unit of limiting factor (d)
- 15. Make of buy decisions are made by comparing _____ cost with outside purchase price. Variable (b)

(d)

Joint

- (a) Fixed
- Sunk (c)

NUMERICAL BASED

- P/V ratio 50%; variable cost of the produce ₹ 25; selling price is -1.
  - ₹40 (a) ₹50 (b) ₹ 30 ₹ 55 (c) (d)
- 2. A product is sold at ₹ 150 per unit and its variable cost is ₹ 70 per unit. The fixed expenses of the business are ₹ 8,000 per year Break-even point (in units) is -
  - 200 units 50 units (a) (b) 100 units (c) 115 units (d)
    - 339

INTER CA. – COSTING

	ad Enterprise			
3. P	Q Ltd. reports the followir	ng cost structure at	two capacity le	evels.
		2,000 units	1,500 units	
		(100% Capacity		
F	Production Overheads I	₹3 per unit	₹4 per unit	
F	Production overheads II	₹2 per unit	₹2 per unit	
lf	the selling price, reduced	by direct material o	and labour is ₹ 8	3 per unit, what would
b	e its breakeven point?			
(c	a) 1,300 units	(b)	1,200 units	
(c	:) 1,100 units	(d)	1 <i>,</i> 000 units	
4. A	product is sold at a price of	of₹120 per unit an	d its variable co	ost is ₹ 80 per unit. The
fi	xed expenses of the busine	ess are ₹ 8,000 per	year. Break-eve	en point is –
(c	a) ₹24,000	(b) 🗟	₹ 20,000 [®]	
(c	:) ₹16,000	(d)	₹ 28,000	
5. Fo	or a given product, the sale	es of a company @	₹ 200 per unit is	s₹20,00,000. Variable
C	ost is ₹ 12,00,000 and fixed	d cost is ₹ 6,00,000	. The capacity o	of the factory is 15,000
u	nits. Capacity utilization a	t break-even point	level is -	
(c	a) 40%	(b)	50%	
(c	:) 60%	(d)	100%	
		1900		
Consid	er the following details to ar	nswer questions 6 an	d 7	
Fixed o	cost ₹ 4,000	)		
Break	even sales ₹ 20,00	00		
Profit	₹ 1,000	)		
Selling	j price per unit ₹20			
6. C	alculate sales & marginal	cost of sales.		
(c	ı) ₹25,000;₹20,000	(b) 🤻	₹ 20,000; ₹ 25,0	000
(c	:) ₹30,000;₹35,000	(d)	₹ 35,000; ₹ 30,0	000
7. C	alculate new break-even	point if selling price	e is reduced by :	10%.
(c	a) ₹46,000	(b) 🤅	₹36,000	
(c	:) ₹26,000	(d)	₹16,000	

	lanaa			
8.	Hor	izon Ltd. manufactures product B	M. Cor	npany maintains a margin of safety of
	37.	5% with contribution to sales ratio	of 40%	%. If the fixed cost is ₹ 5 lakhs, the profit
	of t	he company		
	(a)	₹ 24.00 lakhs	(b)	₹ 12.50 lakhs
	(c)	₹ 3.00 lakhs	(d)	None of these
9.			40,000	) (40% of sales) and P/V ratio is 30%,
	calo	culate its break-even sales.		
	(a)	₹ 3,80,000	(b)	₹ 3,70,000
	(c)	₹ 3,60,000	(d)	₹ 3,50,000
10.		fit : ₹ 50,000, Contribution : ₹ 70,0		les : ₹ 7,00,000
	The	amount of margin of safety will b	oe -	
	(a)	₹ 4,00,000	(b)	₹ 5,00,000
	(c)	₹ 2,50,000	(d)	₹ 1,45,000
11.	Μαι	rgin of safety is ₹ 8,000 which rep	resent	s 40% of sales. P/V ratio is 50%. Fixed
	COS	t will be –		terpi
	(a)		(b)	₹ 5,500
	(c)	₹ 6,500	(d)	₹ 7,000
		C Vero.		
12.			-	₹ 4,00,000 makes a profit of ₹ 80,000.
		fixed cost is ₹ 5,00,000, its break-e		
	(a)	₹ 20 lakhs	(b)	₹ 30 lakhs
	(c)	₹ 25 lakhs	(d)	₹40 lakhs
		the following details to answer quest		
Fixe	d Co	st ₹ 90,000; Sales ₹ 3,00,000 and	Profit ₹	60,000.
13.				ed a loss of ₹ 30,000 in the next period
	(a)	₹ 1,30,000	(b)	₹ 1,25,000
	(c)	₹ 1,20,000	(d)	₹ 1,15,000
14.		at is the margin of safety for a pro		· · · · · · · · · · · · · · · · · · ·
	(a)	₹ 1,80,000	(b)	₹ 1,70,000
	(c)	₹ 1,60,000	(d)	₹ 1,50,000
		34	1	

	15. Sunny Ltd. makes pro	duct – A which se	ells at₹80 pe	r unit. Total fixed costs are
		•	it. The sales leve	el (in units) that will provide
	a profit of ₹ 10,000 is	_		
	(a) 1,200 units	(Ł	(b) 1,500 unit	ts
	(c) 1,250 units	(c	(d) 1,000 unit	ts
	Consider the following details	to answer question	ns 16 and 17	
	The following data is obtain	ned from the record	rds of an indust	rial unit:
	Sales (4,000 units × ₹ 25)		1,00,00	0
	Material cost	40,000		
	Variable overheads	10,000		
	Labour cost	20,000		<u> </u>
	Fixed overheads	18,000	88,00	0°
	Net Profit		12,00	0
				6
	16. The number of units	by selling which	the company	will neither lose nor gain
	anything.			se
	(a) 4,200 units		(b) 2,400 unit	tš
	(c) 2,800 units	10	(d) 3,200 unit	ts
			30	
	17. The sales needed to ea	arn a profit of 20%	% on sales.	
	(a) ₹1,50,000	<b>3</b> (t	(b) ₹1,60,000	)
	(c) ₹1,70,000	(c	(d) ₹1,80,000	)
	18. When the sales increas	se from ₹ 40,000 t	to ₹ 60,000 and	profit increases by ₹ 5,000,
	the P/V ratio is –			
	(a) 20%	(t	(b) 30%	
	(c) 25%	(c	(d) 40%	
			50,000, sales re	venue at 70% capacity on a
	fall in selling price by			
	(a) ₹4,98,750		(b) ₹7,50,000	
	(c) ₹ 5,25,000	(c	(d) ₹7,12,000	J
_				
		342	$\supset$	

	dre	ranaa	Enterprise		_		
	Cons	sider	the following details to answer question	ns 20	to 22		
	Fixe	d Cos	st : ₹ 4,000, Break-even Point : ₹ 10,	000;			
	20.	Calo	culate the P/V Ratio.				
		(a)	40%	(b)	42%		
		(c)	45%	(d)	50%		
	21.	Calo	culate the profit when sales are ₹ 20	,000,			
		(a)	₹ 5,000	(b)	₹ 4,500		
		(c)	₹ 4,000	(d)	₹3,500		
	22.	Calo	culate new break-even point if sellin	ıg pri	ce is reduced	l by 20%.	
		(a)	•	(b)	₹ 16,000		
		(c)	₹ 17,000	(d)	₹ 18,000	9	
_							
_	23.		company producing three products, v			6	
			3. The profit volume ratio of the pr				
			pectively. The total fixed cost of the c	omp	any is ₹ 3,50	000. The break-ev	en point
		of t	he company will be –		erpi.		
		(a)			₹ 17,50,00	)	
		(c)	₹ 23,33,333	(d)	₹ 11,66,66	7	
			C Vera.				
	24.		ompany has fixed cost of ₹ 20,000. It			-	
			is A and 1 unit of B. Contribution is				f B. How
		mai	ny units of A and B would be sold at	brec			
		(a)		(b)	5,000; 10,0		
		(c)	12,000; 6,000	(d)	6,000,12,0	00	
	25.	Foll	owing data are given:	1		1	
_					Product–A	Product–B	
_			ntribution per unit (₹)		30	28	
			ect labour (hours per unit)		5	4	
_		Μα	ximum possible production (units)		10,000	10,000	
		Dire	ect labour hours available 72,000 ho	ours.	What should	l be the number of	units of
		Αa	nd B to be produced to maximise pro	ofit o	f the compai	ıy –	
		(a)	A-10,000 units, B-5,500 units		(b) B-10	,000 units, A-5,50	)0 units
		(c)	B-10,000 units, A-6,400 units		(d) 10,0	00 units of each A	and B.
			343	$\overline{)}$			



INTER CA. – COSTING

	a Vơr	anda	Enterprise			
	26.	The	following cost details relate to a s	single produ	ct man	ufactured by JK Ltd:
				₹ / Ur	nit	
		Dire	ect materials (5kgs.)	30		
		Dire	ect labour (11 hours)	77		
		Pro	oduction overheads	45		
		Duri	ing the next period direct labour v	will be restr	icted to	o 3,40,000 hours and only
		1,40	0,000 kgs. of material will be avail	able. Demai	nd is e	xpected to be 30,000 units.
		Who	at will be the limiting factor for the	e next period	1?	
		(a)	Material only	(b)	Labo	our only
		(c)	Material and labour	(d)	Neith	her material nor labour
_						
	27.	Sell	ing price of a product-X is ₹ 50 per	unit. Variat	le cost	₹ 20 per unit and 2 kgs. of
		raw	material is needed to produce a	unit of prod	uct-X.	The contribution per kg. of
		raw	material will be –			1
		(a)	₹ 30	(b)	₹15	9
		(c)	₹ 60	(d)	₹ 50	<u> </u>
					, 19'r	
				do Ent		
				0.0		
_			0			
_						
_						
			34	4		



# **ANSWER KEY**

**1. COST SHEET** 

THEOR	Y BASED		NUMERIC	AL BASED	
Question No.	Answer		Question No.	Answer	
1	(a)		1	(c)	
2	(d)		2	(b)	
3	(c)		3	(d)	
4	(d)		4	(b)	
5	(d)		5	(b)	
6	(c)		6	(a)	
7	(c)		7	(d)	
8	(a)		8	(d)	
9	(b)	67	9	(c)	
10	(b)	9	10	(α)	
11	(c)	S En	11	(d)	
12	(b)	<u> </u>	12	(c)	
13	(c)	900	13	(b)	
14	(d)		14	(a)	
15	(a)		15	(a)	
		345			



Question No.         Answer         Question No.           1         (c)         (c)	estion No.  1  2  3  4  5  6  7  8  9  10  11	Answer           (a)           (a)           (d)           (d)           (d)           (a)           (b)           (d)           (b)           (c)           (c)
2       (b)	2 3 4 5 6 7 8 9 10	(a) (d) (a) (b) (d) (a) (b) (b) (b) (c)
$\begin{array}{c ccccccccccccccccccccccccccccccccccc$	3 4 5 6 7 8 9 10	(d) (a) (b) (d) (d) (a) (b) (b) (b) (c)
4       (c)         5       (a)         6       (a)         7       (b)         8       (a)         9       (b)         10       (d)         11       (a)         12       (c)         13       (b)	4 5 6 7 8 9 10	(a) (b) (d) (a) (b) (b) (c)
5       (a)         6       (a)         7       (b)         8       (a)         9       (b)         10       (d)         11       (a)         12       (c)         13       (b)	5 6 7 8 9 10	(b) (d) (a) (b) (b) (c)
6       (a)         7       (b)         8       (a)         9       (b)         10       (d)         11       (a)         12       (c)         13       (b)	6 7 8 9 10	(d) (a) (b) (b) (c)
7       (b)         8       (a)         9       (b)         10       (d)         11       (a)         12       (c)         13       (b)	7 8 9 10	(a) (b) (b) (c)
8     (α)       9     (b)       10     (d)       11     (α)       12     (c)       13     (b)	8 9 10	(b) (b) (c)
9       (b)         10       (d)         11       (a)         12       (c)         13       (b)	9 10	(b) (c)
10     (d)       11     (α)       12     (c)       13     (b)	10	(c)
11     (a)       12     (c)       13     (b)		1
12 (c) 13 (b)	11	
13 (b)		(d)
	12	(a)
14 (d)	13	(b)
	14	(a)
15 (b)		
16 (b)		
17 (b)		



## 3. ACTIVITY BASED COSTING

THEORY	( BASED		NUMERICAL BASED	
Question No.	Answer		Question No.	Answer
1	(b)		1	(d)
2	(b)		2	(c)
3	(a)		3	(b)
4	(d)		4	(a)
5	(c)		5	(c)
6	(b)			
7	(c)			
8	(b)		ß	
9	(a)			
10	(d)		///////////////////////////////////////	
11	(d)			
12	(d)	5%	terprise	
13	(a)	16	relb.	
14	(a)	En		
15	(b)	i da		
16	(c)	Sco.		
		347		



#### 4. COST ACCOUNTING SYSTEMS (INTEGRATED & NON – INTEGRATED ACCOUNTS)

	THEOR	Y BASED		NUMERIC	AL BASED
Ç	uestion No.	Answer		Question No.	Answer
	1	(b)		1	(a)
	2	(a)		2	(a)
	3	(a)		3	(a)
	4	(a)		4	(b)
	5	(c)		5	(b)
	6	(c)		6	(c)
	7	(d)		7	(c)
	8	(a)		8	(a)
	9	(d)			·
	10	(b)			
	11	(a)		1, 9	
	12	(d)		Fise	
	13	(d)		erpi	
	14	(b)	Ent		
	15	(a)	Fando		
	16	(b)	9.00,		
	17	(d)			
	18	(b)			
	19	(c)			
	20	(b)			
	21	(d)			
	22	(c)			
	23	(d)			
_	24	(a)			
		(b)			



#### Answer 1:

Dr. Material Control A/c					
To balance b/d	1,240	By	WIP Control A/c (Jobs)	4,774	
To General Ledger Control A/c	4,801	By	Factory OH Control A/c	412	
			(Maintenance works)		
		By	Administrative OH Control	34	
			A/c		
		By	Selling OH Control A/c	72	
		By	Balance c/d	749	
	6,041			6,041	

#### Answer 2:

Dr.	Material Cont	trol A/c	Cr.	
To balance b/d	9,450	By WIP Control A/c	45,370	
To General Ledger Control A/c	52,400			
(Bal. fig.)		By Capital WIP A/c	1,500	
		By Factory OH Control A/c	2,000	
		By Costing P & L A/c		
(Loss by fire)	150	Ente		
		By Balance c/d	12,830	
	61,850		61,850	

Material purchased for direct issue to production ₹ 1,135 will be debited to WIP Control A/c

Answer 3:

 Dr. F	inished Goo	ds Control A/c	Cr.	
To Balance b/d	30,780	By Cost of Sales A/c See Note)	2,04,800	
To WIP Control A/c	2,02,900	By Balance c/d (Bal. Fig.)	28,880	
	2,33,680		2,33,680	

Gross profit is 25% on factory cost, hence it is 20% on sales.

Cost of Sales = 2,56,000 - 20% (2,56,000) = 2,04,800



### 5. PROCESS & OPERATION COSTING

Answer         Question No.         Answer           1         (d)         1         (c)           2         (b)         2         (d)           3         (b)         3         (d)           4         (b)         4         (c)           5         (c)         5         (a)           6         (d)         6         (b)           7         (a)         7         (a)           8         (b)         8         (a)           9         (a)         9         (d)           11         (a)         11         (b)           12         (b)         12         (d)           13         (c)         13         (b)           14         (b)         14         (c)	1(d)1(c)2(b)2(d)3(b)3(d)4(b)4(c)5(c)5(a)6(d)6(b)7(a)7(a)8(b)8(a)9(a)9(d)10(b)10(b)11(a)11(b)12(b)12(d)13(c)13(b)14(b)14(c)	THEORY	( BASED		NUMERICAL BASED	
2(b)2(d)3(b)3(d)4(b)4(c)5(c)5(a)6(d)6(b)7(a)7(a)8(b)8(a)9(a)9(d)10(b)10(b)11(a)11(b)12(b)12(d)14(b)14(c)	2(b)2(d)3(b)3(d)4(b)4(c)5(c)5(a)6(d)6(b)7(a)7(a)8(b)8(a)9(a)9(d)10(b)10(b)11(a)11(b)12(b)12(d)14(b)14(c)	Question No.	Answer		Question No.	Answer
3(b)3(d)4(b)4(c)5(c)5(a)6(d)6(b)7(a)7(a)8(b)8(a)9(a)9(d)10(b)10(b)11(a)11(b)12(b)12(d)13(c)13(b)14(b)14(c)	3(b)3(d)4(b)4(c)5(c)5(a)6(d)6(b)7(a)7(a)8(b)8(a)9(a)9(d)10(b)10(b)11(a)11(b)12(b)12(d)13(c)13(b)14(b)14(c)	1	(d)		1	(c)
4       (b)       4       (c)         5       (c)       5       (a)         6       (d)       6       (b)         7       (a)       7       (a)         8       (b)       8       (a)         9       (a)       9       (d)         10       (b)       10       (b)         11       (a)       11       (b)         12       (b)       12       (d)         13       (c)       13       (b)         14       (b)       14       (c)	4       (b)       4       (c)         5       (c)       5       (a)         6       (d)       6       (b)         7       (a)       7       (a)         8       (b)       8       (a)         9       (a)       9       (d)         10       (b)       10       (b)         11       (a)       11       (b)         12       (b)       12       (d)         13       (c)       13       (b)         14       (b)       14       (c)	2	(b)		2	(d)
5(c) $5$ (d) $6$ (d) $6$ (b) $7$ (a) $7$ (a) $8$ (b) $8$ (a) $9$ (a) $9$ (d) $10$ (b) $10$ (b) $11$ (a) $11$ (b) $12$ (b) $12$ (d) $13$ (c) $13$ (b) $14$ (b) $14$ (c)	5(c) $5$ (d) $6$ (d) $6$ (b) $7$ (a) $7$ (a) $8$ (b) $8$ (a) $9$ (a) $9$ (d) $10$ (b) $10$ (b) $11$ (a) $11$ (b) $12$ (b) $12$ (d) $13$ (c) $13$ (b) $14$ (b) $14$ (c)	3	(b)		3	(d)
6       (d)       6       (b)         7       (a)       7       (a)         8       (b)       8       (a)         9       (a)       9       (d)         10       (b)       10       (b)         11       (a)       11       (b)         12       (b)       12       (d)         13       (c)       13       (b)         14       (b)       14       (c)	6       (d)       6       (b)         7       (a)       7       (a)         8       (b)       8       (a)         9       (a)       9       (d)         10       (b)       10       (b)         11       (a)       11       (b)         12       (b)       12       (d)         13       (c)       13       (b)         14       (b)       14       (c)	4	(b)		4	(c)
7       (a)       7       (a)         8       (b)       8       (a)         9       (a)       9       (d)         10       (b)       10       (b)         11       (a)       11       (b)         12       (b)       12       (d)         13       (c)       13       (b)         14       (b)       14       (c)	7       (a)       7       (a)         8       (b)       8       (a)         9       (a)       9       (d)         10       (b)       10       (b)         11       (a)       11       (b)         12       (b)       12       (d)         13       (c)       13       (b)         14       (b)       14       (c)	5	(c)		5	(a)
8       (b)       8       (a)         9       (a)       9       (d)         10       (b)       10       (b)         11       (a)       11       (b)         12       (b)       12       (d)         13       (c)       13       (b)         14       (b)       14       (c)	8       (b)       8       (a)         9       (a)       9       (d)         10       (b)       10       (b)         11       (a)       11       (b)         12       (b)       12       (d)         13       (c)       13       (b)         14       (b)       14       (c)	6	(d)		6	(b)
9       (a)       9       (d)         10       (b)       10       (b)         11       (a)       11       (b)         12       (b)       12       (d)         13       (c)       13       (b)         14       (b)       14       (c)	9       (a)       9       (d)         10       (b)       10       (b)         11       (a)       11       (b)         12       (b)       12       (d)         13       (c)       13       (b)         14       (b)       14       (c)	7	(a)		7	(a)
10       (b)       10       (b)         11       (a)       11       (b)         12       (b)       12       (d)         13       (c)       13       (b)         14       (b)       14       (c)	10       (b)       10       (b)         11       (a)       11       (b)         12       (b)       12       (d)         13       (c)       13       (b)         14       (b)       14       (c)	8	(b)		8	(a)
11       (a)       11       (b)         12       (b)       12       (d)         13       (c)       13       (b)         14       (b)       14       (c)	11       (a)       11       (b)         12       (b)       12       (d)         13       (c)       13       (b)         14       (b)       14       (c)	9	(a)		9	(d)
12       (b)       12       (d)         13       (c)       13       (b)         14       (b)       14       (c)	12       (b)       12       (d)         13       (c)       13       (b)         14       (b)       14       (c)	10	(b)		10	(b)
13     (c)     13     (b)       14     (b)     14     (c)	13     (c)     13     (b)       14     (b)     14     (c)	11	(a)		11	(b)
14 (b) 14 (c)	14 (b) 14 (c)	12	(b)		12	(d)
14       (b)       En       14       (c)         15       (d)       15       (a)         Control of the second	14       (b)       Fn       14       (c)         15       (d)       15       (a)	13	(c)		13	(b)
15 (d) 15 (α)	15 (d) 15 (a)	14	(b)	En	14	(c)
a Veran		15	(d)	90	15	(a)
			3			





Question No.         Answer         Question No.         Answer           1         (a)         1         (c)           2         (a)         2         (b)           3         (d)         3         (c)           4         (c)         4         (b)           5         (a)         5         (b)           6         (b)         6         (c)           7         (b)         7         (a)           8         (a)         8         (a)           9         (c)         9         (c)           10         (c)         10         (c)           11         (c)         11         (a)           12         (a)         12         (c)           13         (a)         13         (b)	THEORY BASED			NUMERICAL BASED		
2       (a)       2       (b)         3       (d)       3       (c)         4       (c)       4       (b)         5       (a)       5       (b)         6       (b)       6       (c)         7       (b)       7       (a)         8       (a)       8       (a)         9       (c)       9       (c)         10       (c)       10       (c)         11       (c)       11       (a)         12       (a)       12       (c)         13       (a)       13       (b)	Question No.	Answer		Question No.	Answer	
3       (d)       3       (c)         4       (c)       4       (b)         5       (a)       5       (b)         6       (b)       6       (c)         7       (b)       6       (c)         8       (a)       8       (a)         9       (c)       9       (c)         10       (c)       10       (c)         11       (c)       11       (a)         12       (a)       12       (c)         13       (a)       13       (b)	1	(a)		1	(c)	
4(c) $4$ (b) $5$ (a) $5$ (b) $6$ (b) $6$ (c) $7$ (b) $7$ (a) $8$ (a) $8$ (a) $9$ (c) $9$ (c) $10$ (c) $10$ (c) $11$ (c) $11$ (a) $12$ (a) $12$ (c) $13$ (a) $13$ (b)	2	(a)		2	(b)	
5(a) $5$ (b) $6$ (b) $6$ (c) $7$ (b) $7$ (a) $8$ (a) $8$ (a) $9$ (c) $9$ (c) $10$ (c) $10$ (c) $11$ (c) $11$ (a) $12$ (a) $12$ (c) $13$ (a) $13$ (b)	3	(d)		3	(c)	
6       (b)       6       (c)         7       (b)       7       (a)         8       (a)       8       (a)         9       (c)       9       (c)         10       (c)       10       (c)         11       (c)       11       (a)         12       (a)       12       (c)         13       (a)       13       (b)	4	(c)		4	(b)	
7       (b)       7       (a)         8       (a)       8       (a)         9       (c)       9       (c)         10       (c)       10       (c)         11       (c)       11       (a)         12       (a)       12       (c)         13       (a)       13       (b)	5	(a)		5	(b)	
8       (a)       8       (a)         9       (c)       9       (c)         10       (c)       10       (c)         11       (c)       11       (a)         12       (a)       12       (c)         13       (a)       13       (b)	6	(b)		6	(c)	
9       (c)       9       (c)         10       (c)       10       (c)         11       (c)       11       (a)         12       (a)       12       (c)         13       (a)       13       (b)	7	(b)		7	(a)	
10     (c)     10     (c)       11     (c)     11     (a)       12     (a)     12     (c)       13     (a)     13     (b)	8	(a)		8	(a)	
11     (c)     11     (a)       12     (a)     12     (c)       13     (a)     13     (b)	9	(c)		9	(c)	
12     (a)     12     (c)       13     (a)     13     (b)	10	(c)		10	(c)	
13 (a) 13 (b)	11	(c)		11	(a)	
	12	(a)		12	(c)	
14 (a) 14 (d)	13	(a)		13	(b)	
	14	(a)	En	14	(d)	
15 (b) 15 (c)	15	(b)	da	15	(c)	
			Agion			



THEORY	BASED			NUMERIC
Question No.	Answer			Question No.
1	(d)			1
2	(a)			2
3	(d)			3
4	(a)			4
5	(a)			5
6	(α)			6
7	(c)		7	,
8	(c)		8	
9	(d)		9	
10	(d)		10	
11	(d)		11	
12	(a)		12	
13	(d)	9	13	
14	(d)	EN	14	
15	(c)			
16	(c)			
	3			





THEORY	( BASED		NUMERIC	AL BASED	
Question No.	Answer		Question No.	Answer	
1	(b)		1	(c)	
2	(c)		2	(a)	
3	(c)		3	(d)	
4	(b)		4	(b)	
5	(b)		5	(b)	
6	(a)		6	(c)	
7	(b)		7	(d)	
8	(b)		8	(b)	
9	(α)		9	(c)	
10	(a)		10	(a)	
11	(b)		11	(b)	
12	(c)	5%	12	(d)	
13	(c)		13	(b)	
14	(b)	En	14	(d)	
15	(b)	r du	15	(a)	
		Vg(or	16	(c)	
	3		17	(b)	 
			18	(d)	
 			19	(c)	
			20	(a)	
		353			





THEORY	( BASED		NUMERIC	AL BASED
Question No.	Answer		Question No.	Answer
1	(d)		1	(d)
2	(c)		2	(c)
3	(a)		3	(b)
4	(c)		4	(a)
5	(d)		5	(c)
6	(c)		6	(d)
7	(a)		7	(c)
8	(d)		8	(c)
9	(a)		9	(d)
10	(b)		10	(a)
11	(b)		11	(b)
12	(d)	5/6	12	(b)
13	(d)		13	(d)
14	(a)	En	14	(d)
 15	(b)	radu	15	(a)
	0	19(01)	16	(b)



# 10. UNIT & BATCH COSTING

NUMERIC	AL BASED	
Question No.	Answer	
1	(c)	
2	(d)	
3	(b)	
4	(b)	
5	(d)	

## **11. JOB COSTING**

THEORY	BASED		NUMERICA	L BASED
Question No.	Answer		Question No.	Answer
1	(b)	En	1	(c)
2	(b)	Pado	2	(b)
3	(d)	19101	3	(b)
4	(d)		4	(a)
5	(a)		5	(a)
6	(b)			
7	(b)			
8	(b)			
9	(c)			
10	(c)			



**12. BUDGET** 

Question No. 1 2 3	Answer (c) (b)		Question No.	Answer
2 3				
3	(b)		1	(b)
			2	(c)
	(a)		3	(d)
4	(a)		4	(c)
5	(c)		5	(a)
6	(c)		6	(a)
7	(a)		7	(d)
8	(a)		8	(b)
9	(b)			
10	(d)			
11	(b)			
12	(b)	5%	rise	
13	(b)		rerpi	
14	(d)	En		
15	(c)	i anac		
16	(c)	19(0.1		
17	(b)			
18	(c)			
19	(b)			
20	(d)			
21	(c)			
22	(b)			
23	(b)			
24	(d)			
	7         8         9         10         11         12         13         14         15         16         17         18         19         20         21         22         23	7(a)8(a)9(b)10(d)11(b)12(b)13(b)14(d)15(c)16(c)17(b)18(c)19(b)20(d)21(c)23(b)	7       (a)         8       (a)         9       (b)         10       (d)         11       (b)         12       (b)         13       (b)         14       (d)         15       (c)         16       (c)         17       (b)         18       (c)         19       (b)         20       (d)         21       (c)         23       (b)	7       (a)       7         8       (a)       8         9       (b)       8         10       (d)       10         11       (b)       5         12       (b)       5         13       (b)       6         14       (d)       6         15       (c)       6         17       (b)       10         18       (c)       10         19       (b)       10         20       (d)       10         21       (c)       10         23       (b)       10



## **13. STANDARD COSTING**

THEORY	BASED		NUMERICAL BASED		
Question No.	Answer		Question No.	Answer	
1	(b)		1	(c)	
2	(b)		2	(a)	
3	(a)		3	(a)	
4	(c)		4	(a)	
5	(d)		5	(c)	
6	(d)		6	(a)	
7	(b)		7	(c)	
8	(a)		8	(a)	
 9	(d)		9	(c)	
10	(b)		10	(b)	
11	(a)		11	(c)	
12	(b)		12	(b)	
13	(b)	96	13	(a)	
		AddEn	14	(d)	
	6	15(que			





## 14. MARGINAL COSTING

THEORY BASED			NUMERICAL BASED		
Questio	n No.	Answer		Question No.	Answer
1		(b)		1	(a)
2		(b)		2	(d)
3		(b)		3	(d)
4		(a)		4	(a)
5		(c)		5	(b)
6		(d)		6	(a)
7		(a)		7	(b)
8		(d)		8	(c)
9		(a)		9	(c)
10		(d)		10	(b)
11		(c)		11	(a)
12		(a)		12	(c)
13		(c)	9 61	13	(c)
14		(d)	P dar.	14	(a)
15		(b)	19:01	15	(d)
		3		16	(b)
				17	(d)
				18	(c)
				19	(a)
				20	(a)
				21	(c)
				22	(b)
				23	(b)
				24	(a)
				25	(c)
				26	(a)
				27	(b)